Overview of Helicobacter pylori Infection in Indonesia: What Distinguishes It from Countries with High Gastric Cancer Incidence?

by Muhammad Miftahussurur

Submission date: 16-Oct-2020 12:08PM (UTC+0800) Submission ID: 1416781105 File name: Naskah.pdf (610.07K) Word count: 7834 Character count: 45867



Review



The Potential Benefits of Vonoprazan as *Helicobacter pylori* Infection Therapy

Muhammad Miftahussurur ^{1,2,*}, Boby Pratama Putra ³ and Yoshio Yamaoka ⁴10

- Division of Gastroenterology and Hepatology, Department of Internal Medicine, Faculty of Medicine,
- Universitas Airlangga, Dr. Soetomo General Hospital, Surabaya 60286, Indonesia
- ² Institute of Tropical Disease, Universitas Airlangga, Surabaya 60132, Indonesia
- ³ 20 ulty of Medicine, Universitas Airlangga, Surabaya 60115, Indonesia; boby.pratama-13@fk.unair.ac.id
- ⁴ Department of Environmental and Preventive Medicine, Oita University Faculty of Medicine, Yufu 879-5593, Japan; yyamaoka gita-u.ac.jp
- * Correspondence: muhammad-m@fk.unair.ac.id; Tel.: +62-315023865

Received: 24 August 2020; Accepted: 24 September 2020; Published: 28 September 2020



Abstract: Helicobacter pylori infection is a severe global health problem that is closely associated with acid-related diseases and gastric malignancies. Eradicating H. pylori is strongly recom 23 nded for lowering peptic ulcer recurrence and preventing gastric cancer. The current approved *H. pylori* eradication regimen combines a proton pump inhibitor (PPI) with two antibiotics. Unfortunately, this regimen failed 23 meet expectations mostly due to antibiotic resistance and insufficient gastric acid suppression. Vonoprazan, a novel potassium-competitive acid blocker, showed promising results as a PPI replacement. Vonoprazan inhibits gastric acid sezation by acting as a reversible competitive inhibitor against potassium ions and forming disulfide bonds with the cysteine molecule of H⁺/K⁺-ATPase. Vonoprazan has superior pharmacological characteristics over PPI, such as no requirement for acid activation, stability in acidic conditions, shorter optimum acid suppression period, and resistance to cytochrome P (CYP)2C19 polymorphism. Several comparative randomized controlled trials and meta-analyses revealed the superiority of vonoprazan in eradicating H. pylori, notably the resistant strains. The adverse effect caused by vonoprazan is long-term acid suppression that may induce elevated gastrin serum, hypochlorhydria, and malabsorption. All vonoprazan studies have only been conducted in Japan. Further studies outside Japan are necessary for universally conclusive results.

26

Keywords: Helicobacter pylori; acid suppression agents; proton pump inhibitor; potassium-competitive acid blocker; vonoprazan

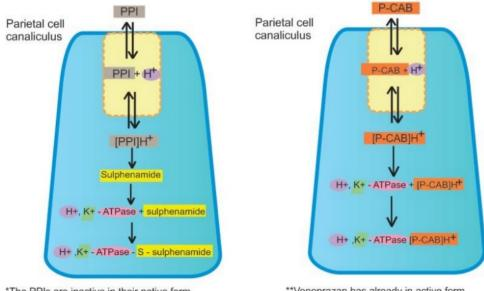
1. Introduction

Helid 19 *cter pylori* is a unique, human-specific pathogen that can be found in the human stomach in about 40–50% of the global population. *H. pylori* infection is a significant global health problem whose prevalence is about 44.3%, from 34.7% in developed countries to 50.8% in developing countries, with a global recurrence rate of 4.3–4.6% [1–3]. An epidemiologic meta-analysis study revealed that *H. pylori* infection is most prevalent in Africa (79.1%), followed by Latin America (63.4%) and Asia (54.7%) [4]. In Indonesia, *H* 19 *lori* infection prevalence is about 22.1%, suggesting *H. pylori* infects approximately one out of five of the population [5]. *H. pylori* infection is significantly correlate 29 vith incidences of gastritis, gastroesophageal reflux disease, gastroduodenal ulcers, gastric mucosal-associated lymphoid tissue (MALT) lymphoma, and gastric malignancies [6–9]. The eradication of *H. pylori* is vital in reducing peptic ulcer recurrence, in the principal therapy of gastric MALT lymphoma, and in minimizing the risk of gastric cancer [10–12].

Pharmaceuticals 2020, 13, 276; doi:10.3390/ph13100276

www.mdpi.com/journal/pharmaceuticals

H. pylori elimination therapy commonly uses proton pump inhibitor (PPI)-based combination therapy for 7–14 days by combining a PPI and a minimum of two antibiotics, sometimes with the addition of bismuth. PPI takes a crucial role in H. pylori eradication by suppressing gastric acid secretion, hence enhancing antibiotics efficacies [13]. However, the success rate of PPI-based eradication therapy declines with antibiotics resistance emergence and inadequate acid suppression [13,14]. Increasing PPI dosage does not increase the eradication rate of PPI-based regimens [15–17]. Vonoprazan and tegoprazan are new potential gastric acid suppression agents, classified as potassium-competitive acid blockers (P-CAB), that function by H⁺/K⁺-ATPase inhibition [18,19] (Figure 1). Japanese guidelines on the management of H. pylori infections recommend replacing PPI with vonoprazan in first-line and second-line H. pylori eradication therapies since first introduced in 2015, while tegoprazan has been established as treatment for gastroesophageal reflux disease (GERD) in South Korea since 2018 [20,21]. Tegoprazan showed clinical benefits in phase-III studies for erosive esophagitis patients [22] and improved both gastric-related diseases and motility defects in a canine study [23]. However, studies of tegoprazan for H. pylori eradication are still in progress. Several non-randomized control trials (RCT), RCT, and meta-analyses reported encouraging results using vonoprazan-based therapies in eradicating H. pylori. Vonoprazan is expected to be a new candidate in H. pylori eradication regimens.



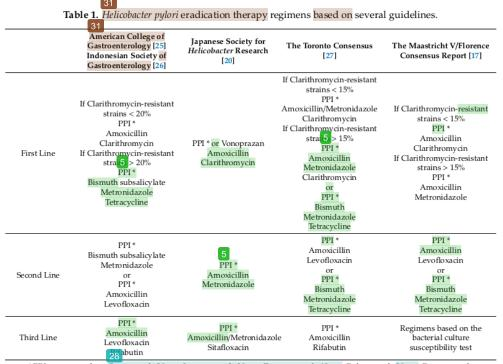
*The PPIs are inactive in their native form *PPI is unstable in acid **Vonoprazan has already in active form **Vonoprazan is stable in acid situation

Figure 1. The mode of action of proton pump inhibitors (PPIs) and Vonoprazan against *H. pylori* infection. PPI enters parietal cell canaliculus in inactive form and requires acid activation. Protonated pro-drugs will convert to sulphenamide and bond covalently with cysteine groups of H^+/K^+ -ATPase that cause inactivation of H^+/K^+ -ATPase. Unlike PPI, potassium-competitive acid blocker (P-CAB) enters parietal cell canaliculus in active form, has stability in an acidic environment, and does not require acid activation. Protonated P-CAB will make non-covalent bonds with H^+/K^+ -ATPase, thus inactivating the H^+/K^+ -ATPase with a slower dissociation rate and for longer time. * Lacks of PPIs in gastric acid inhibition; ** Benefits of vonoprazan in gastric acid inhibition.

We collected all relevant studies after searching comprehensively using predefined keywords through the online databases of PubMed, Web of Science, EMBASE, and The Cochrane Library. We searched all relevant articles for vonoprazan-based eradication regimens (keywords: "vonoprazan"

OR "VPZ" OR "TAK-438" OR "Potassium-Competitive Acid Inhibitor" AND "Helicobacter pylori" OR "H. pylori") and for PPI-based eradication regimens (keywords: "proton pump inhibitor" OR "PPI" OR "omeprazole" OR "lansoprazole" OR "esomeprazole" OR "rabeprazole" AND "Helicobacter pylori" OR "H. pylori"). We first screened the title and abstract of each study and then examined full text against our inclusion criteria. We included all articles about comparative, retrospective, RCT, and meta-analysis studies of H. pylori eradication therapies in human populations using both regimens until April 2020. We extracted data about vonoprazan-based and PPI-based regimens with their dosages and H. pylori eradication rates. Our exclusion criteria are animal and Non-English studies.

Unsatisfactory acid-suppressing therapy outcomes prior to PPI discovery and development expedited research in obtaining new therapeutic agents. Initial studies revealed PPI has a higher efficacy than histamine-2 receptor antagonist-based therapies [24]. Table 1 reviews *H. pylori* eradication regimens approved by several gastroenterological societies.



* PPI agents used are Omeprazole 20 mg, Lansoprazole 30 mg, Esomeprazole 40 mg, Rabeprazole 20 mg, Pantoprazole 40 mg.

Unfortunately the clinical effectiveness of PPI-based regimens are reduced by antibiotic resistance. Failure of first-line eradication therapy is caused by the emergence of clarithromycin-resistant *H. pylori* with a failure rate of 60–70% [28,29]. Otherwise, metronidazole-resistant *H. pylori* is the main cause of second-line eradication therapy, especially in Southeast Asia [30]. Resistance to levofloxacin has emerged in some countries at a resistance rate of 20–40% [31–33]. As established previously, increasing PPI doses does not improve the eradication rate significantly. Consequently, vonoprazan was introduced as a PPI substitution candidate in all *H. pylori* eradication regimens as given by the Japanese guidelines [20].

2. Clinical Benefits of Vonoprazan

2.1. Pharmacological Aspects

Vonoprazan is acid-stable and can act as fast-release therapy, with a maximum plasma concentration (C_{max}) that increases from 10 to 60 ng/mL in only 1.5–2 h [34,35]. Furthermore, it has an area under curve (AUC) from no time to infinity in a dose range of 1.14–1.32 ng.h/mL and is significantly influenced by intestinal meal absorption [34–36]. Although there are no significant differences in holding time ratio at pH > 4 and time elapsed to reach C_{max} , vonoprazan has higher salutary C_{max} , AUC, and half-life compared with pPI. Its negative logarithm of acid dissociation constant (pKa) > 9.0 as it is more concentrated in the secretory canaliculi of gastric parietal cells than in plasma [36,37] and has higher positive charged points [38]. It registribution depends on albumin and alpha-1 acid glycoprotein [34].

Thike PPI, vonoprazan does not require acid activation. It is primarily metabolized in the liver by cytochrome P450 3A4 (CYP 3A4) and metabolized partially by CYP2B6, CYP2C19, CYP2D6, and SULT2A1 [21,39]. Pharmacokinetic interaction between vonoprazan and clarithromycin is synergic because clarithromycin is a strong CYP3A4 inhibitor, which thus reduces vonoprazan metabolism [40]. Conversely, PPI is metabolized primarily by CYP2C19, which has an extensive metabolizer polymorphism that affects PPI efficacies and the prodrug activation process [21,41]. Research on acid suppression agents developed dramatically after the discovery of the crucial role of H^+/K^+ -A⁷24 se in the last stage of gastric acid secretion. PPI is a prodrug activated by acid and forms disulfide bonds with the cysteine component of H^+/K^+ -ATPase [37,42]. PPI reaches maximum acid stability after 3–5 days of treatment [43,44].

The inability of PPI to create a gastric base environment has led researchers to investigate alternative acid-suppressing agents. One possible alternative mechanism is the reduction of potassium ion concentration to limit H^+/K^+ -ATPase efficacy. P-CAB agents, such as vonoprazan, act as a reversible competitive mechanism is the acidic gastric secretory canaliculi environment and binds non-covalently to H^+/K^+ -ATPase [45,46]. Vonoprazan is stable in the acidic gastric secretory canaliculi environment and binds non-covalently to H^+/K^+ -ATPase [47]. Vonoprazan dissociates gradually and represses H^+/K^+ -ATPase formation for a sustained period, consequently increasing gastric pH up to pH 7 in approximately in 4 h [48]. The differences between the pharmacokinetics and pharmacodynamics of PPI and Vonoprazan are shown in Table 2 [44,46].

Vonoprazan has potential to substitute PPI in GERD and gastroduodenal ulcer management. Standard therapy for these diseases is PPI, yet the outcomes are unsatisfactory. Substituting PPI for vonoprazan in erosive esophagitis can relieve symptoms quickly and significantly. A meta-analysis proved the superiority of vonoprazan against PPI in GERD management and subgroup analysis noted that vonoprazan significantly has higher efficacy in treating erosive esophagitis [49], especially in CYP2C19 EM patients with an efficacy rate of 90.0%, compared with 79.3% for PPI [50]. Vonoprazan is also superior against lansoprazole in treating peptic ulcer, with recurrence rates at 3.3% vs. 5.5%, respectively, as confirmed by endoscopy examination [51]. An RCT study confirmed the high efficacy of vonoprazan in peptic ulcer treatment, at 93.5% compared with lansoprazole at 93.8%. However, the study could not establish its efficacy in duodenal ulcer treatment due to dropped out patients and recurring ulcers [52]. Vonoprazan also has comparable efficacy with lansoprazole in reat-analysis showed that patients who received vonoprazan for peptic ulcer [53]. Furthermore, a meta-analysis showed that patients who received vonoprazan for peptic ulcer [4] ated to endoscopic gastric submucosal resection have statistically significantly higher healing rates compared with those who received PPI (pooled odds ratio (OR) 2.27, 95% CI 1.38–3.73, heterogeneity (I^2) = 0%, p = 0.001) [54].

Parameter	PPI		Venenrazan
rarameter	First Generation PPI	Second Generation PPI	- Vonoprazan
Acid activation		Yes	No
Active drug		No	Yes
Acid Stability		No	Yes
Main P450 metabolizer	CY	P2C19	CYP3A4
Meal's influence		Yes	No
Mechanism of Action	Covalent bond to gastric proton pump		Potassium ion competitive reversible inhibitor to gastric proton pump
Days required for reaching maximal acid suppression		3–5	1
pH > 4 holding time (%)	OMZ 30.4 LPZ 39.1	ESO 43.1 RPZ 42.8	10 mg 38.4–43.1 20 mg 62.7–63.3
Time Needed to Reach Maximum Plasma Concentration (h)	OMZ 1-4 LPZ 1.2-2.1	ESO 1-3.5 RPZ 1.14	10 mg 1.75 20 mg 1.50
Half-life (h)	OMZ 0.5-1.2 LPZ 0.9-2.1	ESO 1.3–1.6 RPZ 0.6–1.4	$10 \text{ mg } 6.95 \pm 1.03$ $20 \text{ mg } 6.85 \pm 0.80$
C _{max} (µmol/L)	OMZ 0.23–23.2 LPZ 1.62–3.25	ESO 2.1–2.4 RPZ 1.14	10 mg 9.7 ± 2.1 μg/L 20 mg 25.0 ± 5.6 μg/L
AUC (µmol.h/L)	OMZ 0.58-3.47 LPZ 4.60-13.5	ESO 4.2 RPZ 2.22	$10 \text{ mg } 60.1 \pm 9.0 \mu\text{g.h/L}$ $20 \text{ mg } 1_{5}^{23} \pm 38.6 \mu\text{g.h/L}$

Table 2. Pharmacological comparisons between PPI and Vonoprazan.

AUC: Area Under Curve; C_{max}: Maximum Plasma Concentration; CYP: Cytochrome P450 OMZ: Omeprazole 20 mg; LPZ: Lansoprazole 30 mg; ESO: Esomeprazole 40 mg; RPZ: Rabeprazole 20 mg.

2.2. Vonoprazan and H. pylori Eradication

H. pylori 177 dication is essential for preventing and intervening in long-term complications. Determinants influencing the eradic 17 on rate of *H. pylori* eradication therapy include antibiotic resistance, acid suppression adequacy, virulence factors (*cagA*, *vacA*, *dupA*), and the environment [55–58]. PPI-based *H. pylori* eradication therapy regimens have been ineffective, and the efficacy of doubling the PPI dose has little evidence and weak recommendations [17]. In addition, the CYP2C19 extensive metabolizer polymorphism diminishes PPI ability in suppressing gastric acid.

Vonoprazan is a strong candidate replacement for PPI in H. pylori eradication regimens. Its pharmacological advantages include no requirement of acid activation, stability in an acidic environment, and a longer half-life [55]. Standardized first-line H. pylori eradication therapy is PPI, clarithromycin, and amoxizin. RCT and non-RCT studies have revealed that vonoprazan-based eradication regimens have a higher eradication rate than PPI-based regimer 27 Table 3). Our previous meta-analysis of five clarithromycin-sensitive H. pylori RCT studies revealed no stago tically significant differences between the eradication rates of first-generation PPI-based (pooled risk ratio (RR) 1.01, 95% CI 0.98–1.04, I_{16+}^{-1} 61%, p = 0.04) and vonoprazan-based regimens (pooled RR 0.84, 95% CI 0.57-1.25, $I^2 = 0\%$, p = 0.39). However, we find a significant differences between the eradication rates of second-generation PPI-base 15 pooled RR 1.25, 95% CI 1.15–1.37, $I^2 = 82\%$, p < 0.00001) and vonoprazan-based regimens (po 321 RR 0.31, 95% CI 0.23–0.42, $I^2 = 50\%$, p < 0.00001), as well as between all PPI generation-based (pool 15 RR 1.11, 95% CI 1.07–1.16, I² = 98%, p < 0.00001) and vonoprazan-based regimens combined (pooled RR 0.43, 95% CI 0.34–0.55, 1² = 81%, p < 0.00001) [15]. Several studies on vonoprazan-based regimens showed higher eradication rates against clarithromycin-resistant H. pylori (Table 4). Furthermore, a meta-analysis conclude 25 at vonoprazan-based regimens have superiority in eradicating clarithromycin-resistant H. pylori (pooled eradication rates 82% and 40%, pooled OR 6.83, 95% CI 3.63–12.86, $I^2 = 0\%$, p < 0.0001 [59].

3 Pharmaceuticals **2020**, 13, 276

12 Table 3. Review of Comparative Studies First-line *H. pylori* Eradication Therapy.

Study	11 VPZ-Based R	legimen	PPI-Based R	egimen
Survy	Regimen	Eradication Rate	Regimen	Eradication Rate
RCT				
Murakami <mark>et al</mark> ., 2016 [60]	VPZ: 20 <mark>n1.</mark> bid AMX: 750 mg bid CLR: <mark>200 or 400 mg bid</mark>	90.9%	LPZ: 30 <mark>r1.</mark> bid AMX: 750 mg bid CLR: <mark>200 or 400 mg bid</mark>	75.1%
Maruyama et al., 2017 [61]	VPZ: 20 r <mark>11</mark> bid AMX: 750 mg bid CLR: <mark>200 or 400 mg bid</mark>	95.8%	LPZ: 30 mg bid or RPZ: 20 r <mark>11</mark> bid AMX: 750 mg bid CLR: <mark>200 or 400 mg bid</mark>	69.6%
Sue et al., 2017 [62]	VPZ: 20 r <mark>11</mark> bid AMX: 750 mg bid CLR: 200 or 400 mg bid	87.3%	LPZ: 30 mg bid, RPZ: 10 mg bid or ESO: 20 r <mark>12</mark> bid AMX: 750 mg bid CLR: <mark>200 or 400 mg bid</mark>	76.5%
Ozaki et al., 2018 [63]	VPZ: 20 r <mark>11:</mark> bid AMX: 750 mg bid CLR: <mark>200 or 400 mg bid</mark>	90.9%	RPZ: 10 mg bid or ESO: 20 r <mark>11</mark> bid AMX: 750 mg bid CLR: <mark>200 or 400 mg bid</mark>	72.8%
Non-RCT				
Suzuki et al., 2016 [64]	VPZ: 20 r <mark>11</mark> bid AMX: 750 mg bid CLR: <mark>200 or 400 mg bid</mark>	89.0%	LPZ: 30 mg bid or RPZ: 20 mg bid AMX: 750 mg bid CLR: 200 mg bid	74.2%
Shinozaki et al., 2016 [65]	VPZ: 20 mg bid AMX: 750 mg bid CLR: 200 or 400 mg bid	82.9%	LPZ: 30 mg bid, RPZ: 10 mg bid or ESO: 20 mg bid AMX: 750 mg bid CLR: 200 mg bid	73.9%
Shichijo et al., 2016 [66]	VPZ: 20 mg bid AMX: 750 mg bid CLR: 200 or 400 mg bid	87.2%	LPZ: 30 mg bid, RPZ: 10 mg bid or ESO: 20 mg bid AMX: 750 mg bid CLR: 200 or 400 mg bid	72.4%
Noda et al., 2016 [67]	VPZ: 20 mg bid AMX: 750 mg bid CLR: 400 mg bid	89.7%	OMZ: 20 mg bid, LPZ: 30 mg bid, RPZ: 10 mg bid or ESO: 20 mg bid AMX: 750 mg bid CLR: 200 or 400 mg bid	73.9%
Matsumoto et al., 2016 [68]	VPZ: 20 mg bid AMX: 750 mg bid CLR: 200 mg bid	89.6%	LPZ: 30 mg bid, RPZ: 10 mg bid or ESO: 20 mg bid AMX: 750 mg bid CLR: 200 or 400 mg bid	71.9%
Yamada et al., 2016 [69]	VPZ: 20 mg bid AMX: 750 mg bid CLR: 200 mg bid	85.7%	LPZ: 30 mg bid, RPZ: 10 n <mark>2</mark> bid or ESO: 20 mg bid AMX: 750 mg bid CLR: 201 <mark>2</mark> g bid	73.2%
Tsujimae et al., 2016 [70]	VPZ: 20 mg bid AMX: 750 mg bid CLR: 200 mg bid	84.6%	ESO: 20 mg bid AMX: 750 mg bid CLR: 200 mg bid	79.1%

6 <mark>of</mark> 14

Study	11 VPZ-Based R	legimen	PPI-Based R	egimen
Study	Regimen	Eradication Rate	Regimen	Eradication Rate
Kajihara <mark>et al</mark> ., 2016 [71]	VPZ: 20 mg bid AMX: 750 mg bid CLR: 400 mg bid	94.6%	RPZ: 10 mg bid AMX: 750 mg bid CLR: 200 or 400 mg bid	86.7%
Sakurai et al., 2017 [72]	VPZ: 20 mg bid AMX: 750 mg bid CLR: 200 mg bid	87.9%	LPZ: 30 mg bid, RPZ: 10 mg bid or ESO: 20 mg bid AMX: 750 mg bid CLR: 200 mg bid	66.9%
Sue et al., 2017 [73]	VPZ: 20 mg bid AMX: 750 mg bid CLR: 200 or 400 mg bid	84.9%	OMZ: 20 mg bid, LPZ: 30 mg bid, RPZ: 10 mg bid or ESO: 20 r <mark>1</mark> bid AMX: 750 mg bid CLR: <mark>200 or 400 mg bid</mark>	78.8%
Nishizawa et al., 2017 [74]	VPZ: 20 n1 bid AMX: 750 mg bid CLR: <mark>200 or 400 mg bid</mark>	62.3%	LPZ: 30 mg bid or RPZ: 10 r <mark>12</mark> bid AMX: 750 mg bid CLR: <mark>200 or 400 mg bid</mark>	47.1%
Tanabe et al., 2018 [75]	VPZ: 20 rft bid AMX: 750 mg bid CLR: <mark>200 or 400 mg bid</mark>	91.5%	LPZ: 30 mg bid, RPZ: 10 mg bid or ESO: 20 mg bid AMX: 750 mg bid CLR: 200 mg bid	79.4%

Table 3. Cont.

AMX: Amoxicillin, CLR: Clarithromycin, ESO: Esomeprazole, LPZ: Lansoprazole, OMZ: Omeprazole, RPZ: Rabeprazole, VPZ: Vonoprazan.

Table 4. Review of comparative studies of first-line clarithromycin-resistant H. pylori eradication therapies.

Shudar.	VPZ-Based Regimen		PPI-Based Regimen	
Study	Regimen	Eradication Rate	Regimen	Eradication Rate
RCT				
Murakami et al., 2016 [60]	VPZ: 20 mg bid AMX: 750 mg bid CLR: 200 or 400 mg bid	82.0%	LPZ: 30 mg bid AMX: 750 mg bid CLR: 200 or 400 mg bid	40.0%
Non-RCT				
Noda et al., 2016 [67]	VPZ: 20 mg bid AMX: 750 mg bid CLR: 400 mg bid	87.5%	OMZ: 20 mg bid, LPZ: 30 mg bid, RPZ: 10 mg bid or ESO: 20 mg bid AMX: 750 mg bid CLR: 200 or 400 mg bid	53.8%
Matsumoto et al., 2016 [68]	VPZ: 20 mg bid AMX: 750 mg bid CLR: 200 mg bid	76.1%	LPZ: 30 mg bid, RPZ: 10 mg bid or ESO: 20 mg bid AMX: 750 mg bid CLR: 200 or 400 mg bid	40.2%
10			0	

AMX: Amoxicillin, CLR: Clarithromycin, ESO: Esomeprazole, LPZ: Lansoprazole, OMZ: Omeprazole, RPZ: Rabeprazole, VPZ: Vonoprazan.

Standard second-line *H. pylori* eradication therapy, which is used after the failure of first-line therapy, consists of PPI, amoxicillin, and metronidazole. We did not find any RCT studies comparing the outcomes of vonoprazan-based and PPI-based second-line *H. pylori* eradication therapies (Table 5). Shinozaki et al. conducted a meta-analysis of non-RCT studies and concluded that vonoprazan-based second-line eradication regimens are statistically significant in eradicating *H. pylori* (pooled OR 1.51, 95% CI 1.27–1.81, $I^2 = 0\%$, p < 0.00001) [76].

Study	11 VPZ-Based	l Regimen	PPI-Based Regimen	
Study	Regimen	Eradication Rate	Regimen	Eradication Rate
Yamada et al., 2016 [69]	VPZ: 20 mg bid AMX: 750 mg bid MNZ: 250 mg bid	89.6%	LPZ: 30 mg bid, RPZ: 10 n 2 bid or ESO: 20 mg bid AMX: 750 mg bid MNZ: 250 ng bid	89.9%
Tsujimae et al., 2016 [70]	VPZ: 20 mg bid AMX: 750 mg bid MNZ: 250 mg bid	89.1%	ESO: 20 mg bid AMX: 750 mg bid MNZ: 250 mg bid	83.3%
Sakurai et al., 2017 [72]	2 VPZ: 20 mg bid AMX: 750 mg bid MNZ: 250 mg bid	96.1%	LPZ: 30 mg bid, RPZ: 10 n <mark>2</mark> bid or ESO: 20 mg bid AMX: 750 mg bid MNZ: 250 mg bid	89.7%
Sue et al., 2017 [73]	2 VPZ: 20 mg bid AMX: 750 mg bid MNZ: 250 mg bid	80.5%	LPZ: 30 mg bid, RPZ: 10 n 2 bid or ESO: 20 mg bid AMX: 750 mg bid MNZ: 250 mg bid	81.5%
Nishizawa et al., 2017 [77]	2 VPZ: 20 mg bid AMX: 750 mg bid MNZ: 250 mg bid	71.8%	LPZ: 30 n2 bid or RPZ: 10 mg bid AMX: 750 mg bid MNZ: 250 mg bid	73.7%

Table 5. Review of comparative studies of second-line *H. pylori* eradication therapies.

AMX: Amoxicillin, CLR: Clarithromycin, ESO: Esomeprazole, LPZ: Lansoprazole, MNZ: Metronidazole, RPZ: Rabeprazole, VPZ: Vonoprazan.

Third-line *H. pylori* eradication regimens combine PPI or vonoprazan with amoxicillin and sitafloxacin. A study revealed that the third-line vonoprazan-based regimen has a higher *H. pylori* eradication rate than the PPI-bord regimen (75.8% vs. 53.3%) [78]. Another study also showed the vonoprazan-based regimen has a higher eradication rate against grafloxacin-resistant *H. pylori* than esomeprazole-based regimens (91.7% vs. 71.2%) [79]. Studies on third-line *H. pylori* eradication therapies are limited because third-line therapies are not covered under the universal Japanese health insurance [80].

The main limitation in this review is that all studies were conducted in Japan, which thus raises the question on the efficacy rates of vonoprazan outside Japan. For one, the Japanese population tends to have a higher holding time ratio at pH > 4 than the UK population [35,36]. For another, every region has a different antibiotic resistance mapping. For example, Japan has a high clarithromycin resistance rate (>30%) but a low metronidazole resistance rate (<5%) [81]. A contradictory study conducted in Indonesia revealed that *H. pylori* in the country has low clarithromycin resistance (9.1%) but high metronidazole and levofloxacin resistances at the rates of 46.7% and 31.2%, respectively [33].

A high incidence of *H. pylori* with poly-antimicrobial resistances compels research into alternative *H. pylori* eradication therapies. Previously, we investigated alternative therapies against metronidazole-resistant and levofloxacin-resistant *H. pylori* strains in Indonesia, Bangladesh, and Bhutan in vitro and found that furazolidones, rifaximin, rifabutin, garenoxacin, and sitafloxacin are effective in eradicating *H. pylori* [33,82]. Alternative therapy using herbal medicine such as the Indian plant *Bombax ceiba*, or a propolis (*Trigona* sp.) ethanol extract can inhibit the growth of metronidazole-resistant and levofloxacin-resistant *H. pylori* in vitro [83,84].

2.3. Safety and Adverse Events

Since the discovery of P-CAB, the most recognized complication is hepatotoxicity, although no serious adverse effects have been observed [42,44]. Unlike the previous P-CAB group, which is a

derivative of an imidazole–pyridine compound, vonoprazan is a pyridine-derivative compound, which has a lower hepatotoxicity risk [21,85]. Nevertheless, some previous studies did not encounter any significant difference between transaminase increases in patients receiving vonoprazan and PPI [34].

The acid inhibition rate of vonoprazan is better than that of PPI. Consequently, the increase in gastrin serum in patients receiving vonoprazan therapy is higher than in patients receiving PPI therapy [16,50]. Hypergastrinemia can trigger gastric enterochromaffin cell hyperplasia and increase the risk of gastric endocrine tumors [86,87]. Hypochlorhydria precipitated by acid inhibition can alter the gut microbiome, increasing the risk of developing antibiotic-associated diarrhea caused by *Clostridium difficile* and spontaneous bacterial peritonitis [88,89]. Excessive acid suppression can also cause malabsorption, resulting in the onset of iron deficiency anemia, megaloblastic anemia, hypomagnesia, and hypocalcemia [46,90]. Additional side effects that can emerge include interstitial nephritis, pneumonia, dementia, chronic kidney disease, and ischemic heart disease [91–93].

3. Conclusions

Vonoprazan is a promising alternative to PPI in the treatment of gastroduodenal diseases, mainly *H. pylori* eradication therapy, given its superior pharmacological and clinical indications to PPI. However, further clinical studies on vonoprazan are required to confirm its efficacies, especially outside Japan, in order to establish universally conclusive results.

Author Contributions: M.M. and B.P.P. searched 13 icles independently, extracted data, drafted, and approved the final manuscript. All authors have read and agreed to the published version of the manuscript.

Funding: This research was funded by Hibah Riset Mandat 2020 Grant from Universitas Airlangga number 377/UN3.14/PT/2020 and the article processing charge was funded by Faculty of Medicine, Universitas Airlangga, Grabaya, Indonesia.

Conflicts of Interest: The authors declare no conflict of interest.

References

- Hu, Y.; Wan, J.H.; Li, X.Y.; Zhu, Y.; Graham, D.Y.; Lu, N.H. Systematic review with meta-analysis: The global recurrence rate of Helicobacter pylori. *Aliment. Pharmacol. Ther.* 2017, 46, 773–779. [CrossRef] [PubMed]
- Xue, Y.; Zhou, L.Y.; Lu, H.P.; Liu, J.Z.; Guo, L.S. Recurrence of Helicobacter pylori infection: Incidence and influential factors. *Chin. Med. J. (Engl.)* 2019, 132, 765–771. [CrossRef] [PubMed]
- Sjomina, O.; Pavlova, J.; Niv, Y.; Leja, M. Epidemiology of Helicobacter pylori infection. *Helicobacter* 2018, 23, 6–11. [CrossRef] [PubMed]
- Hooi, J.K.Y.; Lai, W.Y.; Ng, W.K.; Suen, M.M.Y.; Underwood, F.E.; Tanyingoh, D.; Malfertheiner, P.; Graham, D.Y.; Wong, V.W.S.; Wu, J.C.; et al. Global Prevalence of Helicobacter pylori Infection: Systematic Review and Meta-Analysis. *Gastroenterology* 2017, 153, 420–429. [CrossRef]
- Syam, A.F.; Miftahussurur, M.; Makmun, D.; Nusi, I.A.; Zain, L.H.; Zulkhairi; Akil, F.; Uswan, W.B.; Simanjuntak, D.; Uchida, T.; et al. Risk factors and prevalence of Helicobacter pylori in five largest islands of Indonesia: A preliminary study. *PLoS ONE* 2015, *10*, e0140186. [CrossRef]
- Abadi, A.T.B.; Ierardi, E. Vonoprazan and Helicobacter pylori treatment: A lesson from Japan or a limited geographic phenomenon? *Front. Pharmacol.* 2019, 10, 1–6. [CrossRef]
- Lyu, Q.J.; Pu, Q.H.; Zhong, X.F.; Zhang, J. Efficacy and safety of vonoprazan-based versus proton pump inhibitor-based triple therapy for Helicobacter pylori eradication: A meta-analysis of randomized clinical trials. *BioMed Res. Int.* 2019, 2019, 9781212–9781218. [CrossRef]
- Floch, P.; Mégraud, F.; Lehours, P. Helicobacter pylori strains and gastric MALT lymphoma. *Toxins* 2017, 9, 132. [CrossRef]
- Graham, D.Y.; Miftahussurur, M. Helicobacter pylori urease for diagnosis of Helicobacter pylori infection: A mini review. J. Adv. Res. 2018, 13, 51–57. [CrossRef]
- 10. Seta, T.; Takahashi, Y.; Noguchi, Y.; Shikata, S.; Sakai, T.; Sakai, K.; Yamashita, Y.; Nakayama, T. Effectiveness of Helicobacter pylori eradication in the prevention of primary gastric cancer in healthy asymptomatic

9 <mark>of</mark> 14

people: A systematic review and meta-analysis comparing risk ratio with risk difference. *PLoS ONE* 2017, 12, e0183321. [CrossRef]

- Ford, A.; Forman, D.; Hunt, R.; Yuan, Y.; Moayyedi, P. Helicobacter pylori eradication for the prevention of gastric neoplasia. *Cochrane Database Syst. Rev.* 2015. [CrossRef]
- 12. Suzuki, H.; Mori, H. World trends for H. pylori eradication therapy and gastric cancer prevention strategy by H. pylori test-and-treat. *J. Gastroenterol.* **2018**, *53*, 354–361. [CrossRef] [PubMed]
- Scott, D.R.; Sachs, G.; Marcus, E.A. The role of acid inhibition in Helicobacter pylori eradication. *F1000Research* 2016, *5*, 1747. [CrossRef] [PubMed]
- Ierardi, E.; Losurdo, G.; La Fortezza, R.F.; Principi, M.; Barone, M.; Leo, A. Di Optimizing proton pump inhibitors in Helicobacter pylori treatment: Old and new tricks to improve effectiveness. *World J. Gastroenterol.* 2019, 25, 5097–5104. [CrossRef] [PubMed]
- Putra, B.P.; Miftahussurur, M. Vonoprazan-based therapy has lower failure rate in eradicating Helicobacter pylori compared to proton pum inhibitors-based therapy: A meta-analysis of randomized controlled trials. *New Armen. Med. J.* 2019, 13, 22–30.
- Graham, D.Y.; Dore, M.P. Update on the use of vonoprazan: A competitive acid blocker. *Gastroenterology* 2018, 154, 462–466. [CrossRef]
- Malfertheiner, P.; Megraud, F.; O'Morain, C.; Gisbert, J.P.; Kuipers, E.J.; Axon, A.; Bazzoli, F.; Gasbarrini, A.; Atherton, J.; Graham, D.Y.; et al. Management of Helicobacter pylori infection-the Maastricht V/Florence consensus report. *Gut* 2017, *66*, 6–30. [CrossRef]
- Inatomi, N.; Matsukawa, J.; Sakurai, Y.; Otake, K. Potassium-competitive acid blockers: Advanced therapeutic option for acid-related diseases. *Pharmacol. Ther.* 2016, 168, 12–22. [CrossRef]
- Rawla, P.; Sunkara, T.; Ofosu, A.; Gaduputi, V. Potassium-competitive acid blockers are they the next generation of proton pump inhibitors? World J. Gastrointest. Pharmacol. Ther. 2018, 9, 63–68. [CrossRef]
- Kato, M.; Ota, H.; Okuda, M.; Kikuchi, S.; Satoh, K.; Shimoyama, T.; Suzuki, H.; Handa, O.; Furuta, T.; Mabe, K.; et al. Guidelines for the management of Helicobacter pylori infection in Japan: 2016 Revised Edition. *Helicobacter* 2019, 24, e12597. [CrossRef]
- Mori, H.; Suzuki, H. Role of acid suppression in acid-related diseases: Proton pump inhibitor and potassium-competitive acid blocker. J. Neurogastroenterol. Motil. 2019, 25, 6–14. [CrossRef] [PubMed]
- Lee, K.J.; Son, B.K.; Kim, G.H.; Jung, H.K.; Jung, H.Y.; Chung, I.K.; Sung, I.K.; Kim, J.I.; Kim, J.H.; Lee, J.S.; et al. Randomised phase 3 trial: Tegoprazan, a novel potassium-competitive acid blocker, vs. esomeprazole in patients with erosive oesophagitis. *Aliment. Pharmacol. Ther.* 2019, 49, 864–872. [CrossRef] [PubMed]
- Takahashi, N.; Take, Y. Tegoprazan, a novel potassium-competitive acid blocker to control gastric acid secretion and motility. J. Pharmacol. Exp. Ther. 2018, 364, 275–286. [CrossRef] [PubMed]
- Iwakiri, K.; Kinoshita, Y.; Habu, Y.; Oshima, T.; Manabe, N.; Fujiwara, Y.; Nagahara, A.; Kawamura, O.; Iwakiri, R.; Ozawa, S.; et al. Evidence-based clinical practice guidelines for gastroesophageal reflux disease 2015. J. Gastroenterol. 2016, 51, 751–767. [CrossRef] [PubMed]
- Chey, W.D.; Leontiadis, G.I.; Howden, C.W.; Moss, S.F. ACG clinical guideline: Treatment of Helicobacter pylori Infection. Am. J. Gastroenterol. 2017, 112, 212–238. [CrossRef]
- Syam, A.F.; Simadibrata, M.; Makmun, D.; Abdullah, M.; Fauzi, A.; Renaldi, K.; Maulahela, H.; Utari, A.P. National consensus on management of dyspepsia and Helicobacter pylori infection. *Acta Med. Indones.* 2017, 49, 279–287.
- Fallone, C.A.; Chiba, N.; van Zanten, S.V.; Fischbach, L.; Gisbert, J.P.; Hunt, R.H.; Jones, N.L.; Render, C.; Leontiadis, G.I.; Moayyedi, P.; et al. The Toronto consensus for the treatment of Helicobacter pylori infection in adults. *Gastroenterology* 2016, 151, 51–69.e4. [CrossRef]
- Chang, J.Y.; Shim, K.N.; Tae, C.H.; Lee, K.E.; Lee, J.; Lee, K.H.; Moon, C.M.; Kim, S.E.; Jung, H.K.; Jung, S.A. Triple therapy versus sequential therapy for the first-line Helicobacter pylori eradication. *BMC Gastroenterol.* 2017, 17, 16. [CrossRef]
- Thung, I.; Aramin, H.; Vavinskaya, V.; Gupta, S.; Park, J.Y.; Crowe, S.E.; Valasek, M.A. Review article: The global emergence of Helicobacter pylori antibiotic resistance. *Aliment. Pharmacol. Ther.* 2016, 43, 514–533. [CrossRef]
- Miftahussurur, M.; Yamaoka, Y. Appropriate first-line regimens to combat Helicobacter pylori antibiotic resistance: An Asian perspective. *Molecules* 2015, 20, 6068–6092. [CrossRef]

- Miftahussurur, M.; Shrestha, P.K.; Subsomwong, P.; Sharma, R.P.; Yamaoka, Y. Emerging Helicobacter pylori levofloxacin resistance and novel genetic mutation in Nepal. *BMC Microbiol.* 2016, 16, 1–10. [CrossRef] [PubMed]
- Shetty, V.; Lamichhane, B.; Tay, C.Y.; Pai, G.C.; Lingadakai, R.; Balaraju, G.; Shetty, S.; Ballal, M.; Chua, E.G. High primary resistance to metronidazole and levofloxacin, and a moderate resistance to clarithromycin in Helicobacter pylori isolated from Karnataka patients. *Gut Pathog.* 2019, *11*, 21. [CrossRef] [PubMed]
- Miftahussurur, M.; Waskito, L.A.; Syam, A.F.; Nusi, I.A.; Siregar, G.; Richardo, M.; Bakry, A.F.; Rezkitha, Y.A.A.; Wibawa, I.D.N.; Yamaoka, Y. Alternative eradication regimens for helicobacter pylori infection in indonesian regions with high metronidazole and levofloxacin resistance. *Infect. Drug Resist.* 2019, *12*, 345–358. [CrossRef]
- Echizen, H. The first-in-class potassium-competitive acid blocker, vonoprazan fumarate: Pharmacokinetic and pharmacodynamic considerations. *Clin. Pharmacokinet.* 2016, 55, 409–418. [CrossRef]
- 35. Jenkins, H.; Sakurai, Y.; Nishimura, A.; Okamoto, H.; Hibberd, M.; Jenkins, R.; Yoneyama, T.; Ashida, K.; Ogama, Y.; Warrington, S. Randomised clinical trial: Safety, tolerability, pharmacokinetics and pharmacodynamics of repeated doses of TAK-438 (vonoprazan), a novel potassium-competitive acid blocker, in healthy male subjects. *Aliment. Pharmacol. Ther.* 2015, *41*, 636–648. [CrossRef] [PubMed]
- Sakurai, Y.; Nishimura, A.; Kennedy, G.; Hibberd, M.; Jenkins, R.; Okamoto, H.; Yoneyama, T.; Jenkins, H.; Ashida, K.; Irie, S.; et al. Safety, tolerability, pharmacokinetics, and pharmacodynamics of single rising Tak-438 (Vonoprazan) doses in healthy male Japanese/Non-Japanese Subjects. *Clin. Transl. Gastroenterol.* 2015, *6*, e94. [CrossRef]
- Shin, J.M.; Inatomi, N.; Munson, K.; Strugatsky, D.; Tokhtaeva, E.; Vagin, O.; Sachs, G. Characterization of a Novel Potassium-Competitive Acid Blocker of the Gastric H,K-ATPase, 1-[5-(2-Fluorophenyl)-1-(pyridin-3-ylsulfonyl)-1H-pyrrol-3-yl]-N-methylmethanamine Monofumarate (TAK-438). J. Pharmacol. Exp. Ther. 2011, 339, 412–420. [CrossRef]
- 38. Yang, X.; Li, Y.; Sun, Y.; Zhang, M.; Guo, C.; Mirza, I.A.; Li, Y.Q. Vonoprazan: A novel and potent alternative in the treatment of acid-related diseases. *Dig. Dis. Sci.* **2018**, *63*, 302–311. [CrossRef] [PubMed]
- 39. Wang, Y.; Wang, C.; Wang, S.; Zhou, Q.; Dai, D.; Shi, J.; Xu, X.; Luo, Q. Cytochrome P450-based drug-drug interactions of vonoprazan in vitro and in vivo. *Front. Pharmacol.* **2020**, *11*, 53. [CrossRef]
- Jenkins, H.; Jenkins, R.; Patat, A. Effect of multiple oral doses of the potent CYP3A4 inhibitor clarithromycin on the pharmacokinetics of a single oral dose of vonoprazan: A phase I, open-label, sequential design study. *Clin. Drug Investig.* 2017, 37, 311–316. [CrossRef]
- Kagami, T.; Sahara, S.; Ichikawa, H.; Uotani, T.; Yamade, M.; Sugimoto, M.; Hamaya, Y.; Iwaizumi, M.; Osawa, S.; Sugimoto, K.; et al. Potent acid inhibition by vonoprazan in comparison with esomeprazole, with reference to CYP2C19 genotype. *Aliment. Pharmacol. Ther.* 2016, 43, 1048–1059. [CrossRef] [PubMed]
- Kinoshita, Y.; Ishimura, N.; Ishihara, S. Advantages and disadvantages of long-term proton pump inhibitor use. J. Neurogastroenterol. Motil. 2018, 24, 182–196. [CrossRef] [PubMed]
- Oshima, T.; Arai, E.; Taki, M.; Kondo, T.; Tomita, T.; Fukui, H.; Watari, J.; Miwa, H. Randomised clinical trial: Vonoprazan versus lansoprazole for the initial relief of heartburn in patients with erosive oesophagitis. *Aliment. Pharmacol. Ther.* 2019, 49, 140–146. [CrossRef] [PubMed]
- 44. Oshima, T.; Miwa, H. Potent potassium-competitive acid blockers: A new era for the treatment of acid-related diseases. *J. Neurogastroenterol. Motil.* **2018**, *24*, 334–344. [CrossRef]
- 45. Akazawa, Y.; Fukuda, D.; Fukuda, Y. Vonoprazan-based therapy for Helicobacter pylori eradication: Experience and clinical evidence. *Therap. Adv. Gastroenterol.* **2016**, *9*, 845–852. [CrossRef]
- Sugano, K. Vonoprazan fumarate, a novel potassium-competitive acid blocker, in the management of gastroesophageal reflux disease: Safety and clinical evidence to date. *Therap. Adv. Gastroenterol.* 2018, 11, 1–14. [CrossRef]
- Yao, X.; Smolka, A.J. Gastric parietal cell physiology and Helicobacter pylori–induced disease. *Gastroenterology* 2019, 156, 2158–2173. [CrossRef]
- 48. Garnock-Jones, K.P. Vonoprazan: First global approval. Drugs 2015, 75, 439-443. [CrossRef]
- Cheng, Y.; Liu, J.; Tan, X.; Dai, Y.; Xie, C.; Li, X.; Lu, Q.; Kou, F.; Jiang, H.; Li, J. Direct comparison of the efficacy and safety of vonoprazan versus proton-pump inhibitors for gastroesophageal reflux disease: A systematic review and meta-analysis. *Dig. Dis. Sci.* 2020. [CrossRef]

- Ashida, K.; Sakurai, Y.; Hori, T.; Kudou, K.; Nishimura, a.; Hiramatsu, N.; Umegaki, E.; Iwakiri, K. Randomised clinical trial: Vonoprazan, a novel potassium-competitive acid blocker, vs. lansoprazole for the healing of erosive oesophagitis. *Aliment. Pharmacol. Ther.* 2016, 43, 240–251. [CrossRef]
- Mizokami, Y.; Oda, K.; Funao, N.; Nishimura, A.; Soen, S.; Kawai, T.; Ashida, K.; Sugano, K. Vonoprazan prevents ulcer recurrence during long-term NSAID therapy: Randomised, lansoprazole-controlled non-inferiority and single-blind extension study. *Gut* 2018, 67, 1042–1051. [CrossRef] [PubMed]
- Miwa, H.; Uedo, N.; Watari, J.; Mori, Y.; Sakurai, Y.; Takanami, Y.; Nishimura, a.; Tatsumi, T.; Sakaki, N. Randomised clinical trial: Efficacy and safety of vonoprazan vs. lansoprazole in patients with gastric or duodenal ulcers-results from two phase 3, non-inferiority randomised controlled trials. *Aliment. Pharmacol. Ther.* 2017, 45, 240–252. [CrossRef] [PubMed]
- Kawai, T.; Oda, K.; Funao, N.; Nishimura, A.; Matsumoto, Y.; Mizokami, Y.; Ashida, K.; Sugano, K. Vonoprazan prevents low-dose aspirin-associated ulcer recurrence: Randomised phase 3 study. *Gut* 2018, 67, 1033–1041. [CrossRef] [PubMed]
- Jaruvongvanich, V.; Poonsombudlert, K.; Ungprasert, P. Vonoprazan versus proton-pump inhibitors for gastric endoscopic submucosal dissection-induced ulcers: A systematic review and meta-analysis. *Eur. J. Gastroenterol. Hepatol.* 2018, 30, 1416–1421. [CrossRef]
- Sugimoto, M.; Yamaoka, Y. Role of vonoprazan in Helicobacter pylori eradication therapy in Japan. Front. Pharmacol. 2019, 9, 1–15. [CrossRef]
- Waskito, L.A.; Miftahussurur, M.; Lusida, M.I.; Syam, A.F.; Suzuki, R.; Subsomwong, P.; Uchida, T.; Hamdan, M.; Nasronudin; Yamaoka, Y. Distribution and clinical associations of integrating conjugative elements and cag pathogenicity islands of Helicobacter pylori in Indonesia. *Sci. Rep.* 2018, *8*, 6073. [CrossRef]
- Doohan, D.; Miftahussurur, M.; Matsuo, Y.; Kido, Y.; Akada, J.; Matsuhisa, T.; Yee, T.T.; Htet, K.; Aftab, H.; Vilaichone, R.K.; et al. Characterization of a novel Helicobacter pylori East Asian-type CagA ELISA for detecting patients infected with various cagA genotypes. *Med. Microbiol. Immunol.* 2020, 209, 29–40. [CrossRef]
- Subsomwong, P.; Miftahussurur, M.; Uchida, T.; Vilaichone, R.K.; Ratanachu-Ek, T.; Mahachai, V.; Yamaoka, Y. Prevalence, risk factors, and virulence genes of Helicobacter pylori among dyspeptic patients in two different gastric cancer risk regions of Thailand. *PLoS ONE* 2017, *12*, e0187113. [CrossRef]
- Li, M.; Oshima, T.; Horikawa, T.; Tozawa, K.; Tomita, T.; Fukui, H.; Watari, J.; Miwa, H. Systematic review with meta-analysis: Vonoprazan, a potent acid blocker, is superior to proton-pump inhibitors for eradication of clarithromycin-resistant strains of Helicobacter pylori. *Helicobacter* 2018, 23, 1–8. [CrossRef]
- Murakami, K.; Sakurai, Y.; Shiino, M.; Funao, N.; Nishimura, A.; Asaka, M. Vonoprazan, a novel potassium-competitive acid blocker, as a component of first-line and second-line triple therapy for Helicobacter pylori eradication: A phase III, randomised, double-blind study. *Gut* 2016, 65, 1439–1446. [CrossRef]
- Maruyama, M.; Tanaka, N.; Kubota, D.; Miyajima, M.; Kimura, T.; Tokutake, K.; Imai, R.; Fujisawa, T.; Mori, H.; Matsuda, Y.; et al. Vonoprazan-based regimen is more useful than PPI-based one as a first-line Helicobacter pylori eradication: A randomized controlled trial. *Can. J. Gastroenterol. Hepatol.* 2017, 2017, 1–7. [CrossRef]
- Sue, S.; Ogushi, M.; Arima, I.; Kuwashima, H.; Nakao, S.; Naito, M.; Komatsu, K.; Kaneko, H.; Tamura, T.; Sasaki, T.; et al. Vonoprazan- vs proton-pump inhibitor-based first-line 7-day triple therapy for clarithromycin-susceptible Helicobacter pylori: A multicenter, prospective, randomized trial. *Helicobacter* 2018, 23, e12456. [CrossRef]
- 63. Ozaki, H.; Hara S.; Takeuchi, T.; Kawaguchi, S.; Takahashi, Y.; Kojima, Y.; Ota, K.; Hongo, Y.; Ashida, K.; Sakaguchi, M.; et al. Vonoprazan, a novel potassium-competitive acid blocker, should be used for the Helicobacter pylori eradication therapy as first choice: A large sample study of vonoprazan in real world compared with our randomized control trial using second-generation pro. *Digestion* 2018, *97*, 212–218. [CrossRef]
- Suzuki, S.; Gotoda, T.; Kusano, C.; Iwatsuka, K.; Moriyama, M. The efficacy and tolerability of a triple therapy containing a potassium-competitive acid blocker compared with a 7-day PPI-based low-dose clarithromycin triple therapy. *Am. J. Gastroenterol.* 2016, *111*, 949–956. [CrossRef]
- Shinozaki, S.; Nomoto, H.; Kondo, Y.; Sakamoto, H.; Hayashi, Y.; Yamamoto, H.; Lefor, A.K.; Osawa, H. Comparison of vonoprazan and proton pump inhibitors for eradication of Helicobacter pylori. *Kaohsiung J. Med. Sci.* 2016, 32, 255–260. [CrossRef]

- Shichijo, S.; Hirata, Y.; Niikura, R.; Hayakawa, Y.; Yamada, A.; Mochizuki, S.; Matsuo, K.; Isomura, Y.; Seto, M.; Suzuki, N.; et al. Vonoprazan versus conventional proton pump inhibitor-based triple therapy as first-line treatment against Helicobacter pylori: A multicenter retrospective study in clinical practice. *J. Dig. Dis.* 2016, *17*, 670–675. [CrossRef]
- Noda, H.; Noguchi, S.; Yoshimine, T.; Goji, S.; Adachi, K.; Tamura, Y.; Izawa, S.; Ebi, M.; Yamamoto, S.; Ogasawara, N.; et al. A novel potassium-competitive acid blocker improves the efficacy of clarithromycin-containing 7-day triple therapy against helicobacter pylori. *J. Gastrointest. Liver Dis.* 2016, 25, 283–288. [CrossRef]
- Matsumoto, H.; Shiotani, A.; Katsumata, R.; Fujita, M.; Nakato, R.; Murao, T.; Ishii, M.; Kamada, T.; Haruma, K.; Graham, D.Y. Helicobacter pylori eradication with proton pump inhibitors or potassium-competitive acid blockers: The effect of clarithromycin resistance. *Dig. Dis. Sci.* 2016, *61*, 3215–3220. [CrossRef]
- Yamada, S.; Kawakami, T.; Nakatsugawa, Y.; Suzuki, T.; Fujii, H.; Tomatsuri, N.; Nakamura, H.; Sato, H.; Okuyama, Y.; Kimura, H.; et al. Usefulness of vonoprazan, a potassium ion-competitive acid blocker, for primary eradication of Helicobacter pylori. *World J. Gastrointest. Pharmacol. Ther.* 2016, 7, 550. [CrossRef]
- Tsujimae, M.; Yamashita, H.; Hashimura, H.; Kano, C.; Shimoyama, K.; Kanamori, A.; Matsumoto, K.; Koizumi, A.; Momose, K.; Eguchi, T.; et al. A comparative study of a new class of gastric acid suppressant agent named vonoparazan versus esomeprazole for the eradication of Helicobacter pylori. *Digestion* 2017, 94, 240–246. [CrossRef]
- Kajihara, Y.; Shimoyama, T.; Mizuki, I. Analysis of the cost-effectiveness of using vonoprazan-amoxicillin-clarithromycin triple therapy for first-line Helicobacter pylori eradication. *Scand. J. Gastroenterol.* 2017, 52, 238–241. [CrossRef]
- Sakurai, K.; Suda, H.; Ido, Y.; Takeichi, T.; Okuda, A.; Hasuda, K.; Hattori, M. Comparative study: Vonoprazan and proton pump inhibitors in Helicobacter pylori eradication therapy. *World J. Gastroenterol.* 2017, 23, 668–675. [CrossRef]
- Sue, S.; Kuwashima, H.; Iwata, Y.; Oka, H.; Arima, I.; Fukuchi, T.; Sanga, K.; Inokuchi, Y.; Ishii, Y.; Kanno, M.; et al. The superiority of vonoprazan-based first-line triple therapy with clarithromycin: A prospective multi-center cohort study on Helicobacter pylori eradication. *Intern. Med.* 2017, *56*, 1277–1285. [CrossRef]
- Nishizawa, T.; Suzuki, H.; Hibi, T. Quinolone-based therapy for Helicobacter pylori eradication. J. Clin. Biochem. Nutr. 2009, 44, 119–124. [CrossRef]
- Tanabe, H.; Yoshino, K.; Ando, K.; Nomura, Y.; Ohta, K.; Satoh, K.; Ichiishi, E.; Ishizuka, A.; Otake, T.; Kohgo, Y.; et al. Vonoprazan-based triple therapy is non-inferior to susceptibility-guided proton pump inhibitor-based triple therapy for Helicobacter pylori eradication. *Ann. Clin. Microbiol. Antimicrob.* 2018, 17, 1–7. [CrossRef]
- Shinozaki, S.; Shinozaki, S.; Kobayashi, Y.; Osawa, H.; Sakamoto, H.; Hayashi, Y.; Yamamoto, H.; Lefor, A.K. Effectiveness and safety of vonoprazan versus proton pump inhibitors for second-line Helicobacter pylori eradication therapy: Systematic review and meta-analysis. *Digestion* 2020, 3223, 1–7. [CrossRef]
- 77. Nishizawa, T.; Suzuki, H.; Fujimoto, A.; Kinoshita, H.; Yoshida, S.; Isomura, Y.; Toyoshima, A.; Kanai, T.; Yahagi, N.; Toyoshima, O. Effects of patient age and choice of antisecretory agent on success of eradication therapy for Helicobacter pylori infection. *J. Clin. Biochem. Nutr.* **2017**, *60*, 208–210. [CrossRef]
- Sue, S.; Shibata, W.; Sasaki, T.; Kaneko, H.; Irie, K.; Kondo, M.; Maeda, S. Randomized trial of vonoprazan-based versus proton-pump inhibitor-based third-line triple therapy with sitafloxacin for Helicobacter pylori. J. Gastroenterol. Hepatol. 2019, 34, 686–692. [CrossRef]
- Saito, Y.; Konno, K.; Sato, M.; Nakano, M.; Kato, Y.; Saito, H.; Serizawa, H. Vonoprazan-based third-line therapy has a higher eradication rate against sitafloxacin-resistant. *Cancers* 2019, 11, 116. [CrossRef]
- Kiyotoki, S.; Nishikawa, J.; Sakaida, I. Efficacy of vonoprazan for helicobacter pylori eradication. *Intern. Med.* 2020, 59, 153–161. [CrossRef]
- Okamura, T.; Suga, T.; Nagaya, T.; Arakura, N.; Matsumoto, T.; Nakayama, Y.; Tanaka, E. Antimicrobial resistance and characteristics of eradication therapy of Helicobacter pylori in Japan: A multi-generational comparison. *Helicobacter* 2014, *19*, 214–220. [CrossRef]
- Miftahussurur, M.; Aftab, H.; Shrestha, P.K.; Sharma, R.P.; Subsomwong, P.; Waskito, L.A.; Doohan, D.; Fauzia, K.A.; Yamaoka, Y. Effective therapeutic regimens in two South Asian countries with high resistance to major Helicobacter pylori antibiotics. *Antimicrob. Resist. Infect. Control.* 2019, *8*, 1–10. [CrossRef]

- Chaudhary, P.H.; Tawar, M.G. Pharmacognostic and phytopharmacological overview on Bombax ceiba. Syst. Rev. Pharm. 2019, 10, 20–25. [CrossRef]
- Ratnasari, N.; Rezkitha, Y.A.A.; Adnyana, I.K.; Alfaray, R.I.; Fauzia, K.A.; Doohan, D.; Panjaitan, A.; Priskila, Y.; Yulinah, E.; Khomsan, A.; et al. Anti-helicobacter pylori effects of propolis ethanol extract on clarithromycin and metronidazole resistant strains. *Syst. Rev. Pharm.* 2020, *11*, 429–434. [CrossRef]
- Scott, D.R.; Munson, K.B.; Marcus, E.A.; Lambrecht, N.W.G.; Sachs, G. The binding selectivity of vonoprazan (TAK-438) to the gastric H+,K+-ATPase. *Aliment. Pharmacol. Ther.* 2015, 42, 1315–1326. [CrossRef] [PubMed]
- Lundell, L.; Vieth, M.; Gibson, F.; Nagy, P.; Kahrilas, P.J. Systematic review: The effects of long-term proton pump inhibitor use on serum gastrin levels and gastric histology. *Aliment. Pharmacol. Ther.* 2015, 42, 649–663. [CrossRef] [PubMed]
- Sundaresan, S.; Kang, A.J.; Merchant, J.L. Pathophysiology of gastric NETs: Role of gastrin and menin. *Curr. Gastroenterol. Rep.* 2017, 19, 1–12. [CrossRef]
- Martinsen, T.C.; Fossmark, R.; Waldum, H.L. The phylogeny and biological function of gastric juice—Microbiological consequences of removing gastric acid. Int. J. Mol. Sci. 2019, 20, 6031. [CrossRef]
- Bruno, G.; Zaccari, P.; Rocco, G.; Scalese, G.; Panetta, C.; Porowska, B.; Pontone, S.; Severi, C. Proton pump inhibitors and dysbiosis: Current knowledge and aspects to be clarified. *World J. Gastroenterol.* 2019, 25, 2706–2719. [CrossRef]
- 90. Heidelbaugh, J.J. Proton pump inhibitors and risk of vitamin and mineral deficiency: Evidence and clinical implications. *Ther. Adv. Drug Saf.* 2013, *4*, 125–133. [CrossRef]
- Kristanto, A.; Adiwinata, R.; Rasidi, J.; Phang, B.B.; Adiwinata, S.; Richard, T.; Uwan, W.B.; Syam, A.F. Long-term risks of proton pump inhibitor administration: A literature review. *Indones. J. Gastroenterol. Hepatol. Dig. Endosc.* 2017, 18, 169–176. [CrossRef]
- Maes, M.L.; Fixen, D.R.; Linnebur, S.A. Adverse effects of proton-pump inhibitor use in older adults: A review of the evidence. *Ther. Adv. Drug Saf.* 2017, *8*, 273–297. [CrossRef] [PubMed]
- Hussain, S.; Singh, A.; Habib, A.; Najmi, A.K. Proton pump inhibitors use and risk of chronic kidney disease: Evidence-based meta-analysis of observational studies. *Clin. Epidemiol. Glob. Health* 2019, 7, 46–52. [CrossRef]



© 2020 by the authors. Licensee MDPI, Basel, Switzerland. This article is an open access article distributed under the terms and conditions of the Creative Commons Attribution (CC BY) license (http://creativecommons.org/licenses/by/4.0/).

Overview of Helicobacter pylori Infection in Indonesia: What Distinguishes It from Countries with High Gastric Cancer Incidence?

ORIGINALITY REPORT				
19 % SIMILARITY INDEX	4% INTERNET SOURCES	18% PUBLICATIONS	0% STUDENT PAF	PERS
PRIMARY SOURCES				
Shogo K manager	gu Kato, Hiroyosh ikuchi et al. " Gui ment of infection Edition ", Helicot	delines for the in Japan: 201	9	2%
of the XX Helicoba digestive	an Helicobacter S (IVth Internationa cter and related I inflammation an cter, 2012.	al Workshop o bacteria in chr	n onic	2%
S Eszter O Anikó Bo Antibacte Antiviral	úcs, Lieve Naese storházi, Gyula E orbás. "Reprograr erial Drug Vancor Agents Devoid o euticals, 2020	Batta, Pál Hero mming of the mycin Results	czegh, in Potent	1%

Publication

Mitsushige Sugimoto, Daiki Hira, Masaki

- Murata, Takashi Kawai, Tomohiro Terada. "Effect of Antibiotic Susceptibility and CYP3A4/5 and CYP2C19 Genotype on the Outcome of Vonoprazan-Containing Helicobacter pylori Eradication Therapy", Antibiotics, 2020 Publication
- P. Malfertheiner, U. Peitz. "Duodenal ulcer", 5 Current Treatment Options in Gastroenterology, 2000 Publication
- Toshihiko Kakiuchi, Muneaki Matsuo, Hiroyoshi 6 Endo, Aiko Nakayama et al. "A Helicobacter pylori screening and treatment program to eliminate gastric cancer among junior high school students in Saga Prefecture: a preliminary report", Journal of Gastroenterology, 2019 Publication
 - Hirotoshi Echizen. "The First-in-Class 1% Potassium-Competitive Acid Blocker, Vonoprazan Fumarate: Pharmacokinetic and Pharmacodynamic Considerations", Clinical Pharmacokinetics, 2015 Publication
 - 8
- Muhammad Miftahussurur, Langgeng Agung Waskito, Ari Fahrial Syam, Iswan Abbas Nusi et al. "

1%

1%

1%

1%

Alternative eradication regimens for *Helicobacter pylori* infection in Indonesian regions with high metronidazole and levofloxacin resistance

", Infection and Drug Resistance, 2019

Publication

- 9 Yoshimasa Saito, Kaho Konno, Moeka Sato, Masaru Nakano, Yukako Kato, Hidetsugu Saito, Hiroshi Serizawa. "Vonoprazan-Based Third-Line Therapy Has a Higher Eradication Rate against Sitafloxacin-Resistant Helicobacter pylori", Cancers, 2019 Publication
- 10 Jong Kyu Park. " Role of Potassium-Competitive Acid Blockers in Eradication ", The Korean Journal of Helicobacter and Upper Gastrointestinal Research, 2017 Publication
- 11 Jun-Hyung Cho, So-Young Jin. " Optimized diagnosis of and tailored eradication therapy for preventing gastric cancer: a proposal for SHAKE strategy. ", Expert Review of Gastroenterology & Hepatology, 2020 Publication
- Satoshi Shinozaki, Yasutoshi Kobayashi,
 Hiroyuki Osawa, Hirotsugu Sakamoto et al.
 "Effectiveness and Safety of Vonoprazan versus"

1%

<1%

1%

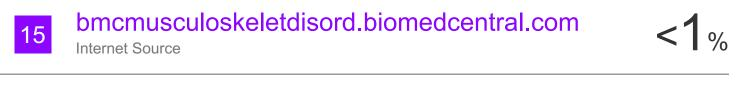
1%

Proton Pump Inhibitors for Second-Line *Helicobacter pylori* Eradication Therapy: Systematic Review and Meta-Analysis", Digestion, 2020 Publication

Su Jin Jeong, Kyoung Hwa Lee, Jie-Hyun Kim, Soon Young Park, Young Goo Song. "Efficacy and Gut Dysbiosis of Gentamicin-Intercalated Smectite as a New Therapeutic Agent against Helicobacter pylori in a Mouse Model", Antibiotics, 2020

Publication

14	Yuko Akazawa, Daisuke Fukuda, Yutaka Fukuda. " Vonoprazan-based therapy for eradication: experience and clinical evidence ",	<1%
	Therapeutic Advances in Gastroenterology,	
	2016	
	Publication	



16	"UEG Week 2014 Poster Presentations", United	<1 %	
10	European Gastroenterology Journal, 2014.	\ \ %	
	Publication		



18

Helicobacter pylori, 2016.

Publication

Tadayuki Oshima, Hiroto Miwa. "Potent

<1%

Potassium-competitive Acid Blockers: A New Era for the Treatment of Acid-related Diseases", Journal of Neurogastroenterology and Motility, 2018

Publication

19	gutpathogens.biomedcentral.com	<1%

Amin Talebi Bezmin Abadi, Yoshio Yamaoka. "Helicobacter pylori therapy and clinical perspective", Journal of Global Antimicrobial Resistance, 2018

Publication

21 Veeravich Jaruvongvanich, Kittika Poonsombudlert, Patompong Ungprasert. "Vonoprazan versus proton-pump inhibitors for gastric endoscopic submucosal dissectioninduced ulcers", European Journal of Gastroenterology & Hepatology, 2018 Publication

22

Y. S. Jung, E. H. Kim, C. H. Park. "Systematic review with meta-analysis: the efficacy of vonoprazan-based triple therapy on eradication ", Alimentary Pharmacology & Therapeutics, 2017
Publication



<1%

<1%

<1%

Kazuyoshi Otake, Yuuichi Sakurai, Haruyuki <1% 24 Nishida, Hideo Fukui et al. "Characteristics of the Novel Potassium-Competitive Acid Blocker Vonoprazan Fumarate (TAK-438)", Advances in Therapy, 2016 Publication onlinelibrary.wiley.com <1% 25 Internet Source <**1**% www.mdpi.com 26 Internet Source <1% "Abstracts of the XVIIIth International Workshop 27 on Gastrointestinal Pathology and Helicobacter. European Helicobacter Study Group. Copenhagen, October 12-14, 2005", Helicobacter, 10/2005 Publication McQuaid, K.R.. "Early Heartburn Relief With <1% 28 Proton Pump Inhibitors: A Systematic Review and Meta-analysis of Clinical Trials", Clinical Gastroenterology and Hepatology, 200506 **Publication**

29	Y. Hu, JH. Wan, XY. Li, Y. Zhu, D. Y. Graham, NH. Lu. " Systematic review with meta-analysis: the global recurrence rate of ", Alimentary Pharmacology & Therapeutics, 2017	<1
	Publication	

%

 30 www.dovepress.com Internet Source <1%
 31 Kyoung Hwa Lee, Soon Young Park, Su Jin Jeong, Da Hyun Jung, Jie-Hyun Kim, Seok Hoon Jeong, II-Mo Kang, Young Goo Song. " Can Aminoglycosides Be Used as a New

Treatment for ? Activity of Recently Isolated ",

Infection & Chemotherapy, 2019 Publication pesquisa.bvsalud.org <1% 32 Internet Source <**1**% www.thepermanentejournal.org 33 Internet Source <1% Yi Hu, Yin Zhu, Nong-Hua Lu. "Novel and 34 Effective Therapeutic Regimens for Helicobacter pylori in an Era of Increasing Antibiotic Resistance", Frontiers in Cellular and Infection Microbiology, 2017 Publication

 Exclude quotes
 Off
 Exclude matches
 < 10 words</th>

 Exclude bibliography
 On