

ARTICLES		
A Meta-Analysis of Risk Factors of Length of Exposure, Smoking Habits, Use of Personal Protection Equipment (PPE), and Exposure to Welding Fumes in Welding Workers with	(Dia	All of the second secon
Abnormal Pulmonary Function (A Perspective of Sustainable Public Health)	1-10	
doi 10.20473/jkl.v14i1.2022.1-10		
🔥 Nanda Inas Fauziyah, R Azizah, Lailia Ayu Rachmawati, Ahmad Zaharin Aris, Arif Sumantri, Siti N. A.		JOURNAL CONTENT
Jauharoh, Datu Buyung Agusdinata		Search
Tropical Climate Less Affects Covid19 Transmission than Population Density: Perspective of	POL	Search Scope
		All 🗸
	11-20	Search
10.20473/jkl.v14i1.2022.11-20		
🤧 Anwar Rovik, Anggi Pratama, Ayu Rahayu		Browse
		By Issue
Urinary Cadmium Level Causing Impaired Kidney Function in Farmers in Gintungan Village, Bandungan District	E C	By Author By Title
	21-26	Other Journals
	2007/06/12/06/00	
10.20473/jkl.v14i1.2022.21-26		INFORMATION
🤔 Poppi Nastasia Yunita Dewi, Nurjazuli Nurjazuli, Budiyono Budiyono		
The Differences in Blood Lond Londa in Manage with Contational Managers	per-	For Readers For Authors
The Differences in Blood Lead Levels in Women with Gestational Hypertension or Pre- Eclampsia and Women with Normal Pregnancy (A Study in the North Coast of Java, Brebes	(III)	For Librarians
District)	27-36	
		KEYWORDS
dol 10.20473/jkl.v14i1.2022.27-36		3M Awareness, Covid19 Prevention
🥕 Suhartono Suhartono, Apoina Kartini, Budiyono Budiyono, Yusniar Hanani Darundiati		Rural and Urban Air Lead Level, Blo Lead Levels, Land Transport Manufacturing, Blood Pressure,
Determinant Factors of Stunting in West Pasaman District, West Sumatera Indonesia	ERE	Painters Air quality Basic sanitation
	and the second	Diarrhea, Toddlers CBTS Carbon monoxide, Risk assessment,
doi 10.20473/jkl.v14i1.2022.37-44	37-44	Manufacturing Coal-fired, Power
Sari Arlinda, Muchsin Riviwanto, Burhan Muslim, Awalia Gusti, Defriani Dwi Yanti		plant, Respiratory, Pulmonary functi status Coronavirus, Particulate size
		(PM2.5 and PM10), Air quality Covid19 Diarrhea Environment
Effectiveness of Wastewater Treatment Installation and Liquid Waste Quality in Dr.	EUS	factors, air germs, patient rooms,
Soetomo General Hospital, Surabaya	Concerne V	management strategy Hepatitis A, Personal Hygiene, Outbreak
	45-54	Hospital Indonesia, Feasibilit
doi 10.20473/jkl.v14i1.2022.45-54		Waste-toEnergy Plant, Sustainable Development Goals, Final Disposal
J'anatul Ulya Dewi, R Azizah, Zida Husnina, Arif Sumantri, Nurul Qomariah, Suhariono Suhariono, Siti N. A Jankarah, Mahd Lakif	ι.	Sites, NO2 level,
Jauharoh, Mohd Latif		Environmental Health Risk Assessment (EHRA), health
Ousliby of Handwashing in Informal Workows in Indonesia	(TT)	complaints, Toll collectors
Quality of Handwashing in Informal Workers in Indonesia	EII-	officer OD ODF ODF Village, non ODF Village, Behavior, Driving
	55-62	Factors Public baths, Water quality,
10.20473/jkl.v14i1.2022.55-62 Result Packmat Antonius Yudi Kristanto, Totih Patna Sondari		Health problems Sanitation, clean water, latrine, garbage, sewerage
🤔 Basuki Rachmat, Antonius Yudi Kristanto, Totih Ratna Sondari		Toddlers
Spread of Covid19: A Literature Review	ETE	CURRENT ISSUE
Spread of Covid15. A Elicidatie Review	63-70	ATOM 1.0
doi 10.20473/jkl.v14j1.2022.63-70		RSS 2.0 RSS 1.0
Devi Anggraini, Kusuma Secorpia Lestari		
Pevi Anggraini, Kusuma secorpia Lestan		
		28
Follow Our Social Media		
in 🔽 👩 F You Tube		





JKESLING by UNAIR is licensed under a Creative Commons Attribution-ShareAlike 4.0 International License.

Fakultas Kesehatan Masyarakat Universitas Airlangga

Kampus C Universitas Airlangga

Jl. Mulyorejo Kampus C Unair, Surabaya 60115, Indonesia.

E-mail: jurnal.keslingua@gmail.com / jkesling@fkm.unair.ac.id

Phone: +62 8967 5816 284

INDEX BY :



View More Indexing and Abstracting

00354475

View My Stats

54,888	369
2,107	296
968	200
9 547	193
441	184



Pusat Pengembangan Jurnal dan Publikasi Ilmiah Universitas Airlangga copyright@2017 Template PPJP1



UNIVERS AIRLANG


UNIVERSI AIRLANG

UNEVERS! AIRLANG

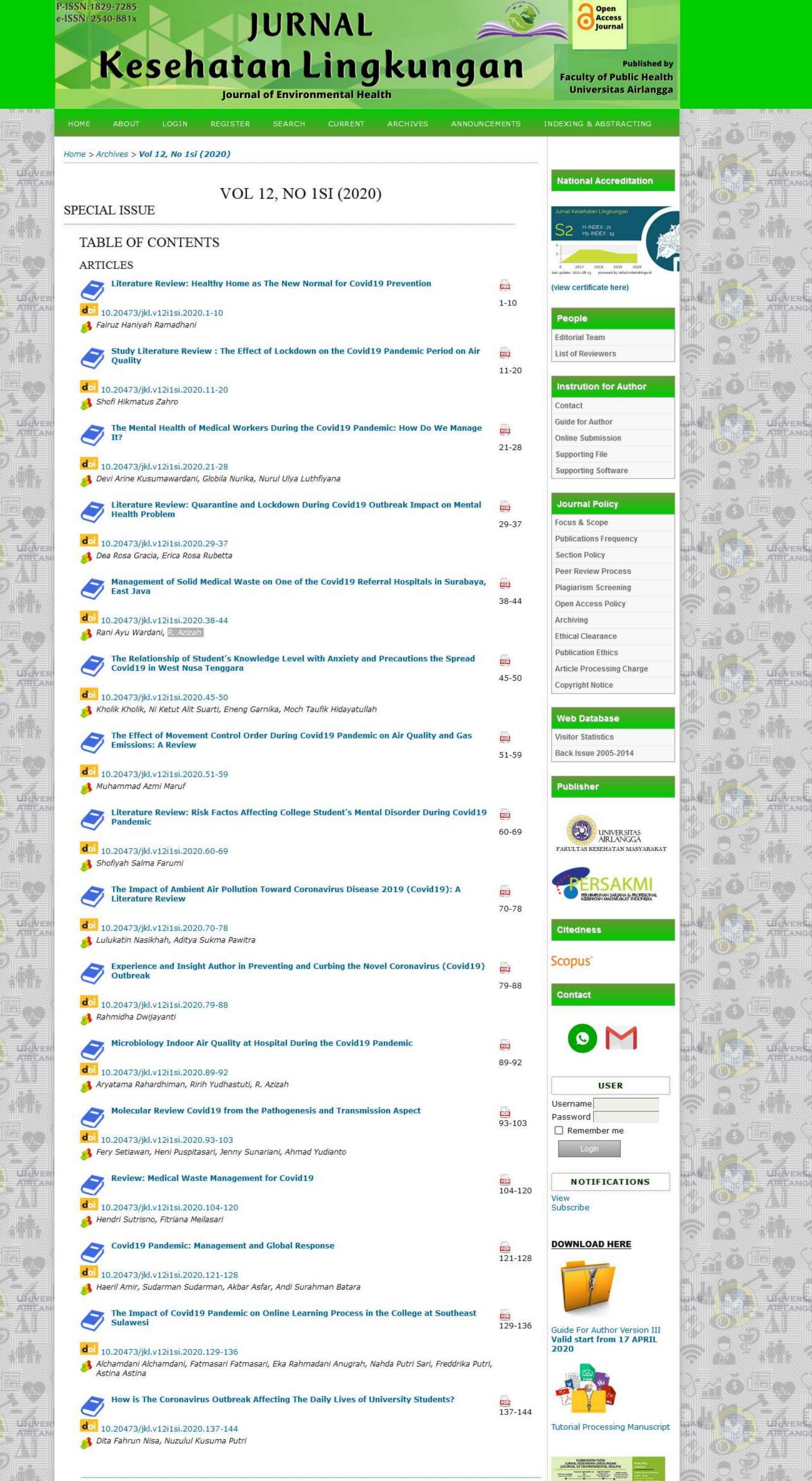
UNIVERSI AIRLANG

UNEVERS! AIRLANG

UNIVERS, AIRLANG







 10.20473/jkl.v12i1si.2020.51-59 Muhammad Azmi Maruf Literature Review: Risk Factos Affecting College Student's Mental Disorder During Covid19 Pandemic 10.20473/jkl.v12i1si.2020.60-69 Shofiyah Salma Farumi The Impact of Ambient Air Pollution Toward Coronavirus Disease 2019 (Covid19): A Literature Review 10.20473/jkl.v12i1si.2020.70-78 Lulukatin Nasikhah, Aditya Sukma Pawitra Experience and Insight Author in Preventing and Curbing the Novel Coronavirus (Covid19) Outbreak 10.20473/jkl.v12i1si.2020.79-88 Rahmidha Dwijayanti Microbiology Indoor Air Quality at Hospital During the Covid19 Pandemic 10.20473/jkl.v12i1si.2020.89-92 Aryatama Rahardhiman, Ririh Yudhastuti, R. Azizah Molecular Review Covid19 from the Pathogenesis and Transmission Aspect 10.20473/jkl.v12i1si.2020.93-103 Fery Setawan, Heni Puspitasari, Jenny Sunariani, Ahmad Yudianto Review: Medical Waste Management for Covid19 10.20473/jkl.v12i1si.2020.104-120 Hendri Sutrisno, Fitriana Meilasari Covid19 Pandemic: Management and Global Response 	60-69 60-79 70-78 79-88
 Pandemic 10.20473/jkl.v12i1si.2020.60-69 Shofiyah Salma Farumi The Impact of Ambient Air Pollution Toward Coronavirus Disease 2019 (Covid19): A Literature Review 10.20473/jkl.v12i1si.2020.70-78 Lulukatin Nasikhah, Aditya Sukma Pawitra Experience and Insight Author in Preventing and Curbing the Novel Coronavirus (Covid19) Outbreak 10.20473/jkl.v12i1si.2020.79-88 Rahmidha Dwijayanti Microbiology Indoor Air Quality at Hospital During the Covid19 Pandemic 10.20473/jkl.v12i1si.2020.89-92 Aryatama Rahardhiman, Ririh Yudhastuti, R. Azizah Molecular Review Covid19 from the Pathogenesis and Transmission Aspect 10.20473/jkl.v12i1si.2020.93-103 Fery Setiawan, Heni Puspitasari, Jenny Sunariani, Ahmad Yudianto Review: Medical Waste Management for Covid19 10.20473/jkl.v12i1si.2020.104-120 Hendri Sutrisno, Fitriana Mellasari 	60-69 70-78 79-88
 Pandemic 10.20473/jkl.v12i1si.2020.60-69 Shofiyah Salma Farumi The Impact of Ambient Air Pollution Toward Coronavirus Disease 2019 (Covid19): A Literature Review 10.20473/jkl.v12i1si.2020.70-78 Lulukatin Nasikhah, Aditya Sukma Pawitra Experience and Insight Author in Preventing and Curbing the Novel Coronavirus (Covid19) Outbreak 10.20473/jkl.v12i1si.2020.79-88 Rahmidha Dwijayanti Microbiology Indoor Air Quality at Hospital During the Covid19 Pandemic 10.20473/jkl.v12i1si.2020.89-92 Aryatama Rahardhiman, Ririh Yudhastuti, R. Azizah Molecular Review Covid19 from the Pathogenesis and Transmission Aspect 10.20473/jkl.v12i1si.2020.93-103 Fery Setiawan, Heni Puspitasari, Jenny Sunariani, Ahmad Yudianto Review: Medical Waste Management for Covid19 10.20473/jkl.v12i1si.2020.104-120 Hendri Sutrisno, Fitriana Mellasari 	60-69 70-78 79-88
 Shofiyah Salma Farumi The Impact of Ambient Air Pollution Toward Coronavirus Disease 2019 (Covid19): A Literature Review 10.20473/jkl.v12i1si.2020.70-78 Lulukatin Nasikhah, Aditya Sukma Pawitra Experience and Insight Author in Preventing and Curbing the Novel Coronavirus (Covid19) Outbreak 10.20473/jkl.v12i1si.2020.79-88 Rahmidha Dwijayanti Microbiology Indoor Air Quality at Hospital During the Covid19 Pandemic 10.20473/jkl.v12i1si.2020.89-92 Aryatama Rahardhiman, Ririh Yudhastuti, R. Azizah Molecular Review Covid19 from the Pathogenesis and Transmission Aspect 10.20473/jkl.v12i1si.2020.93-103 Fery Setiawan, Heni Puspitasari, Jenny Sunariani, Ahmad Yudianto Review: Medical Waste Management for Covid19 10.20473/jkl.v12i1si.2020.104-120 Hendri Sutrisno, Fitriana Meilasari 	70-78 79-88
The Impact of Ambient Air Pollution Toward Coronavirus Disease 2019 (Covid19): A Literature Review 10.20473/jkl.v12i1si.2020.70-78 Lulukatin Nasikhah, Aditya Sukma Pawitra Experience and Insight Author in Preventing and Curbing the Novel Coronavirus (Covid19) Outbreak 10.20473/jkl.v12i1si.2020.79-88 Rahmidha Dwijayanti Microbiology Indoor Air Quality at Hospital During the Covid19 Pandemic 10.20473/jkl.v12i1si.2020.89-92 Aryatama Rahardhiman, Ririh Yudhastuti, R. Azizah Molecular Review Covid19 from the Pathogenesis and Transmission Aspect 10.20473/jkl.v12i1si.2020.93-103 Fery Setiawan, Heni Puspitasari, Jenny Sunariani, Ahmad Yudianto Review: Medical Waste Management for Covid19 10.20473/jkl.v12i1si.2020.104-120 Hendri Sutrisno, Fitriana Meilasari	70-78 79-88
 Literature Review 10.20473/jkl.v12i1si.2020.70-78 Lulukatin Nasikhah, Aditya Sukma Pawitra Experience and Insight Author in Preventing and Curbing the Novel Coronavirus (Covid19) Outbreak 10.20473/jkl.v12i1si.2020.79-88 Rahmidha Dwijayanti Microbiology Indoor Air Quality at Hospital During the Covid19 Pandemic 10.20473/jkl.v12i1si.2020.89-92 Aryatama Rahardhiman, Ririh Yudhastuti, R. Azizah Molecular Review Covid19 from the Pathogenesis and Transmission Aspect 10.20473/jkl.v12i1si.2020.93-103 Fery Setiawan, Heni Puspitasari, Jenny Sunariani, Ahmad Yudianto Review: Medical Waste Management for Covid19 10.20473/jkl.v12i1si.2020.104-120 Hendri Sutrisno, Fitriana Meilasari 	70-78 79-88
 Lulukatin Nasikhah, Aditya Sukma Pawitra Experience and Insight Author in Preventing and Curbing the Novel Coronavirus (Covid19) Outbreak 10.20473/jkl.v12i1si.2020.79-88 Rahmidha Dwijayanti Microbiology Indoor Air Quality at Hospital During the Covid19 Pandemic 10.20473/jkl.v12i1si.2020.89-92 Aryatama Rahardhiman, Ririh Yudhastuti, R. Azizah Molecular Review Covid19 from the Pathogenesis and Transmission Aspect 10.20473/jkl.v12i1si.2020.93-103 Fery Setiawan, Heni Puspitasari, Jenny Sunariani, Ahmad Yudianto Review: Medical Waste Management for Covid19 10.20473/jkl.v12i1si.2020.104-120 Hendri Sutrisno, Fitriana Meilasari 	79-88
 Experience and Insight Author in Preventing and Curbing the Novel Coronavirus (Covid19) Outbreak 10.20473/jkl.v12i1si.2020.79-88 Rahmidha Dwijayanti Microbiology Indoor Air Quality at Hospital During the Covid19 Pandemic 10.20473/jkl.v12i1si.2020.89-92 Aryatama Rahardhiman, Ririh Yudhastuti, R. Azizah Molecular Review Covid19 from the Pathogenesis and Transmission Aspect 10.20473/jkl.v12i1si.2020.93-103 Fery Setiawan, Heni Puspitasari, Jenny Sunariani, Ahmad Yudianto Review: Medical Waste Management for Covid19 10.20473/jkl.v12i1si.2020.104-120 Hendri Sutrisno, Fitriana Meilasari 	79-88
 Outbreak 10.20473/jkl.v12i1si.2020.79-88 Rahmidha Dwijayanti Microbiology Indoor Air Quality at Hospital During the Covid19 Pandemic 10.20473/jkl.v12i1si.2020.89-92 Aryatama Rahardhiman, Ririh Yudhastuti, R. Azizah Molecular Review Covid19 from the Pathogenesis and Transmission Aspect 10.20473/jkl.v12i1si.2020.93-103 Fery Setiawan, Heni Puspitasari, Jenny Sunariani, Ahmad Yudianto Review: Medical Waste Management for Covid19 10.20473/jkl.v12i1si.2020.104-120 Hendri Sutrisno, Fitriana Meilasari 	79-88
 Rahmidha Dwijayanti Microbiology Indoor Air Quality at Hospital During the Covid19 Pandemic 10.20473/jkl.v12i1si.2020.89-92 Aryatama Rahardhiman, Ririh Yudhastuti, R. Azizah Molecular Review Covid19 from the Pathogenesis and Transmission Aspect 10.20473/jkl.v12i1si.2020.93-103 Fery Setiawan, Heni Puspitasari, Jenny Sunariani, Ahmad Yudianto Review: Medical Waste Management for Covid19 10.20473/jkl.v12i1si.2020.104-120 Hendri Sutrisno, Fitriana Meilasari 	(au)
 Rahmidha Dwijayanti Microbiology Indoor Air Quality at Hospital During the Covid19 Pandemic 10.20473/jkl.v12i1si.2020.89-92 Aryatama Rahardhiman, Ririh Yudhastuti, R. Azizah Molecular Review Covid19 from the Pathogenesis and Transmission Aspect 10.20473/jkl.v12i1si.2020.93-103 Fery Setiawan, Heni Puspitasari, Jenny Sunariani, Ahmad Yudianto Review: Medical Waste Management for Covid19 10.20473/jkl.v12i1si.2020.104-120 Hendri Sutrisno, Fitriana Meilasari 	1.2.2
 10.20473/jkl.v12i1si.2020.89-92 Aryatama Rahardhiman, Ririh Yudhastuti, R. Azizah Molecular Review Covid19 from the Pathogenesis and Transmission Aspect 10.20473/jkl.v12i1si.2020.93-103 Fery Setiawan, Heni Puspitasari, Jenny Sunariani, Ahmad Yudianto Review: Medical Waste Management for Covid19 10.20473/jkl.v12i1si.2020.104-120 Hendri Sutrisno, Fitriana Meilasari 	1.2.2
 Aryatama Rahardhiman, Ririh Yudhastuti, R. Azizah Molecular Review Covid19 from the Pathogenesis and Transmission Aspect 10.20473/jkl.v12i1si.2020.93-103 Fery Setiawan, Heni Puspitasari, Jenny Sunariani, Ahmad Yudianto Review: Medical Waste Management for Covid19 10.20473/jkl.v12i1si.2020.104-120 Hendri Sutrisno, Fitriana Meilasari 	89-92
 Aryatama Rahardhiman, Ririh Yudhastuti, R. Azizah Molecular Review Covid19 from the Pathogenesis and Transmission Aspect 10.20473/jkl.v12i1si.2020.93-103 Fery Setiawan, Heni Puspitasari, Jenny Sunariani, Ahmad Yudianto Review: Medical Waste Management for Covid19 10.20473/jkl.v12i1si.2020.104-120 Hendri Sutrisno, Fitriana Meilasari 	
 10.20473/jkl.v12i1si.2020.93-103 Fery Setiawan, Heni Puspitasari, Jenny Sunariani, Ahmad Yudianto Review: Medical Waste Management for Covid19 10.20473/jkl.v12i1si.2020.104-120 Hendri Sutrisno, Fitriana Meilasari 	
 Fery Setiawan, Heni Puspitasari, Jenny Sunariani, Ahmad Yudianto Review: Medical Waste Management for Covid19 10.20473/jkl.v12i1si.2020.104-120 Hendri Sutrisno, Fitriana Meilasari 	93-103
Review: Medical Waste Management for Covid19	
10.20473/jkl.v12i1si.2020.104-120 Hendri Sutrisno, Fitriana Meilasari	
3 Hendri Sutrisno, Fitriana Meilasari	<u>104-120</u>
Covid19 Pandemic: Management and Global Response	
	<u></u> 121-128
10.20473/jkl.v12i1si.2020.121-128 A Haeril Amir, Sudarman Sudarman, Akbar Asfar, Andi Surahman Batara	
The Impact of Covid19 Pandemic on Online Learning Process in the College at Southeast Sulawesi	💼 129-136
10.20473/jkl.v12i1si.2020.129-136	
Alchamdani Alchamdani, Fatmasari Fatmasari, Eka Rahmadani Anugrah, Nahda Putri Sari, Freddrika Putri, Astina Astina	ć
How is The Coronavirus Outbreak Affecting The Daily Lives of University Students?	
doi 10.20473/jkl.v12i1si.2020.137-144	137-144
🥕 Dita Fahrun Nisa, Nuzulul Kusuma Putri	<u></u>



Follow (Our Social	Media
----------	------------	-------





JKESLING by UNAIR is licensed under a Creative Commons Attribution-ShareAlike 4.0 International License.

Fakultas Kesehatan Masyarakat Universitas Airlangga Kampus C Universitas Airlangga Jl. Mulyorejo Kampus C Unair, Surabaya 60115, Indonesia. E-mail: jurnal.keslingua@gmail.com / jkesling@fkm.unair.ac.id Phone: +62 8967 5816 284

INDEX BY :



View More Indexing and Abstracting

00354480

View My Stats Visitors 54,888 😹 369 296 2,107 200 968 193 547 184 441 FLAG counter

Virginity of the second sec	
JOURNAL CONTENT	AI
Search	00 94/100
Search Scope	
All 🗸	
Search	02.0E
Browse	
By Issue	E AND THE OWNER
By Author	WAS IN IN IN
By Title	AL AL
Other Journals	00 94/4/1
	194/19/1 ES
INFORMATION	
For Readers	
For Authors	
For Librarians	
KEYWORDS	
3M Awareness, Covid19 Prevention,	All All
Rural and Urban Air Lead Level, Blood Lead Levels, Land Transport Manufacturing, Blood Pressure,	\$ 951
Painters Air quality Basic sanitation, Diarrhea, Toddlers CBTS Carbon	
Diarrhea, Toddlers CBTS Carbon monoxide, Risk assessment,	
Manufacturing Coal-fired, Power	
plant, Respiratory, Pulmonary function status Coronavirus, Particulate size	
(PM2.5 and PM10), Air quality	
Covid19 Diarrhea Environmental	
factors, air germs, patient rooms, management strategy Hepatitis A,	1000
Personal Hygiene, Outbreak	
Hospital Indonesia, Feasibility,	
Waste-toEnergy Plant, Sustainable Development Goals, Final Disposal	
Sites, NO2 level,	
Environmental Health Risk	Cast 19119211.18
Assessment (EHRA), health	
complaints, Toll collectors	
Officer OD ODF ODF Village, non ODF Village, Behavior, Driving	
Factors Public baths, Water quality,	
Health problems Sanitation, clean	
water, latrine, garbage, sewerage	

5:HG

UNIVE AIRLAN

CURRENT ISSUE



Toddlers





Pusat Pengembangan Jurnal dan Publikasi Ilmiah Universitas Airlangga copyright@2017 Template PPJPI



UNIVER

AIRLAN

UNIVER

AIRLAN

ES.2020.25.5.200131e

Chaudhry R, Dranitsaris G, Mubashir T, BartoszkoJ, Riazi S. A Country Level Analysis Measuring the Impact of Government Actions, Country Preparedness and Socioeconomic Factors On

Covid19 Mortality and Related Health Outcomes. E Clinical Medicine. 2020;25(7):1-8. https://doi.org/10.1016 /j.eclinm.2020.100464

Nghiem LD, Morgan B, Donner E, Short MD. The Covid19 Pandemic: Considerations for the Waste and Wastewater Services Sector, Case Studies in Chemical and Environmental Engineering, 2020;20(4):1-13. https://doi.org/10.1016/j.

cscee.2020.100006

Qu G, Li X, Hu L, Jiang G. An Imperative Need for Research on the Role of Environmental Factors in Transmission of Novel Coronavirus (Covid19). Environmental Science and Technology. 2020;54(7):3730-3732. https://doi.org/10.1021/ acs.est.0c01102

Kampf G, Todt D, Pfaender S, Steinmann E. Persistence of Coronaviruses On Inanimate Surfaces and Their Inactivation With Biocidal Agents. Journal of Hospital Infection. 2020;104(3):246-251. https://doi.org/10.1016 /j.jhin.2020.01.022

Center for Disease Control and Prevention, Coronavirus Disease 2019 (Covid19) Cases in the U.S. Atlanta: Center for Disease Control and Prevention; 2020 https://www.cdc.gov/coronavirus/2019-ncov/cases-updates /cases-inus.html

Task Force for the Acceleration of Coronavirus Handling. Distribution Map. Jakarta: Task Force for the Acceleration of Coronavirus Handling; 2020. https://covid19.go.id/Peta-Sebaran

Ministry of Health Republic Indonesia. Regulation of Ministry of Health Republic Indonesia. No.3/ MENKES/2020 about Hospital Classification and Licensing. Jakarta: Ministry of Health Republic Indonesia; 2020

Yu H, Sun X, Solvang WD, Zhao X. Reverse Logistics Network Design for Effective Management of Medical Waste in Epidemic Outbreaks : Insights from the Coronavirus Disease 2019 (Covid19) Outbreak in Wuhan (China). International

Journal of Environmental Research and Public Health. 2020;17(3):2-15. https://doi.org/10.3390 /ijerph17051770

Saadat S, Rawtani D, Hussain CM. Environmental Perspective of Covid19. Science of the Total Environment. 2020;728(2):1-6. https://doi.org/10.1016/j.scitotenv.2020.138870

Ed O, Ym A. Covid19 and Challenges of Management of Infectious Medical Waste in Nigeria: A Case of Taraba State. International Journal ofWaste Resources. 2020;10(3):1–5. https://doi.org/10.35248 /2252-5211.20.10.381

Mayer F, Bhandari R, Gäth S. Critical Review On Life Cycle Assessment of Conventional and Innovative Waste to Energy Technologies. Science of the Total Environment. 2019;672(4):708-721. https://doi.org/10.1016 /j.scitotenv.2019.03.449

Rahman MM, Bodrud-Doza M, Griffiths MD, Mamun MA. Biomedical Waste Amid Covid19: Perspectives from Bangladesh. The Lancet Global. 2020;8(10):e1262. http://dx.doi.org/10.1016/S2214-109X(20)30349-1

Peng J, Wu X, Wang R, Li C, Zhang Q, Wei D. Medical Waste Management Practice During the 2019-2020 Novel Coronavirus Pandemic: Experience In A General Hospital. American Journal

of Infection Control. 2020;48(8):918-921. https://doi.org/10.1016/j.ajic.2020.05.035

Roberts KP, Stringfellow A, Williams I. Rubbish is Piling Up and Recycling has Stalled – Waste Systems Must Adapt. The Conversation. 2020;1.https://theconversation.com/rubbish

Ali M, Wang W, Chaudhry N, Geng Y. Hospital Waste Management In Developing Countries : A Mini Review. Waste Management & Research. 2017;6(1):1-12. https://doi.org/10.1177/0734242X17691344

Ministry of Environment and Forestry of Republic

Indonesia. Regulation of Ministry of Environment and Forestry Republic Indonesia No. 56/MENLHK/2015 about Procedures for Technical Requirements for Management of Hazardous and

Toxic Waste from Health Service Facilities. Jakarta: Ministry of Environment and Forestry Republic Indonesia; 2015

Bhave PP, Kulkarni BN. Effect Of Active And Passive Aeration On Composting of Household Biodegradable Wastes: A Decentralized Approach. International Journal of Recycling of Organic Waste in Agriculture. 2019;8(3):335-344. https://doi.org/10.1007/s40093-019-00306-7

Mengistu T, Gebrekidan H, Kibret K, Woldetsadik K, Shimelis B, Yadav H. Comparative Effectiveness of Different Composting Methods On the Stabilization, Maturation and Sanitization of Municipal Organic Solid Wastes and Dried Faecal Sludge Mixtures. Environ Syst Res. 2018;6(5):1-16. https://doi.org/10.1186 /s40068-017-0079-4research

Desai SN, Shah MA. Decentralized Solid Waste Management in Urban Areas: A Review. Int J Curr Eng Technol. 2018;8(10):21-23. https://doi.org/10.14741/ijcet.v8i01.108820

Back Issue 2005-2014	
	(이희) '맛 이 1
Publisher	LAS UNIVERS
	AIRLANG
UNIVERSITAS AIRLANGGA	
FAKULTAS KESEHATAN MASYARAKAT	R in the
PERSAKMI	Desiz in Times (
PER HAMPINAN SARJANA & PROFESIONAL KESEHATAN MASTA/CAKAT INDONESIA	
Citedness	uns Univers
Citeuress	AIRCANG
Scopus'	
Contact	
0 M	
	UNIVERS
USER	O SZAL (
Username	8 2 Y
Password Barren	No. of the second
Remember me Login	
	DJAMAS - AL
NOTIFICATIONS	AIRLANG
View Subscribe	OP SOAL O
	C L CAR
DOWNLOAD HERE	
T	영계에 뒷맞았다
	LIAS UNIVERS
	AIRLANG
Guide For Author Version III Valid start from 17 APRIL	
2020	S in the
Tutorial Processing Manuscript	UNIVERS
	80 @ 21 I
SUBJICTION FLOW JARNA USCIANZAN (BOODANGAN (DURNAL OF ENVIRONMENTAL HELETH) Memory and an	
All designed and the second se	Chio Engle
AUTO A Second and	
JOURNAL CONTENT	unas UNIVERSI Isa AirLango
Search	O SAL (
Search Scope	C L L
All	
Search	(이희) '맛 (이)
Browse By Issue	uns Unvers
By Author By Title Other Journals	AIRLANG
INFORMATION	S in Tille
For Readers For Authors For Librarians	Desi à Care (
ABOUT THE AUTHORS	
<i>Rani Ayu Wardani</i> Department of Environmental	80 O 2 AI 8
Health, Faculty of Public Health, Universitas Airlangga,	
Surabaya 60115, Indonesia	
R. Azizah Department of Environmental	
Health, Faculty of Public Health, Universitas Airlangga, Surabaya 60115, Indonesia	
Sulabaya 00113, Indonesia	UNIVERSI ISA AIRLANG
ARTICLE TOOLS	CO 😌 🚓 Al 🔅
Print this article	8 2 4 A
Indexing metadata How to cite item	
Supplementary files	
Finding References	Las Universi
Review policy	AIRLANG
Email the author (Login required)	
Save To Mendeley	R 44 1
KEYWORDS	Dent in 197 and 1
3M Awareness, Covid19 Prevention, Rural and Urban Air Lead Level, Blood	
Lead Levels, Land Transport Manufacturing, Blood Pressure, Painters Air quality Basic sanitation,	uns
Diarrhea, Toddlers CBTS Carbon monoxide, Risk assessment, Manufacturing Coal-fired, Power	AIRLANICO



Klemeš JJ, Fan Y Van, Tan RR, Jiang P. Minimising the Present and Future Plastic Waste, Energy and Environmental Footprints Related to Covid19. Renew Sustain Energy Rev. 2020;127(2):1–7.https://doi.org /10.1016/j.rser.2020.109883

Ministry of Health Republic Indonesia. Health Care Facilities Medical Waste Management Policy During the Covid19 Pandemic. Jakarta: Ministry of Healt Republic Indonesia; 2020.

Ministry of Health Republic Indonesia. Guidelines for Waste Management for Referral Hospitals, Emergency Hospitals and Health Care Facilities Handling Covid19 Patients. Jakarta: Ministry of Health Republic Indonesia; 2020. https://kesmas.kemkes.go.id

Awodele O, Adewoye AA, Oparah AC. Assessment of Medical Waste Management In Seven Hospitals In Lagos, Nigeria. BMC Public Health. 2016;16(269):1–11. http://dx.doi.org/10.1186/

s12889-016-2916-1

World Health Organization. Safe Management Of Wastes from Health-Care Activities: A Summary. Genava: World Health Organization; 2017. https://apps.who.int/iris/bitstream/handle

World Health Organization. Water, Sanitation, Hygiene, and Waste Management for SARSCoV-2, the Virus that Causes Covid19. Geneva: World Health Organization;2020 https://www.who.int/

Kalogiannidou K, Nikolakopoulou E, Komilis D. Generation and Composition of Waste from Medical Histopathology Laboratories. Waste Manag. 2018;79(6):435–442. https://doi.org/10.1016 /j.wasman.2018.08.012

Rhee SW. Management of Used Personal Protective Equipment and Wastes Related to Covid19 In South Korea. Waste Manag Res. 2020;38(8):820-824. https://doi.org/10.1177/0734242X20933

Ministry of Health Republic Indonesia. Regulation of Ministry of Health Republic Indonesia. No. 27/ MENKES/2017 about Guidelines for Infection Prevention and Control in Health Care Facilities. Jakarta: Ministry of Health Republic Indonesia; 2017

Maulana M, Kusnanto H, Suwarni A, Medical Solid Waste Treatment, Hazardous and Toxic Waste Treatment in Yogyakarta City Private Hospital. In: The 5th Urecol Proceeding. 2017. p. 184–190. http://lpp.uad.ac.id/wpcontent/uploads/2017/05/24.-muchsin-184-190.pdf

Wang J, Shen J, Ye D, Yan X, Zhang Y, Yang W, et al. Disinfection Technology of Hospital Wastes and Wastewater: Suggestions for Disinfection Strategy During Coronavirus Disease 2019 (Covid19) Pandemic In China, Environ Pollut, 2020;262(4):1-26, https://doi.org/10.1016/j.envpol.2020.114665

Cheng C, Thompson RG. Application of Boolean Logic and GIS for Determining Suitable Locations for Temporary Disaster Waste Management Sites. Int J Disaster Risk Reduct. 2016;20(10):78-92.http://dx.doi.org/10.1016 /j.ijdrr.2016.10.011

Kristanto GA, Koven W. Estimating Greenhouse Gas Emissions from Municipal Solid Waste Management In Depok, Indonesia. City Environ Interact. 2019;4(2):1-8. https://doi.org/10.1016/j.cacint.2020.100027

Kumar A, Samadder SR. A Review On Technological Options of Waste to Energy for Effective Management of Municipal Solid Waste. Waste Manag. 2017;69(8):407-422. https://doi.org/10.1016/j.wasman.2017.08.046

Ghodrat M, Rashidi M, Samali B. Life Cycle Assessments of Incineration Treatment for Sharp Medical Waste. Miner Met Mater Ser. 2017;14(2):131-143. https://doi.org/10.1007/978-

-319-52192-3_14

Zhang F, Cao C, Li C, Liu Y, Huisingh D. A Systematic Review of Recent Developments In Disaster Waste Management. J Clean Prod. 2019;235(6):822-840.

https://doi.org/10.1016/j.jclepro.2019.06.229

Yadav P, Samadder SR. A Critical Review of the Life Cycle Assessment Studies On Solid Waste Management In Asian Countries. J Clean Prod. 2018;185(2):492-515. https://doi.org/10.1016/j.jclepro.2018.02.298

Windfeld ES, Brooks MSL. Medical Waste Management - A review. J Environ Manage. 2015;163(8):98–108. http://dx.doi.org/10.1016/j.jenvman.2015.08.013

Kulkarni BN. Environmental Sustainability Assessment of Land Disposal of Municipal Solid Waste Generated In Indian Cities – A Review.Environ Dev. 2020;33(12):1-13.

REFBACKS

There are currently no refbacks.

🚺 SHARE 🛛 📲 🎡 🔣 ...

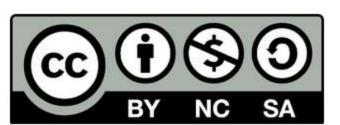
Copyright (c) 2020 JURNAL KESEHATAN LINGKUNGAN

 $\mathbf{0}$ CC) BY NO SA

This work is licensed under a Creative Commons Attribution-NonCommercial-ShareAlike 4.0 International License.

Follow Our Social Media





JKESLING by UNAIR is licensed under a Creative Commons Attribution-ShareAlike 4.0 International License. Fakultas Kesehatan Masyarakat Universitas Airlangga Kampus C Universitas Airlangga Jl. Mulyorejo Kampus C Unair, Surabaya 60115, Indonesia. E-mail: jurnal.keslingua@gmail.com / jkesling@fkm.unair.ac.id Phone: +62 8967 5816 284 **INDEX BY :**

DOAJ DIRECT OPEN A JOURN	als ORY OF Sinta Google Scrossref
R GARUDA	BASE SWorldCat Status Can a Constant and the constant and
	- inari Dimensions

View More Indexing and Abstracting

00354481

View My Stats

Visitors	
54,888	369
2,107	296
968	200
547	193
441	184
JTT FL	AG recumient

management strategy Hepatitis A Personal Hygiene, Outbreak

(PM2.5 and PM10), Air quality Covid19 Diarrhea Environmental

plant, Respiratory, Pulmonary function status Coronavirus, Particulate size

Hospital Indonesia, Feasibility, Waste-toEnergy Plant, Sustainable Development Goals, Final Disposal Sites. NO2 level, Environmental Health Risk Assessment (EHRA), health complaints, Toll collectors officer OD ODF ODF Village, non ODF Village, Behavior, Driving Factors Public baths, Water quality, Health problems Sanitation, clean water, latrine, garbage, sewerage Toddlers





Jurnal Kesehatan Lingkungan

Vol. 12 No. 1 Special Issue DOI: 10.20473/jkl.v12i1si.2020.38-44 ISSN: 1829 - 7285 E-ISSN: 2040 - 881X

ORIGINAL RESEARCH

SPECIAL ISSUE

MANAGEMENT OF SOLID MEDICAL WASTE ON ONE OF THE COVID19 REFERRAL HOSPITALS IN SURABAYA, EAST JAVA

Rani Ayu Wardani¹, R. Azizah^{2*}

Abstract

^{1,2}Department of Environmental Health, Faculty of Public Health, Universitas Airlangga, Surabaya 60115, Indonesia

Corresponding Author*:

azizah@fkm.unair.ac.id

Article Info

Submitted	: 25 July 2020
In reviewed	: 6 September 2020
Accepted	: 22 September 2020
Available Online	: 30 September 2020

Keywords : Covid19, Covid19 referral hospitals; solid medical waste, Infectious solid medical waste

Published by Fakultas Kesehatan Masyarakat Universitas Airlangga

Introduction: The Covid19 virus has an outer lipid sheath that is not tolerant towards disinfectants, but this virus can quickly infect humans with a fairly high mortality rate. The increasing Covid19 patients directly proportional the amount of solid medical waste production in hospitals. This study aims to identify the health protocol in solid medical waste management in one of the Covid19 patient referral hospitals in Surabaya, East Java. Method: We used descriptive observational research with secondary data for the data compiling method. The obtained data were then compared with the 2020 Guidebook on Waste Management in Referral Hospitals, Emergency Hospitals, and Public Health Centers that Handles Covid19 Patients, issued by the Ministry of Health of the Republic of Indonesia. Result and Discussion: Research results showed that the management of all solid medical waste yielded from the Covid19 Special Isolation Room is directly infectious, went through the incineration process using an incinerator with the primary burner set at 800°C and the secondary burner set at minus 1.000°C. The usage of Personal Protective Equipment (PPE) by medical waste trolley carriers was inappropriate. The officers only used surgical masks, head caps, gloves, shirt, and work shoes, without using any apron. Conclusion: Health protocol for medical waste management in one of the Covid19 patient referral hospitals in Surabaya, East Java has been implemented, but the usage of PPE by medical waste trolley carriers was still inappropriate.

Open Access

INTRODUCTION

Covid19 is a respiratory infection caused by SARS-CoV-2 or the Covid19 virus (1). The Covid19 virus became widespread globally in early 2020, to the extent that the WHO declared it as a Public Health Emergency of International Concern (PHEIC). This is a virus capable of infecting humans very rapidly with a fairly high mortality rate (2).

As many as 65 countries contracted the coronavirus. Around 93% of the total global population stood still as many countries implemented movement restrictions and guarantines at home (3) such as physical distancing, implementing online mechanisms for schools and workplaces, and the implementation of Large-Scale Social Distancing (LSSD) in many regions in Indonesia). These policies were made as an effort to terminate the chain of the Covid19 transmission. Fomites as the main medium in the spread of viruses that were transmitted to humans during an outbreak (4). Transmission occurred through physical contact on an infected surface (skin-toskin, touch of an infected inanimate object) which was then made to touch the mouth, nose, or eyes (5). The world had adapt to behavioral and social changes in facing the risks of Covid19. This pandemic is different from any previous pandemics in history. Covid19 presents a global crisis. The effects of Covid19 have brought several industries to the brink of collapse(6). From a total of 12.166.688 cases, the highest amount of positive cases, as of July 9th 2020, is in the USA with 3,158,932 cases (7). Indonesia also suffers a fairly high amount of cases with 68.709 cases per July 9th 2020. The highest contributor to positive cases is the East Java region, particularly Surabaya (8).

As a health services facility, hospitals provide comprehensive, curative, and preventive health services to the public and they are expected to be able to treat Covid19 patients (9). One of the Covid19 referral hospitals in Surabaya, East Java, is a hospital with classification a that has a bed capacity of over 2,050 beds. Operating hospital activities can bring about both positive and negative effects. The positive effect is the restoration of public health, particularly Covid19 patients. Whereas the negative effect is the environmental issue with the arising general waste, medical waste, liquid waste, and the decline of air quality in the hospital environment (10). The surgical mask could only be worn in one day. The Covid19 outbreak had led to the use of one or more masks every day, disposable gloves (11).

The high number of contaminated Personal Protective Equipment (PPE) from treating Covid19 patients will end up as waste, and if not properly managed, they can potentially threaten the surrounding health and environment (6,12). Effective measures for waste treatment were becoming increasingly irreplaceable(13).

The increase of Covid19 positive patients being treated in hospitals is directly proportional to the increase in waste volume, particularly medical waste. An average of 206 tons of medical waste was produced due to Covid19 per day in Dhaka (14). All types of outcomes from patient care activities that are potentially contaminated by substances that are infectious or in contact with patients and/or health workers who treat Covid19 patients are classified as medical waste (15). Medical waste can include used facemasks, used gloves, used bandages, used syringes, used infusion set, used PPEs, and other items that derive from patient care activities in the Emergency Department (ED), special isolation room (SIR), Intensive Care Unit (ICU), treatment room, and other service rooms (16).

Patient care or any other health services activities can yield various dangerous waste (17). Hospitals, as a health services facility, are required to manage solid medical waste, from waste reduction, solid medical waste sorting, solid medical waste storage, solid medical waste transport, solid medical waste processing, solid medical waste burial, to solid medical waste landfill (18).

This study aims to identify the health protocol in solid medical waste management in a Covid19 referral hospital in Surabaya, East Java, and assess its appropriateness in accordance with the guidebook issued by the Ministry of Health of the Republic of Indonesia.

METHOD

We used descriptive observational research as the researcher did not intervene in any way with the research variable. The researcher only provided the obtained description of the phenomenon. This research took the form of a survey, which is a research activity conducted by collecting and compiling data.

This research was conducted in one of the hospitals that had been assigned by the Ministry of Health of the Republic of Indonesia as a Covid19 referral hospital tasked in handling the Covid19 virus. The hospital was located in Surabaya, East Java. The research was conducted from April to June 2020.

The reference used in this research is the guidebook titled Waste Management in Referral Hospitals, Emergency Hospitals, and Public Health Centers that Handles Covid19 Patients, issued by the Ministry of Health of the Republic of Indonesia.

RESULT

Surabaya is a city located in East Java, Indonesia. Since March 26, 2020 until today, on June 10, confirmed positive cases of Covid19 have increased. Record of an increase in solid medical waste is also increased at this referral hospital for Covid19.

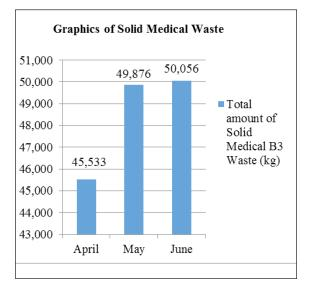


Figure 1. Amount of Solid Medical Waste from April to June 2020

The referral hospital for handling the emerging Covid19 infectious disease has a prominent task, one of which is to increase the capacity of the resources needed in the management of suspected cases that have the potential for an extraordinary impact of emerging Covid19 infectious disease (9). The potential impact due to the outbreaks of emerging Covid19 infectious diseases put additional work to the health workers aligned with solid medical waste generated from the care of Covid19 patients. There is no exception for one of these Covid19 referral hospitals. It is known that Solid Medical waste in the referral hospital has significant increases in April - June 2020.

Solid Medical Waste Sorting and Packing

Sorting and packing process of solid medical waste at the Covid19 referral hospital are implemented by distinguishing solid medical waste that is being placed into a container or bin coated with a yellow plastic bag with the symbol "biohazard" and later on by making sure that the container was tightly bound. These solid medical wastes contain residual goods or leftover materials, from activities, that are contaminated by infectious substances or exposed with patients' direct contact and/or officers at this referral hospital during the handling process of Covid19 patients. The medical waste produced was divided into two types, there are soft medical waste which later will be disposed into a yellow plastic bag in

a yellow thrash can and sharp medical waste using a yellow plastic bag in yellow thrash can. In the sorting and packing stages there are keeping, labeling, cleaning, and process collecting. Keeping, that is to say the activities of storing solid medical waste into a container according to its type, binding the plastic bag and lining the container, if the solid medical waste is full then a replacement with a new plastic bag should be conducted. The next procedure is labeling, which is to say the activity of lining the container with the appropriate plastic bag. There are two sizes of plastic bag being used, small size of 60 cm x 60 cm and a large size of 75 cm x 100 cm. The next procedure is cleaning the solid medical waste container after it is emptied and accommodating the generated solid medical waste in a bound yellow plastic bag, from a small size solid medical waste container into a larger container.

Solid Medical Waste Transport

The solid medical waste transport process carried out using a special yellow trolley with a tight yellow cover. There ware sign "infectious waste" written on the trolley. The volume of solid medical waste stored in the container or collecting bag is more than $\frac{3}{4}$ of the container volume. In the carrying process, officers disinfect the materials with disinfectant liquid using H₂O₂ 0.5 % before it is delivered to the incineration site. When conducting their duties, officers who carry solid medical waste have to wear long work clothes, work shoes, PPE consisting of surgical masks, head caps, and gloves. This carrying process is conducted 4 times a day, specifically at 05.00 A.M, 09.00 A.M, 01.00 P.M, and 04.00 P.M. Spraying of disinfectants were also conducted when the container or bin has been used, using H₂O₂ 0.5%.

Solid Medical Waste Storage

The process is carried out using a special yellow trolley with a tight yellow cover. There were signs "infectious waste" written on the trolly. The volume of solid medical waste stored in the container or collecting bag was more than $\frac{3}{4}$ of the container volume. In the carrying process, officers disinfect the materials with disinfectant liquid using H_2O_2 0.5 % before it is delivered to the incineration site. When conducting their duties, officers who carry solid medical waste have to wear long work clothes, work shoes, PPE consisting of surgical masks, head caps, and gloves. This carrying process conducted 4 times a day, specifically at 05.00 A.M, 09.00 A.M, 01.00 P.M, and 04.00 P.M. Spraying of disinfectants also conducted when the container or bin has been used, using H_2O_2 0.5%.

The storage duration of solid medical waste from the Covid19 referral hospital was no more than 24 hours or 2 days. The solid medical waste were taken from postservice activities leftover items in the Emergency Room, Covid19 special isolation room, Intensive Care Unit (ICU), treatment rooms, and other service rooms such as PPE that was to say hazmat, apron, surgical masks and N95, handscones, bandages, ampoules, needles, and the others that were relatively large so that there was no accumulation of solid medical waste expected. Officers were also conduct a disinfection process with disinfectant hydrogen peroxide (H₂O₂) with a percentage of 0.5% in the whole landfill area.

Solid Medical Waste Processing and Elimination

The handling of solid medical waste was carried out by using an incineration. The minimum temperature of this incinerator primary burner is 800 °C and the secondary burner is min 1000°C. The Covid19 referral hospital has 4 incinerators.

Table 1. Incinerator Data of Surabaya Referral Covid19Hospital

Coordinator Points	Brand	Capacity	Chimney Height
07°16'07.0"LS 112°45'32.7"BT (licensed incinerator)	CMC SLI-02	2m ³	14m/40 cm
07°16'04.71''LS 112°45'35.81'' BT (licensed incinerator)	Hoval	1m ³	10,8m/40cm
07°16'04.85"LS 112°45'35.85" BT (licensed incinerator)	СМС	2m ³	9m/40cm
07°16'07.0"LS 112°45'32.43" BT (licensed incinerator)	CMC SLI-03	3m ³	14m/40cm

The results of combustion in the form of ash or residue are placed into a drum with capacity of 200 liters and later on being carried out in the process of solidification using cement as a lid. Ash or residuecontaining-drums are sent to the 3rd party who already has the legality of the Republic of Indonesia Ministry of Environment and Forestry for ash incinerator waste management.

DISCUSSION

An Increased amount of solid medical waste has occured occurred in Wuhan, China. on March 1, solid medical waste went up to 247 tons per day, which was initially only 40 tons per day, this indication of increase reached 6 times of the total amount of the preceding calculations (15). The same thing happened in the cities of Manila, Hanoi, Kuala Lumpur, and Bangkok which undergo increases of the waste volume from 154 to 280 tons per day (16). In many developing countries solid waste is still disposed in the open environment without concerning waste management process. it has the potential as a place of livelihood such as a scavenger. A waste needed special attention which was prioritized by immediate action from the authorities, as it had been identified as one of the three main sources of environmental degradation in Asian countries by the World Bank (19). Solid waste management that was decentralized in a system area and formed as an effort to provide a livable and hygienic environment (20). Strong waste management had developed into one of the main problems in the journey of environmental health. The factors of human civilization advancement and the rate of population growth had made the sources of waste varied and the resulted waste were more complex (21) became a threat and a prolonged environmental safety concern about the dangers of public health due to the environment being infected every day (14).

During the outbreak, an increase in the amount of solid medical waste was generated, including masks, gloves, protective equipment and others that have become infected. The hard surface and plastic SARS-CoV-2 virus could live for several days. Re-criticization was needed to be done to protect cleaner officers from being exposed to potentially contaminated waste. Given the potential role of the environment in the spread of SARS-CoV-2 (14) . Recent reports had been obtained if Covid19 could be transmitted through the air because of this, health workers are required to wear surgical masks in the hospital environment (22). Indonesia also undergoes and increase in the volume of solid medical waste, unfortunately, the availability of health facilities that supports the management process of solid medical waste were still limited. Indonesia only has 20 of Covid19 referral hospitals that provide licensed incinerators out of 132 hospitals. According to the data, out of 2,889 regular hospitals, there are only 112 hospitals with licensed incinerators (23). Some steps of Covid19 solid medical waste management were in forms of sorting/packing, storing, carrying, and processing (24-25).

Solid medical waste is a solid waste consisting of infectious waste, pathological waste, sharps waste, pharmaceutical waste, cytotoxic waste, chemical waste, radioactive waste, pressure container waste, and waste with a high heavy metal content. Infectious solid medical waste itself is a waste that is suspected of containing pathogens such as bacteria, viruses, parasites, or fungus in sufficient concentration or quantity to cause disease transmission to humans (26).

Solid Medical Waste Sorting And Packing

The medical waste sorting process is an important point to reduce the volume of hazardous and infectious waste. This sorting is carried out by fully utilizing the container's label/tag to support the effective sorting process. Covid19 referral hospital has been conducted sorting and packing by the guidelines of the Republic of Indonesia Ministry of Health, solid medical waste in the form of liquid is disposed of in the wastewater channel which is directly connected to the Waste Water Treatment Plant (18,24,27). The solid medical waste container has a "biohazard" symbol in the same plastic coated in yellow (27). Solid medical waste was separated and placed in a container according to the color and characteristics that had been determined, this depends on the composition and appropriate treatment such as incineration (28). The addition of several medical waste containers as an effort to prevent the transmission of Covid19 had also been carried out considering the amount of waste that had been increased from April to June 2020. When medical waste related to Covid19 increased, consequently the supply and demand for containers for medical waste were used and needed to be increased so that storage and later transportation could be balanced (29). The disinfection process uses disinfectants to disinfect solid medical waste. The disinfectant used is H₂O₂ 0.5 % by accordance with regulations issued by the Ministry of Health (30).

Solid Medical Waste Storage

Storage process of solid medical waste is already appropriate, that is, it must be done no more than 2x24 hours to the TPS (15). The need for proper planning in the management of solid medical waste because solid medical waste cannot be left full, if container reached its ³/₄ then the container must be packed in tightly bound and must be transported immediately (24-25,31). In addition, potential hazards can also impact human health (32).

Determination of landfill location was an important consideration of the impact on groundwater because it would had been caused the formation of leachate (33)

Solid Medical Waste Transport

Acceleration of medical waste was carried out from the source to the temporary waste processing facility (34). The process of carrying hazardous solid medical waste is carried out using a special infectious waste with a tight cover, so that it is expected to prevent transmission of Covid19 (24). Routes in transportation have been adjusted with the hours outside the busy schedule of visitors so as to avoid crowds of visitors (15). The carrying process of solid medical solid medical waste by officers is carried out by using proper PPE, officers are not allowed to only use surgical masks, gloves, and head caps. The complete use of PPE, that is to say hazmat clothing, goggles, hair caps, surgical masks, gloves, and safety boots is a recommendation given by the Indonesian Ministry of Health (17). Concerning WHO's recommendations namely aprons, surgical masks, gloves, goggles or face shields, and safety boots (27). So it is expected to be able to prevent Covid19 transmission. From the results of monitoring carried out by the researchers from April to June 2020, officers carrying solid medical waste are always carry the waste consistently according to their schedule without being absent. There were no complaints of Covid19 symptoms arising from the officers carrying the solid medical waste up to the current date. There has never been any evidence that the officer handling the solid medical waste could be infected with the Covid19 virus (27). Trolley disinfection is also carried out when solid medical waste has been relegated to a Temporary Disposal Site (TDS). that is in accordance with guidelines which is then placed and dried with the direct sunlight (24,30).

Solid Medical Waste Processing / Elimination

Incinerator were used to reduce the volume of waste produced. Waste management using incinerators could protect humans and the environment from hazardous and toxic waste. This incineration could reduce the volume of waste by up to 90% so as to minimize the landfill area (35). Combusting is one of the most widely used annihilation technologies, especially in several developing countries including the technology used by the Covid19 referral hospital (36). Incineration had a major effect on positive impacts, namely on improving the performance of disaster waste management, especially in situations and time constraints (37). Incineration showed the greatest impact on fossil fuels, changes in climate, the effect on breathing because humans will inhale the inorganic substances produced (38).

The appropriate incinerator temperature is at least 800°C (24). Incineration temperature needed in a very strict waste reduction procedure which were at 1000°C (22). Although the gas produced by the incinerator during the combustion process has an adverse effect on air quality, previous studies have shown that combustion is the most common and effective way to kill virus bacteria, and harmful pathogens, which originate from various infectious medical wastes (39) and can reduce waste volume (32).

Ash or residue resulted from the incineration process is carried out by storing conducted by a licensed third party according to the construction process issued by the Minister of Environment and Forestry Regulation number P.56 of 2015 (18,36). Ash resulted from a waste incinerator when a sufficient reduction in the volume of waste had been achieved were safe enough and threatless to the environment and public health (40).

ACKNOWLEDGEMENT

In this research, warm gratitude are given to journal reviewer who provided input, suggestions and improvements to my manuscript.

CONCLUSION

The Covid19 referral hospital in Surabaya, East Java had implemented the health protocol on solid medical waste management in accordance with the guidelines for waste management of referral hospitals, emergency hospitals in handling Covid19 patients, namely sorting/ carrying, storing, transporting and processing/destroying infectious waste by incineration. However, the suitability of PPE for medical waste transport officers was still not proper because waste transporters only wore surgical masks, gloves and head caps.

REFERENCE

- 1. Topcuoglu N. Public Health Emergency of International Concern: Coronavirus Disease 2019 (Covid19). *Open Dent J*. 2020;14(1):71–72. <u>https:// doi.org/10.2174/1874210602014010071</u>
- Eurosurveillance editorial team. Note from the editors: World Health Organization Declares Novel Coronavirus (2019-Ncov) Sixth Public Health Emergency of International Concern. *Euro Surveill*. 2020;25(5):1-2. <u>https://doi.org/10.2807/1560-7917.</u> <u>ES.2020.25.5.200131e</u>
- Chaudhry R, Dranitsaris G, Mubashir T, Bartoszko J, Riazi S. A Country Level Analysis Measuring the Impact of Government Actions, Country Preparedness and Socioeconomic Factors On Covid19 Mortality and Related Health Outcomes. *E Clinical Medicine*. 2020;25(7):1-8. <u>https://doi.org/10.1016/j.eclinm.2020.100464</u>
- Nghiem LD, Morgan B, Donner E, Short MD. The Covid19 Pandemic: Considerations for the Waste and Wastewater Services Sector. Case Studies in Chemical and Environmental Engineering. 2020;20(4):1–13. <u>https://doi.org/10.1016/j.</u> <u>cscee.2020.100006</u>
- Qu G, Li X, Hu L, Jiang G. An Imperative Need for Research on the Role of Environmental Factors in Transmission of Novel Coronavirus (Covid19). *Environmental Science and Technology*. 2020;54(7):3730–3732. <u>https://doi.org/10.1021/</u> acs.est.0c01102
- 6. Kampf G, Todt D, Pfaender S, Steinmann E. Persistence of Coronaviruses On Inanimate Surfaces and Their Inactivation With

Biocidal Agents. *Journal of Hospital Infection*. 2020;104(3):246–251. <u>https://doi.org/10.1016/j.jhin.2020.01.022</u>

- 7. Center for Disease Control and Prevention. Coronavirus Disease 2019 (Covid19) Cases in the U.S. Atlanta: Center for Disease Control and Prevention; 2020 <u>https://www.cdc.gov/</u> <u>coronavirus/2019-ncov/cases-updates/cases-in-</u> <u>us.html</u>
- 8. Task Force for the Acceleration of Coronavirus Handling. Distribution Map. Jakarta: Task Force for the Acceleration of Coronavirus Handling; 2020. <u>https://covid19.go.id/Peta-Sebaran</u>
- Ministry of Health Republic Indonesia. Regulation of Ministry of Health Republic Indonesia. No.3/ MENKES/2020 about Hospital Classification and Licensing. Jakarta: Ministry of Health Republic Indonesia; 2020
- Yu H, Sun X, Solvang WD, Zhao X. Reverse Logistics Network Design for Effective Management of Medical Waste in Epidemic Outbreaks : Insights from the Coronavirus Disease 2019 (Covid19) Outbreak in Wuhan (China). International Journal of Environmental Research and Public Health. 2020;17(3):2–15. <u>https://doi.org/10.3390/</u> ijerph17051770
- 11. Saadat S, Rawtani D, Hussain CM. Environmental Perspective of Covid19. *Science of the Total Environment*. 2020;728(2):1–6. <u>https://doi.org/10.1016/j.scitotenv.2020.138870</u>
- Ed O, Ym A. Covid19 and Challenges of Management of Infectious Medical Waste in Nigeria: A Case of Taraba State. *International Journal of Waste Resources*. 2020;10(3):1–5. <u>https://doi.org/10.35248/2252-5211.20.10.381</u>
- 13. Mayer F, Bhandari R, Gäth S. Critical Review On Life Cycle Assessment of Conventional and Innovative Waste to Energy Technologies. *Science of the Total Environment*. 2019;672(4):708–721. <u>https://doi.org/10.1016/j.scitotenv.2019.03.449</u>
- 14. Rahman MM, Bodrud-Doza M, Griffiths MD, Mamun MA. Biomedical Waste Amid Covid19: Perspectives from Bangladesh. *The Lancet Global*. 2020;8(10):e1262. <u>http://dx.doi.org/10.1016/</u> <u>S2214-109X(20)30349-1</u>
- Peng J, Wu X, Wang R, Li C, Zhang Q, Wei D. Medical Waste Management Practice During the 2019-2020 Novel Coronavirus Pandemic: Experience In A General Hospital. *American Journal* of Infection Control. 2020;48(8):918–921. <u>https://</u> doi.org/10.1016/j.ajic.2020.05.035
- 16. Roberts KP, Stringfellow A, Williams I. Rubbish is Piling Up and Recycling has Stalled – Waste Systems Must Adapt. *The Conversation*. 2020;1. <u>https://theconversation.com/rubbish</u>
- 17. Ali M, Wang W, Chaudhry N, Geng Y. Hospital Waste Management In Developing Countries : A Mini Review. *Waste Management* & *Research*. 2017;6(1):1–12. <u>https://doi.org/10.1177/0734242X17691344</u>
- 18. Ministry of Environment and Forestry of Republic Indonesia. Regulation of Ministry of Environment

and Forestry Republic Indonesia No. 56/ MENLHK/2015 about Procedures for Technical Requirements for Management of Hazardous and Toxic Waste from Health Service Facilities. Jakarta: Ministry of Environment and Forestry Republic Indonesia; 2015

- Bhave PP, Kulkarni BN. Effect Of Active And Passive Aeration On Composting of Household Biodegradable Wastes: A Decentralized Approach. International Journal of Recycling of Organic Waste in Agriculture. 2019;8(3):335–344. <u>https://doi.org/10.1007/s40093-019-00306-7</u>
- Mengistu T, Gebrekidan H, Kibret K, Woldetsadik K, Shimelis B, Yadav H. Comparative Effectiveness of Different Composting Methods On the Stabilization, Maturation and Sanitization of Municipal Organic Solid Wastes and Dried Faecal Sludge Mixtures. *Environ Syst Res.* 2018;6(5):1-16. <u>https://doi.org/10.1186/s40068-017-0079-4research</u>
- 21. Desai SN, Shah MA. Decentralized Solid Waste Management in Urban Areas: A Review. *Int J Curr Eng Technol*. 2018;8(10):21–23. <u>https://doi.org/10.14741/ijcet.v8i01.108820</u>
- 22. Klemeš JJ, Fan Y Van, Tan RR, Jiang P. Minimising the Present and Future Plastic Waste, Energy and Environmental Footprints Related to Covid19. *Renew Sustain Energy Rev.* 2020;127(2):1–7. <u>https://doi.org/10.1016/j.rser.2020.109883</u>
- 23. Ministry of Health Republic Indonesia. Health Care Facilities Medical Waste Management Policy During the Covid19 Pandemic. Jakarta: Ministry of Health Republic Indonesia; 2020.
- 24. Ministry of Health Republic Indonesia. Guidelines for Waste Management for Referral Hospitals, Emergency Hospitals and Health Care Facilities Handling Covid19 Patients. Jakarta: Ministry of Health Republic Indonesia; 2020. <u>https://kesmas. kemkes.go.id</u>
- 25. Awodele O, Adewoye AA, Oparah AC. Assessment of Medical Waste Management In Seven Hospitals In Lagos, Nigeria. *BMC Public Health*. 2016;16(269):1–11. <u>http://dx.doi.org/10.1186/</u> <u>s12889-016-2916-1</u>
- 26. World Health Organization. Safe Management Of Wastes from Health-Care Activities: A Summary. Genava: World Health Organization; 2017. <u>https://apps.who.int/iris/bitstream/handle</u>
- 27. World Health Organization. Water, Sanitation, Hygiene, and Waste Management for SARS-CoV-2, the Virus that Causes Covid19. Geneva: World Health Organization;2020 <u>https://www.who. int/</u>
- Kalogiannidou K, Nikolakopoulou E, Komilis D. Generation and Composition of Waste from Medical Histopathology Laboratories. Waste Manag. 2018;79(6):435–442. <u>https://doi.org/10.1016/j.</u> wasman.2018.08.012
- 29. Rhee SW. Management of Used Personal Protective Equipment and Wastes Related to Covid19 In South

Korea. *Waste Manag Res.* 2020;38(8):820–824. <u>https://doi.org/10.1177/0734242X20933</u>

- Ministry of Health Republic Indonesia. Regulation of Ministry of Health Republic Indonesia. No. 27/ MENKES/2017 about Guidelines for Infection Prevention and Control in Health Care Facilities. Jakarta: Ministry of Health Republic Indonesia; 2017
- 31. Maulana M, Kusnanto H, Suwarni A. Medical Solid Waste Treatment, Hazardous and Toxic Waste Treatment in Yogyakarta City Private Hospital. *In: The 5th Urecol Proceeding*. 2017. p. 184–190. <u>http:// lpp.uad.ac.id/wp-content/uploads/2017/05/24.-</u> <u>muchsin-184-190.pdf</u>
- Wang J, Shen J, Ye D, Yan X, Zhang Y, Yang W, et al. Disinfection Technology of Hospital Wastes and Wastewater: Suggestions for Disinfection Strategy During Coronavirus Disease 2019 (Covid19) Pandemic In China. *Environ Pollut*. 2020;262(4):1-26. <u>https://doi.org/10.1016/j.envpol.2020.114665</u>
- Cheng C, Thompson RG. Application of Boolean Logic and GIS for Determining Suitable Locations for Temporary Disaster Waste Management Sites. *Int J Disaster Risk Reduct.* 2016;20(10):78–92. <u>http://dx.doi.org/10.1016/j.ijdrr.2016.10.011</u>
- 34. Kristanto GA, Koven W. Estimating Greenhouse Gas Emissions from Municipal Solid Waste Management In Depok, Indonesia. *City Environ Interact.* 2019;4(2):1-8. <u>https://doi.org/10.1016/j.</u> <u>cacint.2020.100027</u>
- 35. Kumar A, Samadder SR. A Review On Technological Options of Waste to Energy for Effective Management of Municipal Solid Waste. *Waste Manag.* 2017;69(8):407–422. <u>https://doi.org/10.1016/j.wasman.2017.08.046</u>
- Ghodrat M, Rashidi M, Samali B. Life Cycle Assessments of Incineration Treatment for Sharp Medical Waste. *Miner Met Mater Ser*. 2017;14(2):131–143. <u>https://doi.org/10.1007/978-3-319-52192-3_14</u>
- 37. Zhang F, Cao C, Li C, Liu Y, Huisingh D. A Systematic Review of Recent Developments In Disaster Waste Management. *J Clean Prod*. 2019;235(6):822–840. https://doi.org/10.1016/j.jclepro.2019.06.229
- Yadav P, Samadder SR. A Critical Review of the Life Cycle Assessment Studies On Solid Waste Management In Asian Countries. J Clean Prod. 2018;185(2):492–515. <u>https://doi.org/10.1016/j.</u> jclepro.2018.02.298
- 39. Windfeld ES, Brooks MSL. Medical Waste Management - A review. *J Environ Manage*. 2015;163(8):98–108. <u>http://dx.doi.org/10.1016/j.</u> jenvman.2015.08.013
- 40. Kulkarni BN. Environmental Sustainability Assessment of Land Disposal of Municipal Solid Waste Generated In Indian Cities – A Review. *Environ Dev.* 2020;33(12):1-13. <u>https://doi.org/10.1016/j.envdev.2019.100490</u>

44