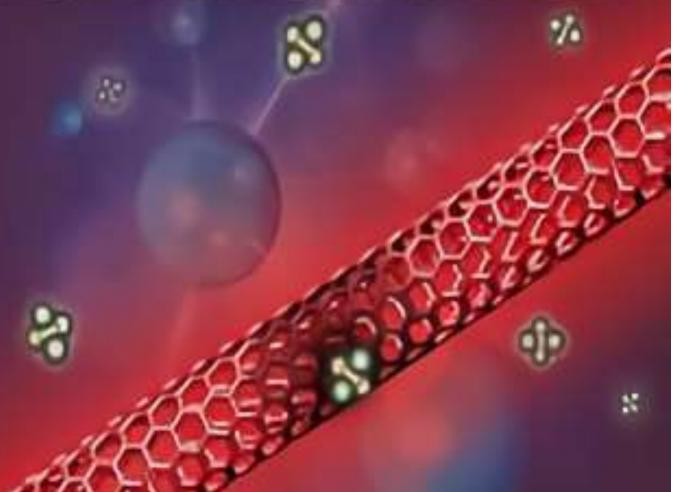
(BION: 223D 902)

IJDIR

INTERNATIONAL JOURNAL OF DEVELOPMENT RESEARCH



COLOZ ISSUE 09, SEPTEMBER 2017

www.jpanialyly.com

2017

INTERNATIONAL JOURNAL OF DEVELOPMENT RESEARCH



Health Sciences Physical Sciences

(INTERNATIONAL PEER REVIEWED JOURNAL: OPEN ACCESS: ISSN: 2230-9926: IMPACT FACTOR: 6.68)

Monthly Publication: High Visibility: Rapid Publication; Scholarly Publishing Journal Google OPEN







| | QUICK LI |
|--------------------------------------------------------------------------------------------------------------------------------------------------------------------------------------------------------------------------------------------------------------------------------------------------------------------------------------------------------------------------------------------------------------------------------------------------------------------------------------------------------------------------------------------------------------------------------------------------------------------------------------------------------------------------------------------------------------------------------------------------------------------------------------------------------------------------------------------------------------------------------------------------------------------------------------------------------------------------------------------------------------------------------------------------------------------------------------------------------------------------------------------------------------------------------------------------------------------------------------------------------------------------------------------------------------------------------------------------------------------------------------------------------------------------------------------------------------------------------------------------------------------------------------------------------------------------------------------------------------------------------------------------------------------------------------------------------------------------------------------------------------------------------------------------------------------------------------------------------------------------------------------------------------------------------------------------------------------------------------------------------------------------------------------------------------------------------------------------------------------------------|------------------------|
| INNOSSPACE | QUICK LI |
| | |
| Scientific Journal Impact Factor | |
| Impact Factor 2018 | |
| Current Issue | |
| Archive | |
| E-Books (IJDR Journal) | |
| Editorial Board | |
| Online Submission | |
| Call for Papers 2019 | |
| Editorial Workflow | |
| Copyright Form | |
| Contact Us | |
| | |
| | ONLINE SUBMISS |
| | CODVDICHT FO |
| Vol. 09, Issue 06, June- 2019 NEW: | COPYRIGHT FO |
| Ool. 09, Issue 06, June- 2019 NEW: Download | COPYRIGHT FO |
| Vol. 09, Issue 06, June- 2019 NEW! Download | |
| Use of the project of the desire process of the form the | COPYRIGHT FO |
| Download Copyright Form CERTIFICATE OF INDEXING (SJIF 2018) Bit centifican is overlaid to International Journal of Development Research (ISNS 236-9250) The Jernal has beet positively evoluted in the SHF Journal - Moder had evolutein proces. SHF 2118 - 648 | |
| Download Copyright Form CERTIFICATE OF INDEXING (SJIF 2018) The certificate in constable to the later of th | IMPACT FACTOR CERTIFIC |
| Download Copyright Form CERTIFICATE OF HINDENING (SJIF 2018) The Careful Journal of Development Research (ISN: 224-9-712) The Franch has been protected; control and State | IMPACT FACTOR CERTIFIC |
| Download Copyright Form CERTIFICATE OF INDEXING (SJIF 2018) The continue is revealed in the SJEP from SJEP (A divine of Innot parts SJEP (A divine of Innot parts Agriculture Sciences Education | IMPACT FACTOR CERTIFIC |
| Download Copyright Form CERTIFICATE OF INDEXING (SJIF 2018) The certificas is covaded to Internal abornal of the edupance Research (SSN: 223-9426) The formal has beet proiected; evaluated in the SJIF Journal Marie List conduction process SJIF 2018 - 6.66 | IMPACT FACTOR CERTIFIC |

| Social Sciences |
|---------------------|
| Mathematics |
| Natural Resources |
| Veterinary Sciences |

Editorial Board



Luai Farhan
Zghair
Department of
Surgery, General
Surgery at ALIraqia University,
Medical College,
Baghdad Irag.



Eric Randy
Reyes Politud
Misamis
Oriental State
College of
Agriculture and
Technology
9004 Claveria



Mahmoud Charmiyan Isfahan University of Technology (IUT), Isfahan, Iran



Jimmy Pham Arizona College of Osteopathic Medicine Midwestern University Livonia, MI, USA



Shashank Tiwari
Department of
Pharmacy
Integrated
Biotechnological
Research
Institute (IBRI)
Lucknow, Uttar



Mehmet Ozdemir Medical Microbiolgy N.Erbakan University Konya, Turkey



Md Yousuf Ansari Department of Pharmaceutical Chemistry M.M. College of Pharmacy, Maharishi

ONLINE PAYMENT: PAYPAL



ARTICLE TRACKING

Email Address

Reference

SUBMIT

CURRENT ISSUE



MONTHLY ARCHIVE

September 2017

1. The use of science curriculum based on al-qur'an in improving the quality of student personality

Abdul Madjid Latief and Ifa Faizah Rohmah

Volume 7 Article ID 10284 4 pages

2. Nutriproteomics for obesity research

Fernando César Rodrigues Brito, Abelardo Barbosa Moreira Lima Neto, Bruno Bezerra da Silva, Luana Mara Silva de Castro Pacheco da Cunha, Ismael Paula de Souza, Mariana de Oliveira Viana Veras, Gildênio Estevam Freire, Ana Angélica Queiroz Assunção Santos,

Volume 7 Article ID 10271 5 pages

3. Gender differences in the level of empathy in maternal care and associated factors, among midwifery students, hareri colleges of midwifery, eastern ethiopia

Neil Abdurashid, Tefera Belachewb and Tigist Demeke

Volume 7 Article ID 10267 10 pages

4. Market orientation business strategy and marketing related strategic management accounting usage in qatar

Mohamed Rifkhan A.H. Rahuman

Volume 7 Article ID 10256 7 pages

5. Structural quality factors in the provision of education to pupils with hearing impairments: a case of selected special schools/units in north western province of Zambia

Thomas Mbunji Ndonyo, Beatrice Matafwali and Oswell. C. Chakulimba

Volume 7 Article ID 10248 7 pages

 Conception of nursing undergraduates about domestic violence against children and adolescents

Rosana Alves de Melo, Sinara de Lima Souza, Flávia Emília Cavalcante Valença Fernandes, Cristiane Souza Bezerra, Nadja Maria dos Santos and Alana Mirelle Coelho Leite

Volume 07 Article ID10172 5 pages

Association between Insomnia and Chronic Noncommunicable Diseases: Current findings and future directions

Lígia Aurélio Bezerra Maranhão Mendonça, Natali Camposano Calças, João Pedro Teixeira Basmage, Larissa Sawaris Neto and José Carlos Souza

Volume 07 Article ID 10327 7 pages

8. Biochemical and mineral parameters in soccer athletes

Joel Saraiva Ferreira, Petr Melnikov, Hugo Alexandre de Paula Santana and Pablo Teixeira Salomão

Volume 7 Article ID 10222 4 pages

9. Are gender role expectations, attitudes and beliefs associated with risky sexual behavior? a case of out of school adolescents in lusaka

Thankian Kusanthan and Kaluba Cleopatra

Volume 07 Article ID 10459 8 pages

10. Central venous catheter self-care among patients undergoing dialysis

Eliana Lessa Cordeiro, Tânia Maria da Silva, Liniker Scolfild Rodrigues da Silva, Claire Souza de Araújo, Giselly Danielly Arruda de Lima, Yanna Karla Macário Lopes and Daniella Pontes Matos

Volume 07 Article ID 10366 6 pages

11. Structural model of school based management (sbm) policy implementation in Makassar

Mardhiah

Volume 07 Article ID 10045 6 pages

12. Analysis of the relationship between depression and frailty syndrome in the elderly

Me Diego da Silva Souza, Caroline Fagundes, Dra. Daiane Bolzan Berleze, Dr. Gilson Luis da Cunha and Dra. Geraldine Alves dos Santos

Volume 7 Article ID 10220 6 pages

13. Effect of back mixing on the performance of tubular-flow reactors

Selahattin Gültekin and Alimzhan Kalbekov

Volume 07 Article ID 10432 2 pages

 Diagnóstico situacional da leishmaniose visceral em crianças de uma regional de saúde do nordeste brasileiro

Gilvania de Assunção Silva, Marcelino Santos Neto, Romulo Dayan Camelo Salgado, Antonia Iracilda e Silva Viana, Floriacy Stabnow Santos, Ariadne Siqueira de Araújo Gordon, Ytallo Juan Alves Silva Pereira and Maricelia Tavares Borges Oliveira

Volume 07 Article ID 10322 9 pages

15. An overview of timing in organizing and implementing of adult literacy programme and its implications for adult education administration in Nigeria

Aminchi Daniel and Bello Imam Ali

Volume 7 Article ID 10213 3 pages

16. The Emergence of Western Psychological Practice in India

Gwendolyn S. Barnhart

Volume 07 Article ID 9481 4 pages

17. Influence of ph vaginal mucosa when artificial insemination of non return rate (nrr) and conception rate (cr) on dairy cow in ksu tunas setia baru pasuruan east java

Talithalupi Ulfania Inas, Suprihati, Endang, Madyawati, Sri Pantja, Sardjito, Trilas, Utomo, Budi and Srianto, Pudji

Volume 7 Article ID 10207 3 pages

18. Importance of mathematical modeling in teaching mathematics

Selahattin Gültekin and Alimzhan Kalbekov

Volume 07 Article ID 10428 4 pages

19. Biochemical profile of individuals with HIV/AIDS in haart: A proposal for nutritional intervention using a bioactive food compound

Rosângela dos Santos Ferreira, Lígia Aurélio Bezerra Maranhão Mendonça, Rita de Cássia Avellaneda Guimarães, Anamaria Mello Miranda Paniago and Priscila Aiko Hiane

Volume 07 Article ID 10395 6 pages




ISSN: 2230-9926

Available online at http://www.journalijdr.com



International Journal of Development Research Vol. 07, Issue, 09, pp.15540-15542, September, 2017



ORIGINAL RESEARCH ARTICLE

OPEN ACCESS

INFLUENCE OF pH VAGINAL MUCOSA WHEN ARTIFICIAL INSEMINATION OF NON RETURN RATE (NRR) AND CONCEPTION RATE (CR) ON DAIRY COW IN KSU TUNAS SETIA BARU PASURUAN EAST JAVA

*1Talithalupi Ulfania Inas, ²Suprihati, Endang, ³Madyawati, Sri Pantja, ³Sardjito, Trilas, ³Utomo, Budi and ³Srianto, Pudji

¹Collage Student, Faculty of Veterinary Medicine, Universitas Airlangga
²Department of Parasitology, Faculty of Veterinary Medicine, Universitas Airlangga, Surabaya,
East Java, Indonesia

³Department of Reproduction, Faculty of Veterinary Medicine, Universitas Airlangga, Surabaya, East Java, Indonesia

ARTICLE INFO

Article History:

Received 15th June, 2017 Received in revised form 18th July, 2017 Accepted 07th August, 2017 Published online 30th September, 2017

Keywords:

Dairy cow, Artificial Insemination (AI), pH vaginal mucosa, Non Return Rate (NRR), Conception Rate (CR).

ABSTRACT

This study aims to find out the vaginal mucosa during artificial insemination against *Non Return Rate* (NRR) and *Conception Rate* (CR) in the highlands. Sixty female dairy cows were used as samples in this study. The pH of the vaginal mucosa is measured by digital pH meter on each dairy cow at the time of artificial insemination. *Non Return Rate* (NRR) observation was performed on the 21st day after insemination and *Conception Rate* (CR) was performed on day 60 after insemination. The effect of pH of the vaginal mucosa during artificial insemination is in the range of 6.8 to 8.5. in pH is 7.2 with the number of 12 that pregnant dairy cows. In this research yields very good percentage in dairy cow for *Non Return Rate* (NRR) that is 88,33% and *Conception Rate* (CR) is 86,79%.

*Corresponding author: Talithalupi Ulfania Inas,

Copyright ©2017, Talithalupi Ulfania Inas et al. This is an open access article distributed under the Creative Commons Attribution License, which permits unrestricted use, distribution, and reproduction in any medium, provided the original work is properly cited.

Citation: Talithalupi Ulfania Inas, Suprihati, Endang, Madyawati, Sri Pantja, Sardjito, Trilas, Utomo, Budi and Srianto, Pudji. 2017. "Influence of ph vaginal mucosa when artificial insemination of *non return rate* (nrr) and *conception rate* (CR) on dairy cow in KSU tunas Setia baru pasuruan east java", *International Journal of Development Research*, 7, (09), 15540-15542.

INTRODUCTION

In Indonesia, the demand for milk from year to year is increasing this is in line with the increasing number of population and public awareness of nutritious food. However, the high demand and demand for milk in Indonesia is still not able to be met by domestic milk production, both in quantity and quality. The low productivity of dairy cattle can occur due to the lack of knowledge of the farmers on the ways of livestock management, post-harvest feed management, recording application, milking (Haloho *et al.*, 2013) and reproductive disorder followed by decreasing birth rate

(Hariadi *et al.*, 2011). One way to increase livestock productivity is to improve reproductive performance. The normal reproduction process will be followed by improved dairy productivity. The higher the reproductive capacity, the higher the productivity of the livestock (Oktaviani, 2010). Artificial Insemination Technology (IB) is one of the reproductive technologies that has been able and successful in a short time can produce children with good quality in large numbers by utilizing superior males (Susilawati, 2011). The parameters of successful artificial insemination can be seen from the calculation of *Conception Rate* (CR), *Calving*

Interval (CI), Service per Conception (S / C), Days Open (DO), Calving Rate (CvR) and Non Return Rate (NRR) (Hariadi et al., 2011; Alfiati et al., 2013). Potential of Hydrogen (pH) is an important parameter in determining the quality of survival of spermatozoa in the cervix and vagina. Normal cow cement has a pH ranging from 6.4-7.8 (Garner and Hafez, 2010). According to Gorodeski et al., (2005) the range of vaginal pH is 5.5-8.6. In 400 cows the vaginal pH near the cervix is between 5.5 and 8.0 whereas nearly 50% of these measurements are in the range of 6.0-7.5. In 400 cows examined at different periods of each cycle of estrus, the results showed a decrease and increase in pH. The uncertain state of pH is affected by the dairy cow environmental conditions that may affect the reproductive performance even more if the feed intake is poor (Ratnawati et al., 2010). According to Hariadi (2011) the reproductive efficiency in cattle is considered good if the value of Non Return Rate (NRR) reaches an average of 68-78% and the reproduction efficiency in cattle is considered good if Conception Rate (CR) can reach 65-75%. Non Return Rate (NRR) and Conception Rate (CR) will decrease if they do not meet the factors that influence the success of IB that is by the acceptor dairy cow selection, the effort in eradicating kemajiran, the ability of the breeder to know cow estrus, inseminator skills in doing AI, the quality and quantity of cement (Susilawati et al., 2010). The population of dairy cows is mostly in East Java, among others, in Pasuruan Regency which has potential for agriculture and livestock. The location chosen in the research is KSU Tunas Setia Baru which is one of the areas with dairy cow milk from milk dairy cow and also the newly established KSU in 2012. In general, reproductive disorder can cause a fetus or infertility one of which is a female cow showing symptoms Repeat breeder. Based on the above background, a pH of vaginal mucosa will be assessed on livestock productivity assessed from Non Return Rate (NRR) on day 21 and percentage of Conception Rate (CR) on day 60 in female dairy cows after artificial insemination (IB). In this research will be selected cooperative Tunas Setia Baru Pasuruan as a research location.

MATERIALS AND METHODS

The research was conducted at KSU Tunas Setia Baru Pasuruan Regency April - July 2017. The material for this research is 60 female dairy cows, frozen cuttlefish straw (production of BBIB Singosari) dairy cow is used for the implementation of Artificial Insemination, pbs and cotton solution is used to keep the digital pH meter equipment to remain sterile after use. The research tool used is plastic sheath, plastic gloves, AI gun, alcohol, cotton and digital pH meter to measure pH value of vaginal mucosa. How to use digital pH meter is by pressing the on button, then enter the electrode into the vulva that concerns the vaginal mucosa and wait until the range listed on the pH meter digital screen has not changed.

Measurement with digital pH meter device

Data Collection This research is an explorative field research. By incorporating a digital pH meter device in a dairy cow. Then recording pH data of vaginal mucosa of dairy cattle after just prior to artificial insemination (IB).

Implementation of Artificial Insemination (IB)

Artificial Insemination is carried out after the measurement of digital pH meter on the vaginal cow of dairy cows.

Non Return Rate (NRR)-21

Non Return Rate (NRR) data on the next 21st day by checking whether the female dairy cows show visible signs of lust which are obvious from outside physical phenomena. After that it can be concluded the female dairy cow is experiencing lust again or not. The data have been obtained is calculated using Susilawati (2011) formula:

Non Return Rate (%) =
$$\frac{\text{Number of cattle not returning to marry}}{\text{Number of cattle in the AI}} \times 100\%$$

Conception Rate (CR)-60

Conception Rate (CR) data was collected through rectal palpation on day 60 after artificial insemination on dairy cows that were not lusted again. The data has been obtained is calculated using the formula Hafez (2000):

$$Conception \ Rate \ (\%) = \frac{\text{Number of pregnant cattle in first AI}}{\text{Number of cattle in the AI}} \times 100\%$$

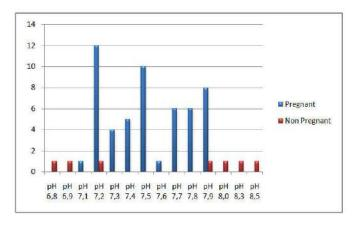
Data Analysis

Data analysis was performed by descriptive analysis aimed to see whether or not the effect of pH of the female dairy cow vagina mucosa during artificial insemination against *Non Return Rate* (NRR)-21 and *Conception Rate* (CR)-60.

RESULT

Potential Hydrogen (pH) of the vaginal mucosa on 60 dairy cows with a pH ranging from 6.8 to 8.5. However, as can be seen in Table 1, dairy cow pH indicates that pH 7,2 is mostly with the number of 12 pregnant cows from a total of 53 dairy cows.

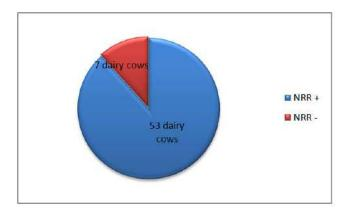
Table 1. Effect of pH of the vaginal mucosa on the number of pregnant and non pregnant dairy cows



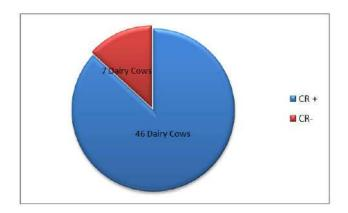
Non Return Rate (NRR)-21 by checking whether or not signs of lust after insemination indicated that Non Return Rate (NRR)-21 indicating positive or non-return result in dairy cow with 88.33% and on The percentage of 11.67% shows a negative result or dairy cow estrus again. In table 2 it can be concluded that out of a total of 60 dairy cows there are 53 dairy cows that do not estrus again ((NRR (+)) and 7 dairy cow estrus again ((NRR-)).

The results of Conception Rate (CR) -60 with rectal palpation indicate that the percentage of Conception Rate (CR) which showed positive results or pregnancy in the dairy cattle

with 86.79% and 13.21% showed negative or non-pregnant results in dairy cows.



Picture 1. Diagram *Non Return Rate* (NRR)-21 to the number of dairy cows in KSU Tunas Setia Baru Pasuruan



Picture 2. Diagram Conception Rate (CR)-60 to the number of dairy cows in KSU Tunas Setia Baru Pasuruan

In the gamar can be concluded that of the total 53 female dairy cows that do not estrus again. there are 46 dairy cows that pregnant on the first AI (CR (+)) and 7 dairy cows that are not pregnant on the first AI ((CR-)).

DISCUSSION

In this study the percentage of Non Return Rate (NRR) -21 is 88.33% higher with Conception Rate (CR) -60 is 86.79%. At pH 7.2 shows the highest number of pregnancies with 12 dairy cows. However, female dairy cows in the IB in the range of pH 8.0 to 8.5 showed poor results that the cow was not pregnant. From these results are possible factors that may affect the pH of the vaginal mucosa in the cows. The state of the acid or bases of mucosa from the vaginal mucosa by the biophysical and biochemical conditions of the mucus produced by the cervix itself is affected by the hormones that play during the estrous cycle (Prasdini et al., 2015). According Suharto (2003) stated the difference pH of cervical mucus caused by estrogen levels at the time of estrus. The presence of OH elements in the estrogen element can cause the pH to be positive toward neutral to alkaline. The occurrence of recurring cattle or repeat breeders in KSU Tunas Setia Baru is also a factor that causes cows that have been in IB but not cause pregnancy. In general, mating repeated by 2 main factors namely the failure of fertilization and early embryo death. Factors that cause conception failure are abnormal anatomic abnormalities of the

reproductive tract, abnormalities of ovulation, abnormal sperm, abnormal eggs and mismanagement. The presence of early embryo failure often does not show clear abnormalities in the mother and follows a extended cycle of lust to 27 to 30 days. Factors that cause early embryonic death are genetic, infection, environmental, hormonal imbalance, feed, parent age, semen fertility, number of embryos or fetuses in utero (Hariadi, 2011).

Conclusion

Based on the results of research that has been done can be concluded that the pH of the vaginal mucosa pH 7.2 is the best pH that can produce the highest conception rate. The results showed very good results with percentage Non Return Rate (NRR) is 88,33% and Conception Rate (CR) is 86,79%.

Acknowledgement

We thank staff of Crop KSU Tunas Setia Baru, Pasuruan, East Java. The research would not have possible without lecturers who have helped.

REFERENCES

Alfiati, F., Herdis., Dan S. Syahruddin. 2013. Animal Breeding With Artificial Insemination. Jakarta: Penebar Swadaya.

Garner, D. L. and E. S. E. Hafez. 2000. Spermatozoa and Seminal Plasma in Reproduction in Farm Animals Edited by E. S. E. Hafez. 7 th Ed. Lippincott Wiliams and Wilkins. Philadelphia

Gorodeski, I. G., U. Hopfer, C.C. Liu, and Margles, E. 2005. Estrogen acidifies vaginal pH by up-regulation of proton secretion via the apical-membrane of vaginal ectocervical epithelial cells. Endocrinology. 146:816-824.

Hafez. 2000. Reproduction In Farm Animal 7th Ed. Philadeplhia Baltimore. New York London. 176-178.

Hariadi, S., S. Hardjopranjoto., Wurlina., H.A. Hermadi., B.
Utomo., Rimayanti., I.N. Triana Dan H. Ratnani. 2011.
Textbook on the Science of Fame on Livestock. Cetakan 1.
Airlangga University Press. Surabaya.

Oktaviani, T. T. 2010. Reproduction Performance of Fertian Holstein Peranakan Dairy Cattle (PFH) In District Musuk Boyolali [Thesis].Fakultas Pertanian Universitas Sebelas Maret. Surakarta.

Prasdni Widya Ayu, Sri Rahayu, mochammad sasmito djati, 2015. Determination of success of uterine involution of Friesian Holstein dairy cows based on estrogen levels after several injection of Selenium-Vitamin E. 16(3):351-246

Ratnawati, D., A. Rasyid, L. Affanhy. 2012. Kinerja Produktifitas Imported Dairy Cattle and Their Derivatives In East Java: Case Studies in the Lowlands and Pasuruan Plateau. Loka Penelitian Beef Cattle, East Java. 75-81.

Suharto, K. 2003. Appearance of Reproduction Potential of Holstein Fresh Dairy Cattle Due to Different Quality Feeding and Infusion of 1% Povidon Iodium Intra Uterine Solution. [Thesis]. Fakultas Peternakan. Universitas Diponegoro.

Susilawati, T. 2011. Success Rate of Artificial Insemin- ation With Different Quality And Cement Dep osition On Ongole Peranakan Cattle. J. Ternak Tropika. 12 (2): 15-24