journal of Ecological Engineering (JEE) is a peer-reviewed international journal that publishes original research articles in all areas of environmental engineering.

Visit ITEMS



Current issue

Volume 20, Issue 11, 2019

Coated NPK Fertilizer Based on Citric Acid-Crosslinked Chitosan/Alginate Encapsulant

Vince St.D. Mesias, Anne Bernadette S. Agu, Precious japheth L. Benablo, Chun-Hu Chen, David jr P Penalosa

J. Ecol. Eng. 2019: 20(11):1-12

DOI: https://doi.org/10.12911/22998993/113418

(i) Abstract

(3) Article (PDF)

IM Stats

4

Mercury Content in Upper Layers of Soils from the Areas with Various Impacts of Anthropogenic Pressure

Marcin J. Małuszyński. Piotr Dąbrowski, Ilona Małuszyńska

J. Ecol. Eng. 2019: 20(11):13-17

DOI: https://doi.org/10.12911/22998993/113416

Abstra

Artide (PDF)

im Stats

Biosorption of Heavy Metals from Synthetic Wastewater by Using Macro Algae Collected from Irani Marshlands

Shamaa Bahaa, israa Abdulwahati Al-Baldawi, Safaa Rasheed, Siti Rozaimah Sheikh Abdullah

J. Ecol. Eng. 2019: 20(11):18-22

DOI: https://doi.org/10.12911/22998993/113415

D Abstract

M Article (PDF)

See Stats

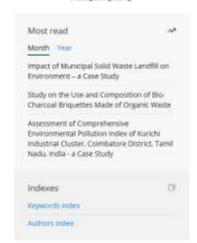


=





Polich Society of Ecological Explorering



=



Editorial Office and Publisher

Editorial Office:

Lublin University of Technology Environmental Engineering Faculty Nadbystrzycka 408 St. 20-618 Lublin POLAND

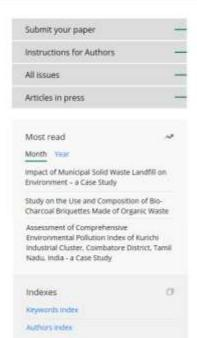
e-mail: office@jeeng.net

Publisher:

Polish Society of Ecological Engineering (PTIE) Branch of PTIE in Lublin Nadbystrzycka 40B St. 20-61B Lublin POLAND

Co-publisher:

Scientific Publishing House Lazurowa 26/1 St. 20-781 Lublin POLAND





Editorial Board

Gabriel Borowski - Lublin University of Technology, Faculty of Environmental Engineering, Poland e-mail: g.borowski@gotlub.pl

SCIENTIFIC BOARD MEMBERS:

Maria de Fátima Nunes de Carvalho - Polytechnic Institute of Beja, Portugal

Myroslav S. Malovanyy - Lviv Polytechnic National University, Ukraine

Maria Cristina Lavagnolo - University of Padova, Italy

Antonio Joao Carvalho de Albuquerque - University of Beira Interior, Covilhã, Portugal

Sameh Alsaqoor - Tafila Technical University, Jordan

Süer Anaç - Ege University, Izmir, Turkey

Rune Bakke - University College of Southeast Norway, Norway

Nelson Barros - University of Fernando Pessoa, Porto, Portugal

Zhihong Cao - Institute of Soli Sciences, Chinese Academy of Sciences, Nanjing, China

Aneta Czechowska-Kosacka - Lublin University of Technology, Poland

Magdalena Gajewska - Gdańsk University of Technology, Poland

Joan Garcia - Polytechnic University of Catalonia, Barcelona, Spain

Hassimi Abu Hasan - National University of Malaysia

Faruque Hossain - New York University, New York, USA

Katarzyna Ignatowicz - Białystok University of Technology, Poland

Krzysztof Jóźwiakowski - University of Life Sciences in Lublin, Poland

Aleksander Kiryluk - Bialystok University of Technology, Poland

Michał Kopeć - University of Agriculture in Kraków, Poland

Joanna Kostecka - University of Rzeszów, Poland

Jana Kotovicová - Mendel University in Brno, Czech Republic

Peter Kováčík - Slovak University of Agriculture (SUA) in Nitra, Slovak Republic

Grzegorz Kusza - Opole University, Poland

Fabio Masi - IRIDRA S.r.i., Florence, Italy

Yurij A. Mazhaysky - Ryazan State Agricultural Academy, Ryazan, Russia

Álvaro Monteiro - University of Fernando Pessoa, Porto, Portugal

Adam M. Paruch - Norwegian Institute for Agricultural and Environmental Research - Bioforsk, Norway

Lucjan Pawłowski - Lublin University of Technology, Poland

Ryszard Pokladek - Wrociaw University of Environmental and Life Sciences, Poland

Katerina Pozachenyuk - Taurida National V.I. Vernadsky University, Ukraine

Harsha Ratnaweera - Norwegian Institute for Water Research - NIVA, Oslo, Norway.

Czesława Rosik-Dulewska - Opole University, Poland

Hynek Roubik - Czech University of Life Sciences Prague, Czech Republic

Pavel Ryant - Mendel University in Brno, Czech Republic

Heralt Schöne - Neubrandenburg University of Applied Sciences, Germany

László Simon - University College of Nyíregyháza, Hungary

Elžbieta Skorbilowicz - Białystok University of Technology, Poland

Vladimir Soldatov - National Academy of Sciences of Belarus, Minsk, Belarus

Jung-Jeng Su - National Talwan University, Taipei, Talwan

Agata Szymańska-Pulikowska - Wrocław University of Environmental and Life Sciences, Poland

Alexander Tsyganov - Belarusian State Agricultural Academy, Gorki, Belarus

Tomasz Tymiński - Wrociew University of Environmental and Life Sciences, Poland

Sylvia Waara - Halmstad Univesity, Sweden

Andrzej Wac-Włodarczyk - Lublin University of Technology, Poland

Raoul Weiler - University of Leuven, Belgium

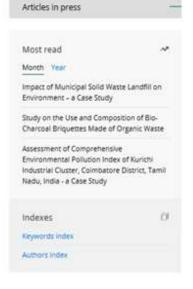
Józefa Wiater - Białystok University of Technology, Poland

Barbara Wiśniowska-Kiellan - University of Agriculture in Kraków, Poland

Xiaoping Zhu - Hunter College of The City University of New York, USA

CONSULTING EDITORS:

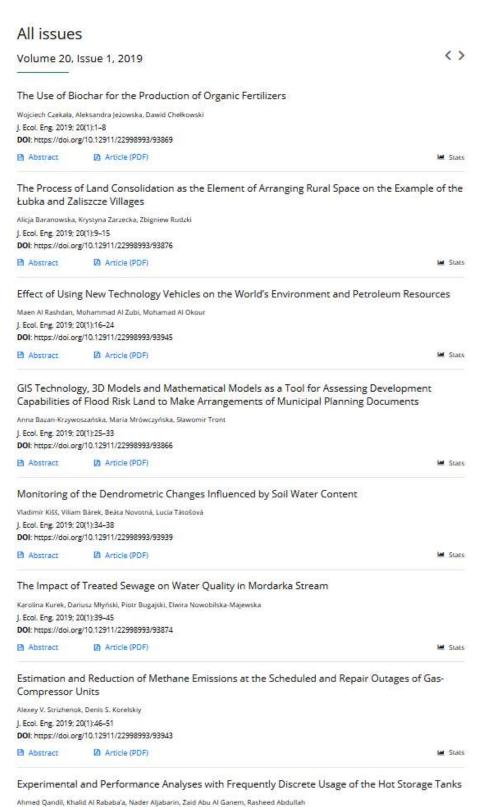
Izolda Gorgol - Department of Applied Mathematics, Lublin University of Technology, Poland Szymon Obrusiewicz - Faculty of Environmental Engineering, Lublin University of Technology, Poland Submit your paper Instructions for Authors All issues











J. Ecol. Eng. 2019; 20(1):52-60

Abstract

DOI: https://doi.org/10.12911/22998993/94626

Article (PDF)



M Stats

Dynamics of Nitrogen Transformations in Soil Fertilized with Digestate From Agricultural Biogas Plant

Agnieszka Wysocka-Czubaszek

J. Ecol. Eng. 2019; 20(1):108-117

DOI: https://doi.org/10.12911/22998993/93795

Abstract

Article (PDF)

State

Assessment of Variation of Winter Severity Types in the Siedlce Area

Elzbieta Radzka, Rymuza Katarzyna, Oszkiel Milena

J. Ecol. Eng. 2019; 20(1):118-124

DOI: https://doi.org/10.12911/22998993/93796

Abstract

Article (PDF)

■ Stats

The Influence of Geotextiles Stabilizing the Soil on Vegetation of Post-Excavation Slopes and Drainage Ditches

Katarzyna Kobiela-Mendrek, Anna Elżbieta Salachna, Damian Leszek Chmura, Henryk Klama, Jan Broda

J. Ecol. Eng. 2019; 20(1):125-131

DOI: https://doi.org/10.12911/22998993/93864

Abstract

Article (PDF)

M Stats

Depletion Efficiency of Selected Expired Food Products in the Process of Methane Fermentation

Joanna Kazimierowicz

J. Ecol. Eng. 2019; 20(1):132-137

DOI: https://doi.org/10.12911/22998993/93865

Abstract

Article (PDF)

Stats

Impact of Selected Plant Species on Enzymatic Activity of Soil Substratum on Post-Mining Heaps

Agnieszka Błońska, Agnieszka Kompała-Bąba, Edyta Sierka, Lynn Besenyei, Franco Magurno, Wojciech Bierza, Kinga Frydecka, Gabriela Beata Woźniak

J. Ecol. Eng. 2019; 20(1):138-144

DOI: https://doi.org/10.12911/22998993/93867

Abstract

Article (PDF)

■ Stats

Exchange of Carbon Dioxide Between the Atmosphere and the Maize Field Fertilized with Digestate from Agricultural Biogas Plant

Robert Czubaszek

J. Ecol. Eng. 2019; 20(1):145-151

DOI: https://doi.org/10.12911/22998993/93798

Abstract

Article (PDF)

I≝ Stats

Effect of Vermicomposting on the Concentration of Heavy Metals in Soil with Drill Cuttings

Justyna Kujawska, Katarzyna Wójcik-Oliveira

J. Ecol. Eng. 2019; 20(1):152-157

DOI: https://doi.org/10.12911/22998993/93868

Abstract

Article (PDF)

■ Stats

The Research of Ammonium Concentrations in City Stocks and Further Sedimentation of Ion-Exchange Concentrate

Myroslav Malovanyy, Halyna Sakalova, Tamara Vasylinych, Rostyslav Kryklyvyi

J. Ecol. Eng. 2019; 20(1):158-164

DOI: https://doi.org/10.12911/22998993/93944

Abstract

Article (PDF)

Stats

Gastropod Diversity in Mangrove Forests of Mojo Village, Ulujami District, Pemalang Regency, Indonesia

Sri Puryono, Suryanti Suryanti J. Ecol. Eng. 2019; 20(1):165–173

DOI: https://doi.org/10.12911/22998993/93940

Abstract

Article (PDF)

Stats

Application of Equisetum hyemale in Constructed Wetland: Influence of Wastewater Dilution and Contact Time

Febri Eko Wahyudianto, Nur Indradewi Oktavitri, Sucipto Hariyanto, Dhila Nur Maulidia

J. Ecol. Eng. 2019; 20(1):174-179

DOI: https://doi.org/10.12911/22998993/93941

Abstract

Article (PDF)

Stats

Method of Prediction the Stream Flows in Poorly Gauged and Ungauged Basins

Inna Pivovarova, Vadim Kuzmin, Kirill Shemanaev, Daria Sokolova, Artur Batyrov, Ngoc Anh Tran, DinhKha Dang

J. Ecol. Eng. 2019; 20(1):180-187

DOI: https://doi.org/10.12911/22998993/94915

Abstract

Article (PDF)

State

Analysis and Modeling the Streambed Evolution After the Check Dam Restoration: the Case of Krzczonówka Stream

Marta Anna Łapuszek

J. Ecol. Eng. 2019; 20(1):188-196

DOI: https://doi.org/10.12911/22998993/93872

Abstract

Article (PDF)

Stats

Toxic Elements in Mountain Soils (Little Beskids, Polish Carpathians)

Andrzej Jaguś, Mariusz Skrzypiec

J. Ecol. Eng. 2019; 20(1):197-202

DOI: https://doi.org/10.12911/22998993/92694

Abstract

Article (PDF)

Stats

Soil Quality under Agroforestry Trees Pattern in Upper Citarum Watershed, Indonesia

Asep Mulyono, Abraham Suriadikusumah, Rachmat Harriyanto, Muhammad Rahman Djuwansah

J. Ecol. Eng. 2019; 20(1):203-213

DOI: https://doi.org/10.12911/22998993/93942

Abstract

Article (PDF)

M Stats

Soils of Buffer Zones as a Source of Nitrogen Compounds

Małgorzata Krasowska

J. Ecol. Eng. 2019; 20(1):214-219

DOI: https://doi.org/10.12911/22998993/93873

Abstract

Article (PDF)

Stats

Consideration of Ecological Factors in Compulsory Purchase of Land when Placing Objects of Transport Infrastructure

Alina Lizunova

J. Ecol. Eng. 2019; 20(1):220-227

DOI: https://doi.org/10.12911/22998993/94171

Abstract

Article (PDF)

Stats

D: 1 111 D 1 1 2 D 5 C1 D 11

Volume 20, Issue 1, January 2019, pages 174–179 https://doi.org/10.12911/22998993/93941 Received: 2018.07.06 Revised: 2018.08.03 Accepted: 2018.09.15 Available online: 2018.11.01

Application of *Equisetum hyemale* in Constructed Wetland: Influence of Wastewater Dilution and Contact Time

Febri Eko Wahyudianto^{1*}, Nur Indradewi Oktavitri¹, Sucipto Hariyanto², Dhila Nur Maulidia¹

- ¹ Study Program of Environmental Engineering, Faculty Science and Technology, Universitas Airlangga, Indonesia
- ² Study Program of Biology, Faculty Science and Technology, Universitas Airlangga, Indonesia
- * Corresponding author's e-mail: febri.eko.w@fst.unair.ac.id

ABSTRACT

In the present study, the systematic approach to evaluate potency of *Equisetum hyemale* in constructed wetland, bio-degradation and adsorption of TSS, COD, phosphate, and LAS were described. The overall objective of the study was to determine the ability of *Equisetum hyemale* to remove pollutants in laundry waste water in several percentage of dilution and contact time. This research used 4 groups of *Equisetum hyemale* in each reactor. *Equisetum hyemale* was planted in the richest nutrient of soil. The laundry waste water was contacted in batch system. The *Equisetum hyemale* removed TSS, COD, Phosphate, LAS until 90% in variation of waste water dilution after 2 days of contact. *Equisetum hyemale* showed best performance in 100% of laundry waste water. It was observed that 4 days of contact time were optimal for removing pollutants in laundry waste water. The *Equisetum hyemale* removed TSS, COD, Phosphate, LAS up to 90% in variation of contact time.

Keywords: xonstructed wetlands, Equisetum hyemale, batch system

INTRODUCTION

Wastewater is an environmental issue which has always been the focus of the environmental management. It could not be separated from the urban development which is rapidly increasing especially in the developing countries. Along with the increasing of population, unavoidable environmental consequences occur. One of the many threats for the environment is from the laundry activities, which could come from both domestic and commercial laundries. In general, the laundry procedure uses detergents as a material to clean clothes and fabrics. The procedures generate the wastewater which contains phosphate, surfactant, grease, total suspended solid, organic material contents [Sawadogo et al., 2014]. High concentration of nitrogen and phosphate parameters in the water source causes eutrophication and unwanted odor [Shao, et al., 2014]. The surfactant content can increase the bacteria population while linear alkyl benzene sulfonate (LAS) that is found

in laundry waste water can become a carcinogenic substance [Sumisha et al., 2015].

The effort to decrease the laundry waste impact is by conducting the laundry wastewater treatment. The Laundry wastewater treatment methods that can be performed involve coagulation, flocculation, adsorption, filtration, oxidation, biological treatment [Sumisa et al., 2015; Kim et al., 2005]. One of the biological treatments that can be used for laundry wastewater treatment is constructed wetlands (CWs). CWs is a treatment plant that has some benefits, including ease of application, low energy use, and low operational costs [Wu et al., 2015; Timotewos et al., 2017]. These factors show that CWs can be applied in densely populated and even in the developing areas.

The treatment process in CWs is not fixated only on biological treatment such as pollutant absorption by plants or microorganism. In CWs, other treatment processes occur as well, for example sedimentation, filtration, adsorption, precipitation [Wu et al., 2014; Wu et al., 2015]. These processes can increase the pollutant elimination that occurs in the CWs unit. The use of CWs for waste water treatment can be affected by a few factors, which include plants species, hydraulic retention time, medium type, temperature, dissolved oxygen, and loading rate [Gosh and Gopal, 2010; Meng et al., 2014; Liu et al., 2016].

On the basis of these factors, in this research the plant used for laundry wastewater treatment was *Equisetum hymale* which has the ability to grow fast and well (Australian Weed Management, 2003). Aside from that this research aimed at measuring the pollutant removal efficiency in laundry waste water with dilution and detention time in CWs unit.

MATERIALS AND METHODS

The laundry wastewater was collected from commercial laundry at Jl. Sutorejo, Surabaya City, Indonesia. The volume of laundry wastewater was 20L. The characteristics of wastewater were described in Table 1.

The batch experiments reactors used 40 L pots with the length, width, and height of 80cm, 20 cm, and 25 cm respectively. The composition of media in the reactor consisted of 3 cm gravel (ϕ 20 mm), 3 cm sand (ϕ 0.4–2 mm), and 15 cm of soil and 4 group of *Equisetum hymale* as shown in Figure 1. Each reactor had 4 variations with 2 replications.

The implementation of laundry wastewater treatment was conducted in 2+stage experiments. The first stage was treating the laundry waste water with dilution variation. The laundry wastewater was diluted with 100%, 80%, 60%, 40%, and 20% concentration. The diluted wastewater then was inserted in CWs reactor by a batch system in 2 days of contact time and then the samples were collected to analyze the TSS, COD, phosphate, and LAS parameters. The results obtained from the first stage were subjected to ANOVA to determine the concentration that would be used in the second stage.

Table 1. Characteristic of Laundry Wastewater

Parameter	Unit	Concentration
TSS	mg/l	641.00
COD	mg/l	876.92
Phosphate	mg/l	10.42
MBAS	mg/l	47.54

The implementation of the second stage was conducted with contact-time variation. Time contact was arranged as 1, 2, 3, 4, and 5 days. The laundry wastewater was inserted into CWs reactor correspond to the variation planned by the batch system. The samples were collected corresponding to the detention time variation and were analyzed for the TSS, COD, phosphate and anionic surfactant parameters value. The results obtained from the parameters analysis were subjected to ANOVA to find the optimum time in laundry wastewater treatment by CWs.

The water quality analysis was conducted for the TSS, COD, Phosphate, LAS parameters. Each parameter was analyzed corresponding to the following procedures [APHA, 2005]:

- Gravimetric analysis to determine the TSS value, dried at 103–105 °C (2540 D),
- Titrimetric analysis with closed reflux to determine the COD value (5220 C),
- Stannous Chloride analysis to determine the phosphate value (4500-P D),
- Anionic surfactant as MBAS to determine the LAS value (5540 C).

The calculation of the pollutant removal efficiency was conducted by comparing the initial concentration value (C_d) and final concentration (C_o) corresponding to the following equation [Dębska et al., 2015]:

$$\%removal = \left(1 - \frac{Co}{Cd}\right)x \ 100\% \tag{1}$$

RESULT AND DISCUSSION

Influence of waste water dilution

The results of removal efficiency for TSS, COD, phosphate and LAS parameters using *Equisetum hymale* with wastewater variation in CWs were presented in Figure 2. These results showed that the TSS removal efficiency was between 34–93%. COD was between 74–95%, phosphate was between 29–90%, and LAS was between 95–99%. The results proved the ideal performance of CWs unit.

The TSS removal efficiency in the CWs using *Equisetum hymale* ranged between 34–93%. The highest TSS removal was shown with 80% wastewater dilution with the removal efficiency up to 93%. That result correlated with the prior research, where the TSS removal using CWs to

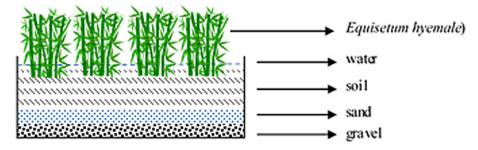


Figure 1. Schematic of reactor

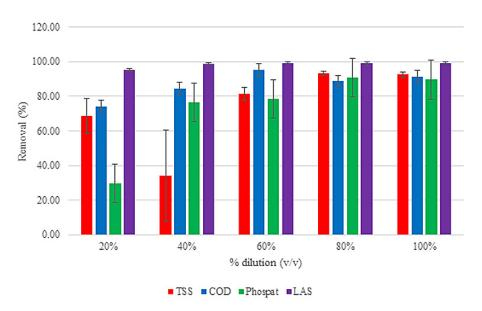


Figure 2. Effect of Dilution on the Efficiency TSS, COD, Phospates and LAS removal in CWs

treat laundry wastewater was up to 83% [Davison et al., 2005], while in Abdel-Shafy [2009] research for treating grey water could reduce the TSS concentration up to 94%. The CWs using *Equisetum hymale* for TSS removal occurred because the solid particles were trapped into the media, which are soil, sand, and gravels.

The COD removal efficiency in the CWs unit using Equisetum hymale ranged between of 74–95%. The highest COD removal was shown with 60% wastewater dilution with the removal efficiency up to 95%, which has no significant change with 100% wastewater dilution. The research by Puchlik [2016] showed that with CWs unit, it could reduce the COD up to 79.3% by using common reed (Pragmites australis), while in the Debska et al. [2015] research, the domestic wastewater treatment using CWs unit could reduce the COD value by up to 94%. The result of laundry wastewater treatment using CWs with Equisetum hymale had a little bit higher of removal value than the previous similar studies. The COD removal in CWs happened because of the soil,

sand, and gravel media which caused a filtration mechanism to remove organic matter. Apart from that the media could produce a bio-film which could increase the removal of organic matters.

The phosphate removal in the CWs using Equisetum hymale with variation of wastewater dilution ranged between 30–91%, where the phosphate content value was up to 1.14–10.7 mg/l. The highest phosphate removal was shown with 80% wastewater dilution. The removal efficiency result in CWs with Equisetum hymale showed a quite high efficiency compared with Dębska et al. [2015] research where they used common reed, where the result obtained was up to 86.1–88.4%. The phosphate removal process in CWs happened because of the media adsorption, sedimentation of microorganism activities, and the uptake process by the plants [Luca et al., 2017; Prodanovic et al., 2017].

The Linear Alkyl Sulfonate (LAS) removal in the CWs with *Equisetum hymale* was between 95–99%. The highest removal was shown at 100% concentration of wastewater, where LAS

concentration was 16.96 mg/l. These results showed that *Equisetum hymale* could treat the laundry wastewater directly without dilution. The treatment using CWs with *Equisetum hymale* has higher capability of LAS removal efficiency than exhibited in Pucci et al., [2010] research, where they used *Phragmites australis* and the result obtained was only up to 84%.

On the basis of the efficiency results obtained from TSS, COD, phosphate, and LAS parameters, it could be found that a CWs unit using *Equisetum hymale* has the capability of treating the laundry wastewater with the 100% concentration of waste compounds.

Influence of detention time

This research also was conducted to find the influence of detention time on the removal efficiency of TSS, COD, phosphate, and LAS parameters in the CWs using *Equisetum hymale*. The influence of detention time was conducted with variation of the detention time, which were 1, 2, 3, 4, and 5 days, respectively. The results from the laundry wastewater treatment using the CWs with *Equisetum hymale* by the detention time variation were expressed in Figure 3. The results showed the the removal of TSS parameter ranged between 2.88–12.5%, COD ranged between 53.57–95.12%, phosphate between 95.49–99.32%, and LAS between 99.16–99.76%.

The highest TSS removal by the influence of detention time variable was 12.5% which was obtained in 3 days of detention time. Suspended particles could be removed by the media in CWs using *Equisetum hymale* plants, which were sand

and soil. It was caused by the media, which was one of the important parts as filter.

The COD removal in a CWs using *Equise-tum hymale* with variation of detention time had the highest efficiency in 4 days of detention time, reaching 85.12%. The removal of organic matter such as COD in a CWs system could be caused by the filtration mechanism on the media's surface and the microbiology activities which resided in the media [Qin and Chen, 2016]. In Sultana *et al.*, [2015] research it was shown that in 1 day detention time, it could reduce the COD value by up to 91%. Meanwhile, in Merino-Solís *et al.*, [2016] research, they showed that the COD removal efficiency was up to 32% with 2 days of detention time.

The phosphate removal in a CWs unit using Equisetum hymale with variation of detention time showed a very high removal efficiency, which was up to 95.49–99.32% and the highest removal was in 4 days of detention time. Detention time has influence on the removal process, which was caused by a few removal mechanisms of CWs. The phosphate removal mechanism could be caused by the media's adsorption, sedimentation, the uptake process by the plants, and microorganism activities, which all were the processes that occurred for the phosphate removal in a CWs unit [Luca et. al., 2017; Prodanovic et. al., 2017].

The LAS removal efficiency obtained in CWs using *Equisetum hymale* with variation of detention time was 99.16–99.76%. This result showed a very high level of removal. Each variation has the efficiency value that was relatively equal amounting to 99%. This showed that the LAS removal process was optimal in this research. The highest removal was up to 99.76% which occurred in a

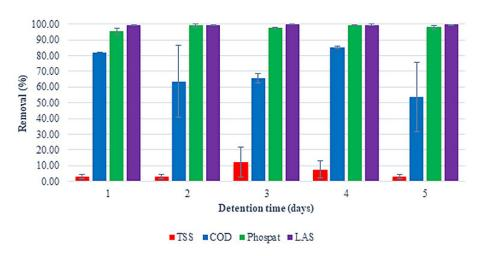


Figure 3. Effect of Detention Time on Efficiency of TSS, COD, Phosphate and LAS removal in CWs

CWs with 5 days detention time. In the research by Thomas *et al.*, [2017], it was mentioned that plants utilization in wastewater treatment could increase the removal efficiency of a CWs unit.

The laundry wastewater treatment with CWs using *Equisetum hymale* had optimal value in 4 days of detention time. This result was based on the efficiency analysis of TSS, COD, phosphate, and LAS parameters.

CONCLUSION

The *Equisetum hyemale* removed TSS, COD, Phosphate, LAS until 90% in variation of wastewater dilution after 2 days of contact. *Equisetum hyemale* showed the best performance in 100% of laundry waste water. The optimal contact time for removal of pollutants in laundry wastewater was 4–5 days. The *Equisetum hyemale* removed TSS, COD, Phosphate, LAS up to 90% in variation of contact time.

Acknowledgements

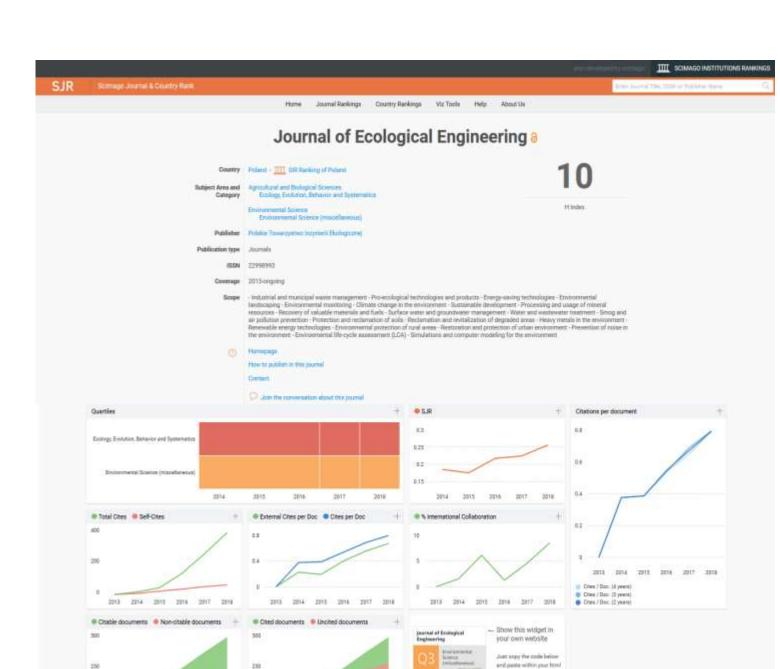
This study was supported by Faculty of Science and Technology, Universitas Airlangga 2017 (SP POPA 628/UN3.6/KU/2016).

REFERENCES

- Abdel-Shafy, H. I., El-Khateeb, M. Regelsberger, El-Sheikh, R., Shehata, M., 2009. Integrated Systemfor the Treatment of Blackwater and Greywater via UASB and Constructed Wetland in Egypt. Desalination and Water Treatment, 8(1–3), 272–278.
- APHA, 2005. Standart Methods for The Examination of Water & Wastewater. American Public Health Association.
- 3. Davison, L., Headly, T., Pratt, K. 2005. Aspect of Design, Structure, Performance and Operation of reed beds eight year experience in Northeastern New South Wales, Australia, Water Science Technology, 51(10), 129–138.
- 4. Jóźwiakowski K., Bugajski P., Kurek K., de Carvalho M., Almeida M.A., Gajewska M., Siwiec T., Borowski G., Czekała W., Dach J., Gajewska M. 2018. The efficiency and technological reliability of biogenic compounds removal during long-term operation of a one-stage subsurface horizontal flow constructed wetland. Separation and Purification Technology, vol. 202, 216-226.
- 5. Gosh, D., Gopal, B., 2010. Effect of Hydraulic

- Retention Time on the Treatment of Secondary Effluent in a Subsurface Flow Constructed Wetland. Ecological Engineering, 36(8), 1044–1051.
- Kim, T. H., Park, C., Kim, S., 2005. Water Recycling from Desalination and Purification Process of Reactve Dye Manufacturing Industry by Combined Membran Filtration. Journal of Cleaner Production, 13(8), 779–786.
- Luca, G.A.D., Maine, M.A., Mufarregem M.M., Hadad, H.R., Pedro, M.C., Sánchez, G.C., Caffaratti, S.E., 2017. Phosporus distribution pattern in sediments of natural and constructed wetlands. Ecological Engineering, 108, 227–233.
- 8. Liu, H., Hu, Z., Zhang, J., Ngo, H.H., Guo, W., Liang, S., Fan, J., Lu, S., Wu, H., 2016. Optimization on Supply and Distribution of Dissolved Oxygen in Constructed Wetlands: A Review. Bioresource Technology, 214, 797–805.
- Merino-Solís, M.L., Villegas, E., Anda, J., López-López, A., 2015. The Effect of the Hydraulic Retention Time on the Performance of an Ecological Wastewater Treatment System: An Anaerobic Filter with a Constructed Wetland. Water, 7, 1149–1163.
- Meng, P., Pei, H., Hu, W., Shao, Y., Li, Z., 2014. How to Increase Microbial Degradation in Constructed Wetlands: Influencing Factor and Improvement Measures. Bioresource Technology, 157, 316–326.
- 11. Prodanovic, V., Hatt, B., McCarthy, D., Zhang, K., Deletic, A., 2017. Green walls for greywater reuse: Understanding the le of media on pollutant removal. Ecological Engineering, 102, 625–635.
- 12. Puchlik, M., 2016. Application of Constructed Wetlands for Treatment of Wastewater form Fruit and Vegetable Industry. Journal of Ecological Engineering, 17(1), 131–135.
- 13. Qin, R., Chen, H,. The Procession of Constructed Wetland Removal Mechanism of Pollutants. 4th International Conference on Mechanical Materials and Manufacturing Engineering (MMME 2016), Atlantis Press, 568–570.
- 14. Sawadogo, B., Sou, M., Hijikata, N., Sangare, D., Maiga, A. H., dan Funamizu, N., 2014. Effect of Detergents from Greywater on Irrigated Plants: Case of Okra (Abelmoschus esculentus) and Lettuce (Lactuca sativa) Journal of Arid Land Studies, 24(1), 117–120.
- 15. Shao, Y., Pei, H., Hu, W., Chanway, C. P., Meng, P., Ji, Y., dan Li, Z., 2014. Bioaugmentation In Lab Scale Constructed Wetland Microcosms For Treating Polluted River Water And Domestic Wastewater In Northern China. Journal International Biodeterioration & Biodegradation, 95(A), 151–159.
- Sultana, M., Mourti, C., Tatoulis, T., Akratos, C. S.,
 Effect of Hydraulic Retention Time, Temperature, and Organic Load on a Horizontal Subsur-

- face Flow Constructed Wetland Treating Cheese Whey Wastewater. Journal of Chemical Technology and Biotechnolog, 91(3),726–732.
- 17. Sumisha, A., Arthanareeswaran, G., Thuyavan, Y. L., Ismail, A. F., Chakraborty, S., 2015. Treatment of Laundry Wastewater Using Polyethersulfone/ Polyvinylpyrollidone Ultrafiltration Membranes. Ecotoxicology and Environmental Safety, 121(2015), 174–179.
- 18. Thomas, R., Gough, R., Freeman, C., 2017. Linear Alkylbenzene Sulfonat (LAS) Removal in Constructed Wetlands: The Role of Plants in the Treatment of a Typical Pharamaceutical and Personal Care Product. Ecological Engineering, 106(2017), 415–422.
- Timotewos, M.T., Kassa, K., Reddythota, D., 2017.
 Selection of Mesocosm to Remove Nutrients with Consructed Wetlands. Journal of Ecological Engineering, 18(4), 42–51.
- Wu, S., Kuschk, P., Brix, H., Vymazal, J., Dong, R., Development of Constructed Wetlands in Performance Intensification for Wastewater Treatment: A Nitrogen and Organic Matter Targeted Review. Water Research, 57(2014), 40–55.
- 21. Wu, H., Zhang, J., Huu, H. Ngo., Wenshan, G., Hu, Z., Liang, S., Fan, J., Liu, H., 2015. A Review on the Sustainability of Constructed Wetlands for Wastewater Treatment: Design and Operation. Bioresource Technology, 175(2015), 594–601.



2015 2014 2015 2016 2017 2016

2013 2014 2019 2016 2017 2018