journal of Ecological Engineering (JEE) is a peer-reviewed international journal that publishes original research articles in all areas of environmental engineering.

Visit ITEMS



Current issue

Volume 20, Issue 11, 2019

Coated NPK Fertilizer Based on Citric Acid-Crosslinked Chitosan/Alginate Encapsulant

Vince St.D. Mesias, Anne Bernadette S. Agu, Precious japheth L. Benablo, Chun-Hu Chen, David jr P Penalosa

J. Ecol. Eng. 2019: 20(11):1-12

DOI: https://doi.org/10.12911/22998993/113418

(i) Abstract

(3) Article (PDF)

IM Stats

4

Mercury Content in Upper Layers of Soils from the Areas with Various Impacts of Anthropogenic Pressure

Marcin J. Małuszyński. Piotr Dąbrowski, Ilona Małuszyńska

J. Ecol. Eng. 2019: 20(11):13-17

DOI: https://doi.org/10.12911/22998993/113416

Abstra

Artide (PDF)

im Stats

Biosorption of Heavy Metals from Synthetic Wastewater by Using Macro Algae Collected from Irani Marshlands

Shamaa Bahaa, israa Abdulwahati Al-Baldawi, Safaa Rasheed, Siti Rozaimah Sheikh Abdullah


J. Ecol. Eng. 2019: 20(11):18-22

DOI: https://doi.org/10.12911/22998993/113415

D Abstract

M Article (PDF)

See Stats

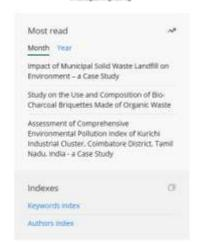


=





Polich Society of Ecological Engineering



=



Editorial Office and Publisher

Editorial Office:

Lublin University of Technology Environmental Engineering Faculty Nadbystrzycka 408 St. 20-618 Lublin POLAND

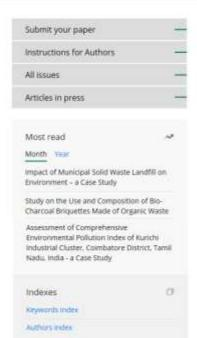
e-mail: office@jeeng.net

Publisher:

Polish Society of Ecological Engineering (PTIE) Branch of PTIE in Lublin Nadbystrzycka 40B St. 20-61B Lublin POLAND

Co-publisher:

Scientific Publishing House Lazurowa 26/1 St. 20-781 Lublin POLAND





Editorial Board

Gabriel Borowski - Lublin University of Technology, Faculty of Environmental Engineering, Poland e-mail: g.borowski@gotlub.pl

SCIENTIFIC BOARD MEMBERS:

Maria de Fátima Nunes de Carvalho - Polytechnic Institute of Beja, Portugal

Myroslav S. Malovanyy - Lviv Polytechnic National University, Ukraine

Maria Cristina Lavagnolo - University of Padova, Italy

Antonio Joao Carvalho de Albuquerque - University of Beira Interior, Covilhã, Portugal

Sameh Alsaqoor - Tafila Technical University, Jordan

Süer Anaç - Ege University, Izmir, Turkey

Rune Bakke - University College of Southeast Norway, Norway

Nelson Barros - University of Fernando Pessoa, Porto, Portugal

Zhihong Cao - Institute of Soli Sciences, Chinese Academy of Sciences, Nanjing, China

Aneta Czechowska-Kosacka - Lublin University of Technology, Poland

Magdalena Gajewska - Gdańsk University of Technology, Poland

Joan Garcia - Polytechnic University of Catalonia, Barcelona, Spain

Hassimi Abu Hasan - National University of Malaysia

Faruque Hossain - New York University, New York, USA

Katarzyna Ignatowicz - Białystok University of Technology, Poland

Krzysztof Jóźwiakowski - University of Life Sciences in Lublin, Poland

Aleksander Kiryluk - Bialystok University of Technology, Poland

Michał Kopeć - University of Agriculture in Kraków, Poland

Joanna Kostecka - University of Rzeszów, Poland

Jana Kotovicová - Mendel University in Brno, Czech Republic

Peter Kováčík - Slovak University of Agriculture (SUA) in Nitra, Slovak Republic

Grzegorz Kusza - Opole University, Poland

Fabio Masi - IRIDRA S.r.i., Florence, Italy

Yurij A. Mazhaysky - Ryazan State Agricultural Academy, Ryazan, Russia

Álvaro Monteiro - University of Fernando Pessoa, Porto, Portugal

Adam M. Paruch - Norwegian Institute for Agricultural and Environmental Research - Bioforsk, Norway

Lucjan Pawłowski - Lublin University of Technology, Poland

Ryszard Pokladek - Wrociaw University of Environmental and Life Sciences, Poland

Katerina Pozachenyuk - Taurida National V.I. Vernadsky University, Ukraine

Harsha Ratnaweera - Norwegian Institute for Water Research - NIVA, Oslo, Norway.

Czesława Rosik-Dulewska - Opole University, Poland

Hynek Roubik - Czech University of Life Sciences Prague, Czech Republic

Pavel Ryant - Mendel University in Brno, Czech Republic

Heralt Schöne - Neubrandenburg University of Applied Sciences, Germany

László Simon - University College of Nyíregyháza, Hungary

Elžbieta Skorbilowicz - Białystok University of Technology, Poland

Vladimir Soldatov - National Academy of Sciences of Belarus, Minsk, Belarus

Jung-Jeng Su - National Talwan University, Taipei, Talwan

Agata Szymańska-Pulikowska - Wrocław University of Environmental and Life Sciences, Poland

Alexander Tsyganov - Belarusian State Agricultural Academy, Gorki, Belarus

Tomasz Tymiński - Wrociew University of Environmental and Life Sciences, Poland

Sylvia Waara - Halmstad Univesity, Sweden

Andrzej Wac-Włodarczyk - Lublin University of Technology, Poland

Raoul Weiler - University of Leuven, Belgium

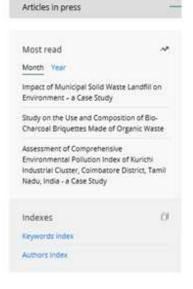
Józefa Wiater - Białystok University of Technology, Poland

Barbara Wiśniowska-Kiellan - University of Agriculture in Kraków, Poland

Xiaoping Zhu - Hunter College of The City University of New York, USA

CONSULTING EDITORS:


Izolda Gorgol - Department of Applied Mathematics, Lublin University of Technology, Poland Szymon Obrusiewicz - Faculty of Environmental Engineering, Lublin University of Technology, Poland Submit your paper Instructions for Authors All issues







=





Effect of Stormwater System on the Receiver

In Article (PDF)

Melina Sáenz, Tamara Borodulina, Linda Diaz, Carlos Banchon

Roman Babko, Joanna Szużyk-Geplak, Yaroslav Danko, Sylwia Duda, Marina Kirichenko-Babko, Grzegorz Łagód

J. Ecol. Eng. 2019; 20(6):52-59

j. Ecol. Eng. 2019; 20(6):44-51

El Alestraco

DOI: https://doi.org/10.12911/22998993/109433

DOE: https://doi.org/10.12911/22998993/108699

In abstract In Article (PDF)

Kinetics of Phosporus Removal From Laundry Wastewater in Constructed Wetlands with Equisetum hymale

Febri Eko Wahyumanto, Nur Indradewi Oktavitri, Sucipto Hariyanto

j. Ecol. Eng. 2019: 20(6):60-65

DOI: https://doi.org/10.12911/22998993/108919

In Abstract

In Article (PDF)

M Stats

im Stats

M Stats

Fish Pass Functionality in Relation to the Dynamics of Hydrological Conditions in the Upper Course of the River Iskar (Case Study) Siviya Petkova, Emil Kanev, ina Dimitrova, Dimitar Kisliakov, Eliza Utunova J. Ecol. Eng. 2019; 20(6):66-72 DOI: https://doi.org/10.12011/22998993/108918 (d) Abstract (D) Article (PDF) lat Stats Effect of the Nile aguifer lithological characteristics on groundwater chemistry in Assiut Governorate, Egypt Hussein Ali Saleem, Mohamed Ragaie El-Tahlawi, Mohamed Abo-Alkassem, Gamal Yehya Boghdadi J. Ecol. Eng. 2019; 20(6):73-83 DOI: https://doi.org/10.12911/22998993/108701 Abstract (Article (PDF) IM Stats Reduction of Odor Nuisance from the Composting Process Monika Galwa-Widera, Anna Kwarciak-Koolowska t. Ecol. Eng. 2019: 20/6/:84-89 DOI: https://doi.org/10.12911/22998993/108698 Abstract (A Article (PDF) IM Stats Understanding the Synergic Corrosion Issues with Regard to the Water Treatment Station Renata Katarzyna Włodarczyk, Klaudiusz Malek J. Ecol. Eng. 2019; 20(6):90-96 DOE: https://doi.org/10.12911/22998993/108697 In Article (PDF) IM. Stats Biogas Production from Raw Digestate and its Fraction Wojciech Czekala J. Ecol. Eng. 2019; 20(6):97-102 DOE: https://doi.org/10.12911/22998993/108653 M. Abstract. D. Article (PDF) im Stats Identification and Characterization of Potential Feedstock for Biogas Production in South Africa Nathaniel Sawyerr, Cristina Trois, Tilahun Workneh J. Ecol. Eng. 2019; 20(6):103-116 DOI: https://doi.org/10.12911/22998993/108652 M. Stats **B** Abstract Article (PDF) Cellular Automata Markov Method, An Approach for Rice Self-Sufficiency Projection Dewayany Sutrisno, Wiwin Ambanwulan, Irmadi Nahib, Turmudi Turmudi, Jaka Suryanta, Rizka Windiastuti, Priyadi Kardono J. Ecol. Eng. 2019; 20(6):117-125 DOI: https://doi.org/10.12911/22998993/108651 (Article (PDF) M State Influence of Water Hardness on the Effectiveness of Coagulation of Humic Compounds Jadwiga Teresa Kaleta, Alicja Puszkarewicz J. Ecpl. Eng. 2019; 20(6):126-134 DOI: https://doi.org/10.12911/22998993/108650 M Abstract Article (PDF) M. Stats Assessing the Presence of Heavy Metals in the Area of Glloogoc (Kosovo) by Using Mosses as a Bioindicator for Heavy Metals Naser Bajraktarı, ilir Morina, Skender Demaku J. Ecol. Eng. 2019; 20(6):135-140 DOI: https://doi.org/10.12911/22998993/108639 M Stats Di Abstrect D Article (PDF) Cavitation-Reagent Technology for Water Purification of Pools and Water Parks ivan Aftanaziv. Lilija Shevchuk, Myroslav S. Malovanyy, Lesya Strutynska, igor Samsin J. Ecol. Eng. 2019; 20(6):141-152 DOI: https://doi.org/10.12911/22998993/108638 M Abstract Article (PDF) M Stats

A Study of the Smallholder Coffee Agroindustry Sustainability Condition Using the Life Cycle Assessment Approach in Bengkulu Province, Indonesia Hamdan Hamdan, Arias Mittah Yausi, Meka Syahbana Rusii, Eman Rusiiadi Rusbadi J. Elosi. Eng. 2019; 2006;159-160 DOI: https://doi.org/10.12911/22168993/108636 th Abitract 89 Article (POF) Evaluation of the Interaction Among Microalgae Spirulina sp. Plastics Polyethylene Terephthalate and Polypropylene in Freshwater Environment Adlan Khortoni, Suktrano Anggoro, Sudamo Sudamo 5. Etcs: Eng. 2019; 2006;161-178 DOI: https://doi.org/10.12911/22000003/108837 Mr. Stats Evaluation of the Effectiveness of the Coagulation Process in the Treatment of Wastewater from the Foundry Industry Paulina Dawczak, Manusz Dudolek J. Eusl. Eng. 2019: 20(6):174-176 DOI: https://doi.org/10.12911/22000093/108834 Abstract Di Amaia printi let from A Life Factor Approach to the Yield Prediction: a Comparison with a Technological Approach in Reliability and Accuracy Partic Visiodymynosych cylinosyd J. Stol. Eng. 2019: 20(6):177-183 DOI: 141ps://doi.org/10.125/11/22996955/106630 IR Ameleomet IR Aborract Set Store Biosorption of Chromium by Living Cells of Azotobacter S8, Bacillus subtilis and Pseudomonas aeruginosa using Batch System Reactor Setyo Budi Kurniawan, Muhammad Fasosi Immin, Igung Fitri Purwanti à Ecol. Eng. 2019: 20(6):184-188 DOI: https://doi.org/10.13011/22999995/100529 th Almorati The Activitie of DEL NE SOIS The Effect of Foliar Nutrition with Sulphur and Boron, Amino Acids on Morphological Characteristics of Rosette and Wintering Winter Rape (Brassica napus L.) Marek Gugala: Anna Skoraka: Krystyna Zarzecka J. Dool. Bryg. 2019; 20(6):190-197 DOI: https://doi.org/10.138/11/229989887188453 W. Stats Vulnerability of Rural Areas to Climate Change - Analysis of Similar Units in Terms of Spatial Conditions for Warmińsko-Mazurskie Voivodeship Hatartyna Kocur-Bera 1, Ecol. Eng. 2019; 2016;190-208 **901** https://doi.org/10.12911/22996993/109454 18 Abstract Ith: Article (POF) Mr. State Experimental and Theoretical Study for Wind Energy Unit Hanari Mehammad Atusamaha, Farah Dawoud j. Bool. Eng. 2019; 20(8):207-214 OOL PERSONALIZATIV2299999/109459 M ADDRESS. 35 Article (RDF) Mr State Challenges of Soil Resource Protection: A Case Study from Sitnica River Basin (Kosovo) Valtori Bytygi, ibrahim Ramadani, Tropike Agaji J. Ecol. Eng. 3019/ 2019:215-224 **901** https://doi.org/10.12911/22998993/109457 let State CR Attobact IR Article (PDP) Phenoi Bioscrption from Polluted Aqueous Solutions by Uliva Lactuca Alga Using Batch Mode Unit Mohammed Niuel Abbas, Scadal Mustafa Nichammed Al-Hermity, Zalokat Naji Abudi, Theira Atta (brahim 5 Ecol Eng 2019: 2000/225-235 DOI: https://doi.org/10.12911/22990993/109460 Implementation of Distributed Hydrological Modeling in a Semi-Arid Mediterranean Catchment "Azzaba, Morocco" Struadila Abdelmounim, Lahcen Benastridete, Isrrael Boudroo, Moured Agressy j. Erol. Eng. 2019: 20(6):236-254 DOI: https://doi.org/10.12911/22998993/109458 In Action (PDF) im Stats Electrodialytic Recovery of Ammonium and Phosphate Ions in Fertilizer Industry Wastewater by Using a Continuous-Flow Reactor Desiana Nurul Hikmawati. Arseto hekti Bagastyo, klas Warmadewanthi

M. State

ji Erint, Erig, 2019; 2000;255-263 DOI: https://doi.org/10.12911/22999993/109461

B Article (PDF)

Abstract

Volume 20, Issue 6, June 2019, pages 60–65 https://doi.org/10.12911/22998993/108919

Received: 2019.04.11 Revised: 2019.04.23 Accepted: 2019.05.06 Available online: 2019.05.20

Kinetics of Phosporus Removal from Laundry Wastewater in Constructed Wetlands with *Equisetum hymale*

Febri Eko Wahyudianto^{1*}, Nur Indradewi Oktavitri¹, Sucipto Hariyanto²

- ¹ Study Program of Environmental Engineering, Faculty Science and Technology, Universitas Airlangga, Surabaya 60115, Indonesia
- ² Study Program of Biology, Faculty Science and Technology, Universitas Airlangga, Surabaya 60115, Indonesia
- * Corresponding author's e-mail: febri.eko.w@fst.unair.ac.id

ABSTRACT

The objective of this study was to determine the capacity, process, and kinetics of phosphorus (PO_4 -P) nutrients pollutant removal in constructed wetlands with *Equisetum hymale* plants. This research was conducted by using a batch system constructed wetlands with detention time variation of 1–5 days and using gravel, sand, and soil as the media. The laundry wastewater used for this research was collected from commercial activity in Surabaya city. The results of this research showed that the removal efficiency of PO_4 -P using the constructed wetlands with *Equisetum hymale* was between the range of 95.49–99.43%. The removal process was done by screening-adsorption, and the sedimentation mechanisms from the media, and the biosorpsion by the plants was shown by the increasing content of PO_4 -P in soil and plants, which amounted to 14.80% and 9.23% respectively. The removal kinetics of PO_4 -P was according to the second-order model with value of $R^2 = 0.99$.

Keywords: constructed wetlands, kinetics, Equisetum hymale

INTRODUCTION

The issues in water pollution are caused not only by the amount of hazardous contents intake in the water but can also be caused by the nutrient pollutants that percolate into the water source. Phosphorus is one of the nutrients that could pollute the water in environment to the greatest extent, that could cause eutrophication in the water sources (Le Moal et al., 2019). The phosphorus contents that infiltrate into the water could be categorized as point source or non-point source. The example of phosphorus source that come from point source are the effluent of industrial or laundry and domestic activities, while non-point phosphorus sources could be found in the phosphorus diffusion process in agricultural activities (Di Luca et al., 2017; Vymazal, 2014). At present, laundry and domestic activities are the main phosphorus producers, especially in large cities in Indonesia because of the increasing population and few wastewater treatment plants.

The laundry and domestic wastewater need to be treated by reducing the nutrient which got into the water source. One of the efforts to treat laundry wastewater is by using the constructed wetlands concept (Vymazal, 2014). Constructed wetlands have a few benefits which are the low operational costs, easy and feasible operation, contribution to the improvement of the landscape aesthetics, and providing habitat for many other organisms (Meng et al., 2014; Yeh et al., 2015; Zhang et al., 2014; Jóźwiakowski et al., 2018). Those benefits could justifz the application of constructed wetlands for treating laundry wastewater in populous areas.

There are many other studies related to the use of constructed wetlands for treating wastewater, which aim at determining the compatible and suitable plants species for constructed wetlands unit. For example, the *Typha, Pragmites australis*, and *Sciprus* species can be used in treating domestic wastewater (Timotewos et al., 2017). On other hand, there are many factors that could

affect the process in constructed wetlands, such as the substrate type, substrate capacity, hydraulic load and retention time, water depth, and feeding mode in constructed wetlands (Meng et al., 2014; Sirianuntapiboon et al., 2006; Wu et al., 2015). Therefore, the aim of this research was to determine the capacity, process, and kinetics of phosphorus (PO₄-P) nutrients removal in constructed wetlands with *Equisetum hymale* plants.

MATERIAL AND METHODS

Constructed wetlands reactors

The constructed wetlands reactors consist of 10 reactors with variation of 5 different hydraulic retention times (each variation with 2 replications). The reactors were made of pots with length, width, and height of 80 cm, 20 cm, and 25 cm respectively, and the volume of 40 liters. The media composition in the constructed wetlands reactors consisted of gravel (\$\phi\$ 20 mm), sand (\$\phi\$ 0.4-2 mm), and soil with the height of each media amounting to 3 cm, 3 cm, and 15 cm, respectively. Each reactor consisted of 4 groups (each group comprised 150 plants) of Equisetum hymale plants, which was obtained from a nursery in East Java. The scheme of constructed wetlands is shown in Figure 1. The sampling point in this reactor was located 2.5 cm from the bottom of reactor and the water level was about 3 cm above media. The laundry wastewater used for this research was collected from commercial laundry in Surabaya city with characteristics shown in Table 1. The constructed wetlands reactors were placed inside a greenhouse available in Biology Department, Universitas Airlangga under normal conditions, without any lightning control.

Sampling and analysis

The samples were taken every day for 5 days, continuously, in a glass container and kept inside the cold-storage box at a temperature of 4°C before the analysis. The samples taken were analyzed for the PO₄-P content with chloride Stannous method which referred to the standard methods for examination of water and waste water 4500-PD (APHA, 2012) using spectrophotometer (Broco). Soil, plant's stems and roots used in this research were taken as random samples on day 5 to be analyzed for phosphorus content. The soil, stems, and roots were dried using an oven (Memmert, Germany) at a temperature of 105°C for 24 hours until the constant mass was achieved. The phosphorus content in soil and plants (mg/kg)was analyzed using P.Olsen method. The calculation of removal percentage could be calculated with the equation (1) (Olguín et al., 2017):

$$Removal(\%) = \frac{Inletconcentration - Outletconcentration}{Inletconcentration} \times 100\%$$
(1)

Batch kinetics experiment

Acclimatization of *Equisetum hymale* plants was conducted for 7 days after planting using tap water. The day after acclimatization, the water was drained to be replaced with the laundry wastewater until the media were submerged in the wastewater to about 3 cm above media. The kinetics attempt was conducted using batch method with retention time of 1, 2, 3, 4, and 5 days for each constructed wetland unit. First-order and second-order pollutant model equations could be used to find the kinetics model in the constructed wetlands with *Equisetum hymale* which was expressed in equation 2 and 3 (Farzadkia et al., 2015).




Figure 1. Constructed wetlands reactor

Table 1. Characteristic of laundry waste water

Parameters	Concentration	Effluent Standart*
Temperature (°C)	29–31	-
pН	6.9–7.6	6–9
Phospat	10.067	10
COD	861.54	250
TSS	1040	100
Surfactan Anionic	78.13	10

^{*} Regulation Governor East Java Indonesia No. 72/2013 concerning Waste Water Quality of Industry.

$$\frac{Si - Se}{HRT} = k_1 Se \tag{2}$$

According to the equation (2) S_i is the influent concentration (mg/L), S_e is the effluent concentration (mg/L), HRT is the retention time (day), and k_i is the first-order kinetics coefficient.

$$\frac{HRT}{F} = n \times HRT + m \tag{3}$$

According to the equation (3) E is the value of Si-Se/Si and n and m are the coefficients in which second-order coefficient (ks) is equal to $Si/m \times X$.

RESULT AND DISCUSSION

Nutrients removal capacity and process

The phosphorus removal capacity in constructed wetlands with *Equisetum hymale* was calculated with equation (1) by comparing the value between the initial concentration value and final

concentration value in each reactor with variation of retention time. The result of removal capacity analysis is as shown in Figure 2. The initial concentration value of PO₄-P (Si) in laundry wastewater used in this research 10.067 mg/L. The wastewater treatment using *Equisetum hymale* in constructed wetlands could decrease the PO₄-P final concentration (Se) to 0.049–0.454 mg/L with the removal efficiency up to 95.49–99.51%.

The results in Figure 2 showed that the highest PO₄-P removal capacity was at retention time of day 4, which was up to 99.51%. This value showed a higher result than one in the research by Di Luca (2017), in which the constructed wetlands could decrease phosphorus content to 70.5%. Constructed wetlands could reduce total phosphorus as well up to 79,5% in the case of treating artificial domestic wastewater (Gupta et al., 2016). By using green rooftop water recycling system, constructed wetlands could even reduce phosphorus to the maximum degree up to 92% (Ramprasad et al., 2017). The removal of PO₄-P in constructed wetlands was affected by the retention time of waste water treatment as well (Olguin et al., 2017; Wu et al., 2015). The results from this research showed that longer retention time could increase the removal capacity. The results obtained corresponded to the prior research that had been conducted, which related to the influence of detention time in which 4 days retention time did not only contribute to the maximum removal capacity but also could keep the removal capacity stable (Ghosh and Gopal, 2010).

The phosphorus nutrients removal process from laundry wastewater using constructed wetlands with *Equisetum hymale* was involved a few components that were found in the reactor, which

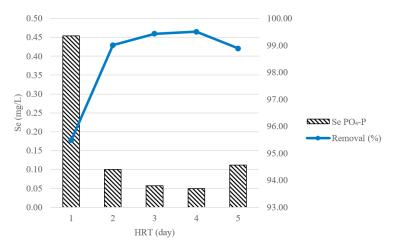


Figure 2. Removal capacity of phosphorus (PO₄-P) from constructed wetlands with Equisetum hymale

included the soil media and plants. The analysis results from the media and plants in constructed wetlands were expressed in Table 2. The table showed that the increase of the phosphorus content occurred in the soil and plants, both below the ground part such as the roots and the surface part such as the stems. The highest phosphorus concentration was shown in the stems of *Equisetum hymale* which was 15.35%; in soil was 14.80%; while in roots was 9.23%.

The phosphorus removal process that occurred in the plants and soil showed that the phosphorus in the laundry wastewater could be taken up by Equisetum hymale. Phosphorus itself is one of the macro-nutrients that is needed for the plants to support their growth (Abdolzadeh et al., 2010). Plants could adsorb PO₄-P that came from a dilution soaked into the soil through their roots by the diffusion mechanism (Smith, 2002). In turn, the PO₄-P removal that occurred in the constructed wetlands media, especially in the soil, could happen because of a few factors such as the bonds with organic matters and the media's alkalinity condition (Di Luca et al., 2017). Beside all those factors, the phosphorus removal in media was also possible because of adsorption process

Table 2. Phosphorus accumulation analysis in soil and plants

Parameter(s)	Unit	Before	After	Accumulation (%)
Soil	mg/kg	9.39	10.78	14.80
Plant (Above ground)	mg/kg	38.81	44.73	15.25
Plant (Below ground)	mg/kg	220.98	241.37	9.23

and sedimentation that occurred in constructed wetlands media (Merino-Solís et al., 2015). Therefore, constructed wetlands with *Equisetum hymale* could remove phosphorus by absorption, adsorption, and sedimentation mechanisms in the plants and media.

Kinetics model

In this kinetics study, two models used were first-order kinetic and second-order kinetic (grove model) models which are described in equation (2) and (3) (Farzadkia et al., 2015). Those two models were used to determine the tendency process that occurred in constructed wetlands with Equisetum hymale in reducing the PO₄-P content from laundry wastewater. The results of models from the batch experiment in constructed wetlands with Equisetum hymale were expressed in Figures 3 and 4. In Figure 3, the kinetics model from PO₄-P removal indicated the correlation between effluent concentration value (Se) and concentration reduction value (Si-Se) for each variation time (HRT). The results showed that the linear regression y= 16.819x + 1.8922 with regression coefficient (R^2) was 0.8569. In turn, in Figure 4, the second-order kinetic (grove model) gave linear regression of y = 1.0017x + 0.0268 with regression coefficient (R²) of 0.9999. With the results obtained, it could be determined that the PO₄-P removal process which occurred in constructed wetlands with Equisetum hymale had tendencies towards the second-order kinetic model. It indicated that the process was done chemically. The mechanism that occurred in PO₄-P removal in other studies indicated that phosphorus removal referred to the

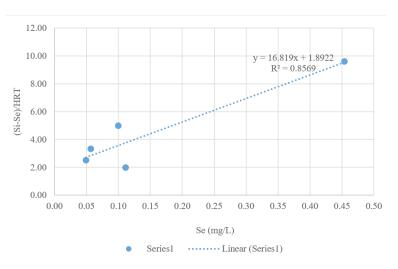


Figure 3. The first-order kinetic model

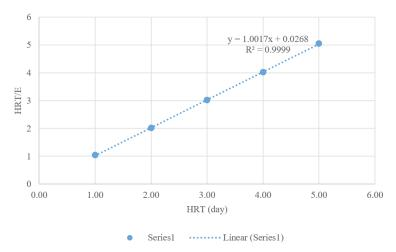


Figure 4. The second-order kinetic model (grove model)

second-order kinetic as well (Pérez et al., 2014). The second-order kinetic model could also be applied to the ammonium nitrogen removal using constructed wetlands (Zhu et al., 2011) and 17α -methyltestosterone removal with *Salvinia cucullata* (Adnan and Thanasupsin, 2016).

CONCLUSIONS

Constructed wetlands with Equisetum hymale could reduce the nutrients pollutant in the form of PO₄-P with the removal efficiency of up to 95.49–99.43%. The considered process involved screening-adsorption, sedimentation, and biosorpsion in Equisetum hymale plants and occurred by referring to the second-order kinetic model (R²> 0.9999).

Acknowledgements

This study was supported by Faculty of Science and Technology, Universitas Airlangga.

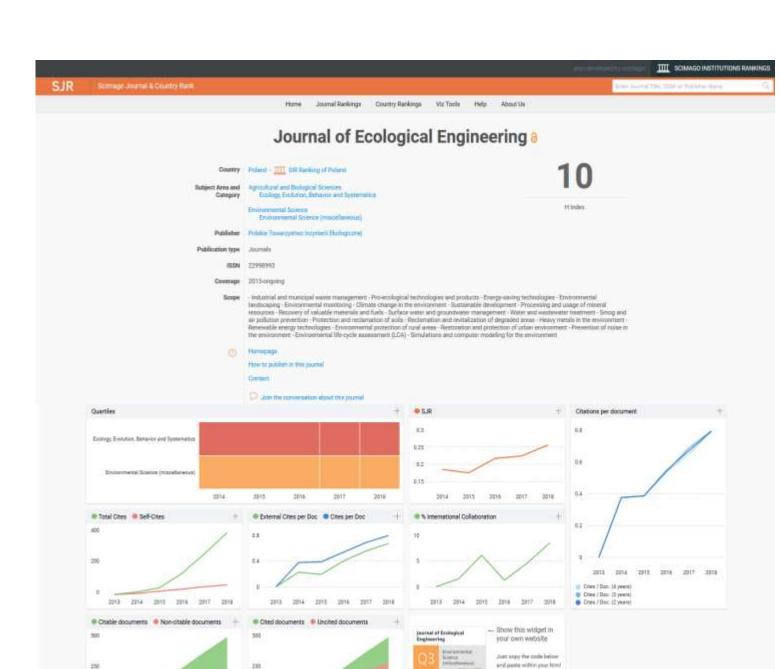
REFERENCES

- Abdolzadeh, A., Wang, X., Veneklaas, E.J., Lambers, H., 2010. Effects of phosphorus supply on growth, phosphate concentration and cluster-root formation in three Lupinus species. Annals of Botany. vol. 105, 365–374.
- 2. Adnan, F., Thanasupsin, S.P., 2016. Kinetic studies using a linear regression analysis for a sorption phenomenon of 17a-methyltestosterone by Salvinia cucullata in an active plant reactor. Environmental Engineering Research. vol. 21, 384–392.

- 3. APHA, 2012. Standard Methods for the Examination of Water and Wastewater, 21th ed. American Public Health Association, Washington DC, USA.
- 4. Di Luca, G.A., Maine, M.A., Mufarrege, M.M., Hadad, H.R., Pedro, M.C., Sánchez, G.C., Caffaratti, S.E., 2017. Phosphorus distribution pattern in sediments of natural and constructed wetlands. Ecological Engineering. vol. 108, 227–233.
- Farzadkia, M., Ehrampush, M.H., Mehrizi, E.A., Sadeghi, S., Talebi, P., Salehi, A., Kermani, M., 2015. Investigating the efficiency and kinetic coefficients of nutrient removal in the subsurface artificial wetland of Yazd wastewater treatment plant. Environmental Health Engineering and Management Journal. vol. 2, 23–30.
- 6. Ghosh, D., Gopal, B., 2010. Effect of hydraulic retention time on the treatment of secondary effluent in a subsurface flow constructed wetland. Ecological Engineering. vol. 36, 1044–1051.
- Gupta, P., Ann, T.W., Lee, S.M., 2016. Use of biochar to enhance constructed wetland performance in wastewater reclamation. Environmental Engineering Research. vol. 21, 36–44.
- 8. Jóźwiakowski K., Bugajski P., Kurek K., de Carvalho M., Almeida M.A., Gajewska M., Siwiec T., Borowski G., Czekała W., Dach J., Gajewska M. 2018. The efficiency and technological reliability of biogenic compounds removal during long-term operation of a one-stage subsurface horizontal flow constructed wetland. Separation and Purification Technology. vol. 202, 216–226.
- Le Moal, M., Gascuel-Odoux, C., Ménesguen, A., Souchon, Y., Étrillard, C., Levain, A., Moatar, F., Pannard, A., Souchu, P., Lefebvre, A., Pinay, G., 2019. Eutrophication: A new wine in an old bottle? Science of The Total Environment. vol. 651, 1–11.
- 10. Meng, P., Pei, H., Hu, W., Shao, Y., Li, Z., 2014. How to increase microbial degradation in constructed wetlands: Influencing factors and im-

- provement measures. Bioresource Technology. vol 157, 316–326.
- 11. Merino-Solís, M., Villegas, E., de Anda, J., López-López, A., 2015. The Effect of the Hydraulic Retention Time on the Performance of an Ecological Wastewater Treatment System: An Anaerobic Filter with a Constructed Wetland. Water. vol. 7, 1149–1163.
- 12. Olguín, E.J., Sánchez-Galván, G., Melo, F.J., Hernández, V.J., González-Portela, R.E., 2017. Long-term assessment at field scale of Floating Treatment Wetlands for improvement of water quality and provision of ecosystem services in a eutrophic urban pond. Science of The Total Environ. vol. 584–585, 561–571.
- Pérez, M.M., Hernández, J.M., Bossens, J., Jiménez, T., Rosa, E., Tack, F., 2014. Vertical flow constructed wetlands: Kinetics of nutrient and organic matter removal. Water Science and Technolohy. vol. 70, 76–81.
- Ramprasad, C., Smith, C.S., Memon, F.A., Philip, L., 2017. Removal of chemical and microbial contaminants from greywater using a novel constructed wetland: GROW. Ecological Engineering. vol. 106, 55–65.
- Sirianuntapiboon, S., Kongchum, M., Jitmaikasem, W., 2006. Effects of hydraulic retention time and media of constructed wetland for treatment of domestic wastewater. Journal of Agricultural Research. vol. 1, 27–37.

- 16. Smith, F.W., 2002. The phosphate uptake mechanism. Plant and Soil. vol. 245, 105–114.
- 17. Timotewos, M.T., Kassa, K., Reddythota, D., 2017. Selection of mesocosm to remove nutrients with constructed wetlands. Journal of Ecological Engineering. vol. 18, 42–51.
- 18. Vymazal, J., 2014. Constructed wetlands for treatment of industrial wastewaters: A review. Ecological Engineering. vol. 73, 724–751.
- 19. Wu, H., Zhang, J., Ngo, H.H., Guo, W., Hu, Z., Liang, S., Fan, J., Liu, H., 2015. A review on the sustainability of constructed wetlands for wastewater treatment: Design and operation. Bioresource Technology. vol. 175, 594–601.
- 20. Yeh, N., Yeh, P., Chang, Y.H., 2015. Artificial floating islands for environmental improvement. Renewable and Sustainable Energy Reviews. vol. 47, 616–622.
- 21. Zhang, D.Q., Jinadasa, K.B.S.N., Gersberg, R.M., Liu, Y., Ng, W.J., Tan, S.K., 2014. Application of constructed wetlands for wastewater treatment in developing countries – A review of recent developments (2000–2013). Journal of Environmental Management. vol. 141, 116–131.
- Zhu, W.L., Cui, L.H., Ouyang, Y., Long, C.F., Tang, X.D., 2011. Kinetic Adsorption of Ammonium Nitrogen by Substrate Materials for Constructed Wetlands. Pedosphere. vol.21, 454–463.



2015 2014 2015 2016 2017 2016

2013 2014 2019 2016 2017 2018